

### **CD COMMERCIAL DOOR**

The Heavy-Duty Door





# CD DOOR, ROBUST DESIGN TO MEET THE MOST DEMANDING SITUATIONS

The CD commercial door, a market leader in its field, has been successfully designed to meet the requirements specified in the ground floor treatment of commercial building contracts.

Its robust construction, elegant clean lines, choice of hardware, and sliding door option, make it supremely suited to high-traffic situations, whilst meeting the requirements for superior weather performance, safety, security, and disabled access.

The CD system has been specified and proven for commercial and public buildings such as offices, retail, schools, higher education, healthcare, hotels and transport premises. Compatibility with the complete TECHNAL product range simplifies specification for all project types.



## CD, HIGH TRAFFIC DOOR



## KEY FEATURES AND INNOVATIONS

#### **FEATURES**

- A variety of door-stiles, top and bottom rails and midrails are offered to meet individual design requirements. Also available is a range of door thresholds including a rebated threshold for open out doors and a rebated ramp threshold for open in doors.
- Double polypropylene pile on all four sides of the door for improved weather performance.
- A unique threshold drains rain water to the exterior of the building.
- Flush threshold is ideal for disabled access, sheltered housing etc.
- A range of design handles, single and three
- point locking mechanisms, closers and
- emergency exit devices are available.
- It is recommended that door stops are provided to minimise strain on components.

#### **SECURITY**

Integral extruded rebate to prevent removal of the glass from the outside. Three point locking system. Armour strikes can be incorporated in to the slave leaf and double doors or into the frame on single doors.

#### **SAFETY**

Two Anti finger trap options:

 Comprising a bulb ended stile and double weatherpile interlock, permitting a maximum gap of 5mm.

Modified PVC extruded finger guard with double weatherpile to maintain all round weather performance.

#### **COMPATIBILITY**

Fully compatible with Technal's range of curtain walling and ground floor treatment systems with the option of an automatic operation using the anti finger trap stile.

#### CONSTRUCTION

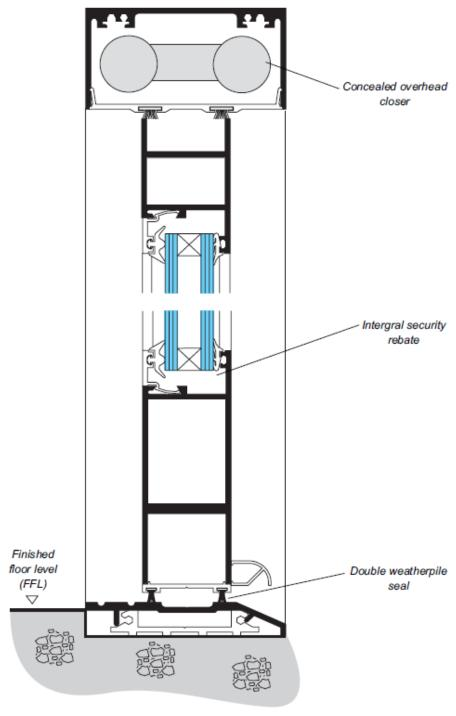
Two methods of construction:

- Assembled using corner cleats and tie rods.
- Welded construction using special aluminium cleats.

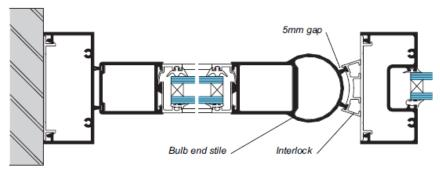
#### **GLAZING SPECIFICATION**

Glazed to BS6262, the CD door can accommodate glazing panels between 6 and 24 mm.

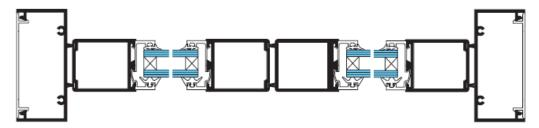
## **SECTIONS**



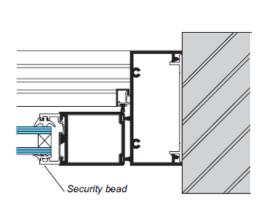
pivot doors. (Scale 1:2)



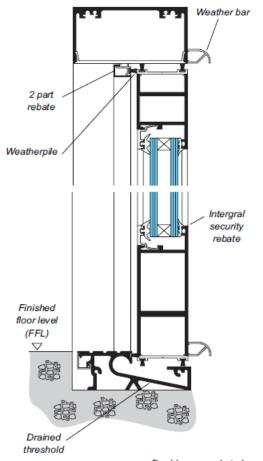
Pivot door featuring anti-finger-trap stile. (Scale 1:3)



Horizontal cross section through double pivot doors. (Scale 1:3)



Horizontal cross section through rebated door jamb. (Scale 1:3)



Double ramp rebated threshold is also available. VED 044.

Vertical cross section through rebated hinge door. (Scale 1:3)

### **SLIDING COMMERCIAL DOOR**

Complimenting the CD door is the sliding commercial door. Designed to meet the requirements of specifiers it is ideal for car showrooms, airports and shopping complexes.

#### **FEATURES**

- The sliding door can operate in a bi-parting mode on a common track or in a passing mode using multiple tracks permitting numerous design configurations.
- Double polypropylene pile around all four sides.
   Can be provided with a flush fitting drained threshold.
- Glide block keeps the central panels in the head ensuring silent and smooth operation.
- Sliding doors are set on steel wheels, running on individual brass tracks.

#### **SECURITY**

The all weathered interlock between the sliding door and the surround reduces the possibility of forced entry. Three point locking system comprising a hook lock and shoot bolts. Intergral glazing rebate prevents removal of the glass from the outside.

#### **SAFETY**

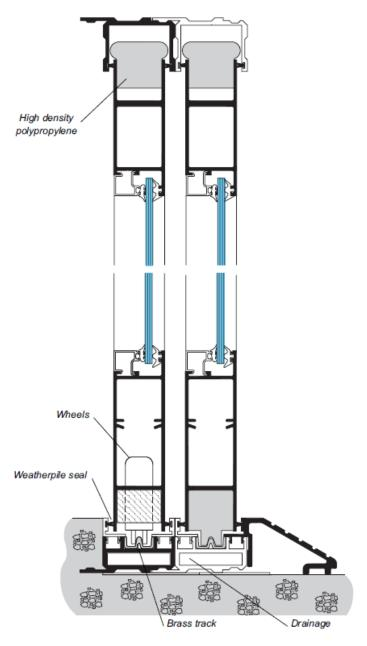
For panic opening in automatic doors, a special stile has been designed to allow the doors to hinge outwards for emergency exit.

#### CONSTRUCTION

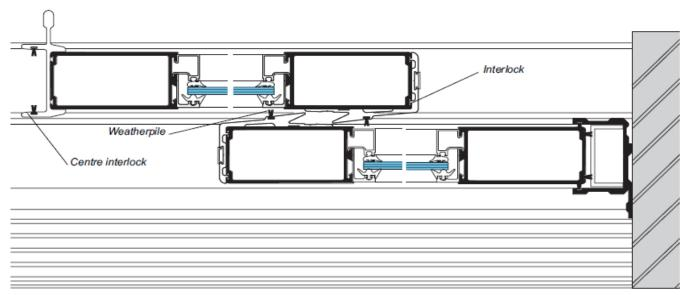
The door leaves are constructed using the same method as the commercial door and are then inserted into the sliding door system framework.

#### **GLAZING**

Glazed to BS6262, the sliding commercial door can accommodate glazing or panels between 6 and 24 mm.



(Scale 1:3)



(Scale 1:3)

## **PERFORMANCE**

WEATHER PERFORMANCE Tested in accordance with BS6375 Part 1 1989				
Applications	*Air Permeability	Water Tightness	Wind Resistance	
Pivoted Doors (Double Action)	Pass grade C	Pass 150 Pa	Pass 1600 Pa	
Rebated Doors	Pass grade C	Pass 750 Pa	Pass 1200 Pa	
Sliding Door (3 pane, 2 sliding, manual operation)	Pass grade B	Pass 300 Pa	Pass 1200 Pa	

Test results available upon request

TYPICAL SIZES				
Applications	Length	Height	Weight	
Pivot	1100	2300	-	
Hinge	1100	2700	-	
Sliding	3000	3000	180kg	

#### Notes

- Where greater widths are required to suit disabled access or emergency exits please contact our Technical Department.
   Including midrail.
   Using three hinges.



The CD commercial and sliding door offer the specifier a high performance door system capable of meeting the requirements of commercial building contracts. Weather performance, safety and security are the benefits of the special design features incorporated in this system.

## MATERIALS AND COMPONENTS

As with all Technal façade systems, only the highest quality materials and components are used for low maintenance and performance over time:

Aluminium profiles are extruded from alloys 6005 T6, 6063 T6 or 6060 T5 to BS EN 12020, BS EN 573-3, BS EN 515 and BS EN 775-1 to 9. Accessories are cast from Zamak 5 or A-S9G03 to BS EN 12844. Screws are austenitic stainless steel.

## FINISHES AND COLOURS

A wide range of finishes is available to meet individual project requirements, complement existing buildings and offer additional design freedom for architects and specifiers:

Stoved polyester powder coated finishes in a wide palette of colours and in accordance with BS 6496. Natural self-colour or Anolok anodised in accordance with BS EN 12373-1:2001 and BS 3987. Single and dual colours.

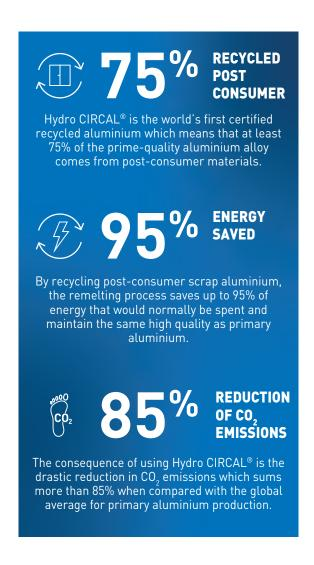
## **CD COMMERCIAL DOOR**

#### / COMMITMENT TO SUSTAINABILITY

TECHNAL demonstrates its strong commitment to the environment in all areas: by using recycled and low-carbon materials, with a product design that is adapted to a circular economy, and produced within a responsible supply chain. In addition, these statements are certified by external organisations to ensure maximum transparency.

#### HYDRO CIRCAL®

We are demonstrating our focus on sustainability by using Hydro CIRCAL® for our system solutions, one of the most sustainable aluminium alloys in our sector. Hydro CIRCAL® is a range of prime quality aluminium made with a minimum of 75% recycled end-of-life aluminium (post-consumer scrap). The production process is verified by an independent third party (DNV-GL), and confirmed by an EPD (Environmental Product Declaration). Hydro CIRCAL® also has one of the smallest  ${\rm CO_2}$  footprint worldwide: 1.9 kg  ${\rm CO_2}$  per kilo of aluminium - 4.5 times less than the world global primary average.





Head Office Severn Drive, Tewkesbury Gloucestershire GL20 8SF

Tel +44 1684 853500

Northern Office Cedar Court Office Park, Denby Dale Road, Wakefield WF4 3FU

info.uk@technal.com

London Office The Building Centre 26 Store Street, London WC1E 7BT

www.technal.co.uk





