

Varitrans

DORMA Hüppe. Sliding glass partitions for more transparency.

0



Millio

moveable partition specialists

presents DORMA products

• Openness with a natural elegance.

DORMA Hüppe Varitrans provides the perfect perspective for a generous spatial ambience imbued with modern styling elegance. Solutions implemented with this system create an atmosphere in which people feel comfortable and where communication is positively promoted.

The sliding translucent and transparent glass elements are individually operable and create an overall impression of inviting openness and transparency. Almost any configuration can be accommodated thanks to the exceptional flexibility inherent in the Varitrans system. Attractive glass designs can be incorporated to provide a tailored atmosphere for rooms in which the view is enhanced in every respect.

This type of interior design component is ideal for augmenting interior mobility and flexibility whether for work or leisure purposes. It is the perfect solution for banks and shopping malls, show rooms and galleries, and even churches and museums. In hotels, restaurants and canteens, the effect of the all-glass partition is as fascinating as it is in foyers, entrance halls and meeting and conference rooms. Once you look into the possibilities, you quickly become aware that the range of applications is almost limitless.

Whilst remaining stylishly inconspicuous, DORMA Hüppe Varitrans glass panels provide an unimpeded view of the entire space. They provide an ideal functional entrance and closure in buildings, engendering a natural atmosphere uniquely enhanced by elegance and spaciousness.









Transparency clearly sets the tone.

Sophisticated interior design exudes quality and prestige in many different environments. With DORMA Hüppe Varitrans, creative ideas can be effortlessly transformed into reality. And there are many useful model variants available to facilitate flexibility. Aside from full-wall panels, the range also includes corner and angled elements. Single and double passdoors can likewise be incorporated in any system. The layout can take the form of straight lines, angled configurations, circular segments and even polygons. The individual panels of the DORMA Hüppe Varitrans Automatic (EM) are easy to program, control and operate. In this "electronic" version, the system can even be integrated within sophisticated building management systems. Its floor-mounted guide rail has been kept deliberately shallow and compact while still ensuring high opening and closing speeds and easy user convenience. The force limitation control ensures that the system comes to a halt as soon as an obstruction is detected for maximum safety. Plus: in the event of a power failure, the system can be manually operated without problem. Different programming modes allow infinitely variable partial and personnel openings as well as the "louvered" throughpassage position. The compactness of the drive unit

offers particular benefits. The entire system is of the highest quality and comes with a thoroughly proven service record for robustness in daily use.

The continuous, unimpeded view of the entire enclosed space provides for a fluid transition between exterior and interior. Flooded with light, rooms separated by a Varitrans partition have an open, enticing

appearance – barriers are broken down and visitors feel immediately welcome and encouraged to follow their curiosity. DORMA Hüppe Varitrans glass panel systems are effective in every sense of the word.



The lightness of appearance of the partition is the result of a harmonious interplay of function on the one hand and aesthetic awareness on the other.




Design solutions for increased flexibility.

Like almost no other material, glass enables aesthetic demands to be optimised. Designs in glass are particularly expressive in terms of their creative appearance, ideally combining inherent beauty with practical benefit. The associated solutions are effective, very flexible and impart unique optical elegance. The high-quality safety glass of the DORMA Hüppe Varitrans elements can be screen-printed, provided with a sand-etched décor, or otherwise enhanced by artistic adornment. Companies can also have their logos placed within the

glass partitions in order to underline their corporate identity and communicate their image. With this in-built customisation ability, the range of practical solutions available is virtually inexhaustible. Sand-etched motifs, for example, have the characteristic of creating an ever changing yet always attractive atmosphere with different light conditions. Textured and frosted glass offers superb concealment while at the same time maintaining an attractive translucence. DORMA Hüppe Varitrans comes in a comprehensive portfolio to suit

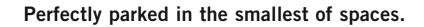
any contemporary interior design. The "Metalline" series with its flush-mounted single-point fixings of stainless steel and the "Compactline" with its gently curving profiles offer impressive, proven technology down to the last detail – plus all the prestige of sophisticated design.



The bespoke curved profile of the "Compactline" series enhances the feeling of system compactness, as shown in the photo on the left. These continuous profiles are not only robust but also satisfy the very highest aesthetic demands. The design has been singled out for the iF award of "Industrie Forum Design Hannover". All the functional elements are concealed within the profiles and there is no limit to the range of applications and variation possibilities embodied in this system. With its proven technology, it ensures maximum reliability combined with outstanding ease of use.

As can be seen in the photo on the right, the characteristic elements of the "Metalline" series are its single-point fixings. The elegant all-glass appearance achieved through the elimination of frame profiles imparts a sparse elegance that is very much in vogue. The glass mounting and locking functions are performed by a single device. The rear of the fitting takes the form of a smooth surface and the system features unlocking protection to prevent unauthorised opening.







The individual elements of the DORMA Hüppe Varitrans system only require a small amount of space when stacked out of the way. They can therefore be parked in any small pocket or corner for maximum visual tidiness. The individual panels move so easily that transfer to the stacking section and the parking operation itself could

not be easier. The requirements of the manual and automatic modes are, however, different. Consequently, it is advisable during the planning phase to consult DORMA Hüppe as to which stacking track configuration is the best suited to your application. Irrespective of whether the system is automatically or manually operated,


however, maximum functional reliability and convenience are always ensured. Depending on the requirements of the application, the parking of the panels can be implemented in various ways. The following figures show just some of the possibilities available.




A: Parallel stacking in a niche or pocket




B: Slightly angled stacking



C: 90° stacking in an open panel pocket



E: Stacking in a U-pocket



D: Stacking at a slight angle in the through-passage area



F: Left and right "goalpost" stacking





Intelligence plus technology for supreme reliability.

Benefits

Dimensions

Operating system

Construction


Equipment



The track system for the automatic EM operator ensures fast traversing and particularly lownoise operation of the elements. Aside from curved configurations, it can also be used for a combination of several systems.



The type K is a new standard track system offering particularly compact dimensions. The mechanically coded branching junctions with curves and track switches ensure easy operation of the panels. Curved configurations are also possible with this track type.



For right-angled branched configurations, we recommend our model R track system and crossroller carriers. The system can be adapted to a wide range of layout shapes and offers high load-bearing capacities. Guide rollers in the branching junctions and intersections ensure that panels remain level as they cross or change direction.

DORMA Hüppe Varitrans operable functional reliability in its daily glass panel partitions are made service. However, the specialists to measure, manufactured to the from DORMA Hüppe are also available during the planning highest precision and fully tested by an external inspectorate stage and will design the entire (the German TÜV) for safety. system as well as ensure its per-Each individual panel is manufect installation and commissionfactured to exacting demands ing. We offer a fully functioning and thoroughly checked by the single-source service backed up in-house specialists of DORMA by extensive research and devel-Hüppe. Only this level of care opment work. The interaction of can guarantee that the system, the individual product groups once installed, satisfies all the and divisions, and the pooling of customer's requirements in terms our extensive Group know-how. of quality of workmanship and ensure that we can always deliver

intelligently conceived systems that combine impressive functionality with advanced design. We are thus able to offer the perfect prerequisites for satisfying individual customer demands. The wide range of options available with DORMA Hüppe Varitrans means that the system can be relied on every time to provide the optimum solution for variable room design with aesthetic elegance combined with technological sophistication of an exemplary standard.

Components

Application

Manual (M)

Glass type

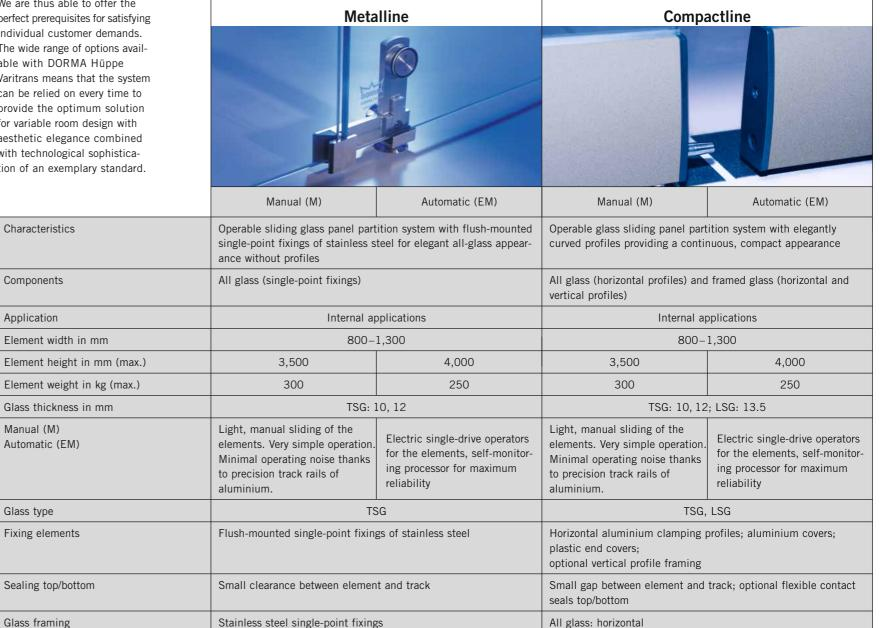
Element types

bespoke handle

Element locking

Door closers

Passdoor elements with



Full wall element, angled element, corner element, wall abutment

Each element locked with a floor bolt; unlocking protection to

prevent unauthorised opening; guide, glass mountings and locking

Fixed single-action passdoor as wall abutment element

Floor spring for fixed single-action passdoor element

device as single functional unit

element

Profile framed glass: horizontal and vertical

passdoor elements, single or double leaf

for stationary passdoor element

lever attack ("jemmying")

Full wall element, passdoor element (stationary or sliding),

Fixed double-action passdoor as wall abutment element; sliding

Overhead door closer for sliding passdoor element, floor spring

Locking device provided per element with floor bolt; locking of

the elements to one another by interlocking profiles to prevent

angled element, corner element, wall abutment element



Editor of brochure:



moveable partition specialists

Style Scotland

Townhouse Business Centre 10 Bank Street, Tillicoultry FK13 6DP Phone 01259 750600 Fax 01259 750601 E-Mail scotland@style-partitions.co.uk

Style North

PO Box 331, Bolton Lancashire, BL4 0ZW Phone 01204 845590 Fax 02104 849065 E-Mail north@style-partitions.co.uk

Style Midlands

Unit 3 Phoenix Park, Telford Way, Stephenson Industrial Estate, Coalville, Leicestershire LE67 3HB Phone 01530 831144 Fax 01530 831184 E-Mail midlands@style-partitions.co.uk

Style South

Consort House, Princes Road Ferndown, Dorset, BH22 9JG Phone 01202 874044 Fax 01202 874844 E-Mail south@style-partitions.co.uk

Style South East

Unit 5, 284 High Road North Weald Bassett Essex, CM16 6EQ Phone 01992 524385 Fax 01992 524412 E-Mail southeast@style-partitions.co.uk



www.style-partitions.co.uk