PRODUCT DATA SHEET

Delta Bespoke 800 Series - Dual V4 (800.1250)



Description

The Delta Bespoke 800 Series of Package Pumping Station are available in depths from 1250mm to 2000mm and with varying pumping capabilities from the Delta Single V3 Foul to powerful Delta Dual V6 pump.

The robust and reliable Delta Bespoke 800 Series - Dual V4 (800.1250) Packaged Pumping Station has been specifically designed to collect ground and surface water from basements, below ground structures.

Delta Bespoke 800 Series - Dual V4 (800.1250) offers a higher discharge head to the Delta Dual V3 range. Typical applications include (but are not limited to) Type C, Cavity Drained Waterproofing solutions and/or surface water from roofs, buried roofs, terraces and patios (subject to selection criteria).

Delta Bespoke 800 Series – Dual V4 (800.1250) system includes: a polyethylene chamber, 1½" PVC internal pipework, two Delta V4 sump pumps, 110mm inlet, 50mm cable duct, 110mm vent and 2" discharge. This product is specifically designed for below ground applications where hydrostatic water pressure may be present.

We recommend surrounding the Delta Bespoke 800 Series – Dual V4 with concrete to prevent movement. An access cover is not supplied, as these are generally site specific and installed in the final finish. If required, the chamber will accept a standard 450mm x 600mm cover and frame. Inlets can easily be drilled and sealed on site, making this product straightforward to install.

The Delta Bespoke 800 Series – Dual V4 (800.1250) is not suitable for collecting foul water.

Features

- $\boldsymbol{\cdot}$ Suitable for ground, surface, storm, and grey water applications
- Large chamber, manufactured from superior polyethylene enabling the – Delta Dual V4 (800.1250) to withstand hydrostatic forces encountered in applications with high water tables
- Flow rate up to 3.3 l/s
- · Quick and simple installation
- Supplied with two powerful Delta Dual V4 Pumps
- Suitable for residential, commercial, health care/learning institution and heritage projects

Product details

DMS V4.800.1250



Specification

- NBS Specification R18 (Clause 310) Pumping Stations and Pressure Pipelines
- BS 8102:2022 Type C Drained Protection

Associated products

- · Battery backup systems
- · High-level alarms
- · Remote monitoring
- External pipework
- Pumps
- · Access covers
- · Additional inlets



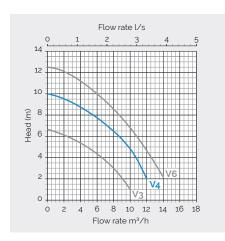
PRODUCT DATA SHEET

Delta Bespoke 800 Series - Dual V4 (800.1250)

Technical data

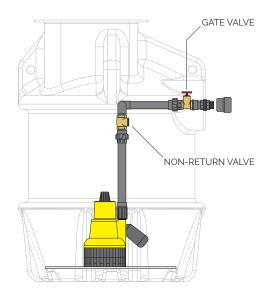
PUMP SPECIFICATIONS

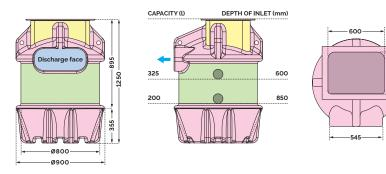
Pump type	V4 Submersible Pump
Pump type	Vortex
Control	Automatic
Power supply	230 VAC
Rated current	4.0 A
Motor rating (P2)	360 W
Revs per min.	2800 rpm
Discharge size	11/4"
Free passage	10 mm
Max. vertical	10 m
Max. flow rate	3.3 l/s
Max liquid temp.	<40 °C
Cable length	5 m
Weight	6.0 kg



CHAMBER SPECIFICATIONS

Chamber	800.1250
Material	Tank-grade polyethylene
Dimensions	900 mmØ x 1250 mmH
Clear opening	600 mm x 450 mm
Inlet	110 mm
Internal pipework	11/4" PVC Class E
Discharge	2" PVC Class E
Cable duct	50 mm
Vent duct	110 mm





POSITIONING CONNECTIONS

Discharge only Inlet location allowed Cal	ducts and vents only No drilling allowed
---	--

Other information

All data and information contained in these Product/Technical Data Sheets is up-to-date and correct as at the date of issue. The information given is suggested as guidance and should only be used for evaluating your specific application. Delta Membrane Systems Limited cannot control or anticipate the conditions under which this product may be used, each user should review the information in specific context of the planned use. The information contained in these Product/Technical Data Sheets should not be considered a warranty, expressed, or implied, including but not limited to a warranty of merchantability or fitness for a particular purpose. In no event shall Delta Membrane Systems Limited be liable for any incidental or consequential damages resulting from the use, misuse, or inability to use the product. This exclusion applies regardless of whether such damages are sought based on breach of warranty, breach of contract, negligence, strict liability in tort, or any other legal theory. When in doubt, contact Delta's Technical Team on 01992 523 523.

