

## by **timloc**

# Ambi-Verge Universal Dry Fix Verge System for Profiled Roof Tiles

A robust, attractive and weather resistant verge system alternative to wet mortar bedding.

#### Use

- Large format and interlocking concrete profiled tile:
- Most pitched roof types from 15-55°
- · Verges with or without bargeboards
- New build and refurbishment projects

#### **Features and Benefits**

- Universal installation LH & RH sides are interchangeable.
- · Long lasting, reliable and virtually maintenance free.
- Protects against wind uplift, water ingress & general deterioration.
- Easy, fast, clean and generally safer mortar free installation.
- · Allows virtually all weather installation.
- Strong but supple for easy flexing and sliding along the tiles.
- · Secure fit around the tile reassurance.
- Maintains consistently smart appearance.
- Not impacted by building settlement.
- Meets mechanical fix legislation requirements.
- The system also offers a unique steel fixing bracket option that presents flexible fixing points for use with alternative size counter battens or straight onto tile batten ends. The bracket avoids the reliance of end grain fixing, which can cause splitting and consequential damp penetration issues.

### Quality

- Helping to meet BS 5534 Code of practice for slating and tiling
- Complies with all other relevant regulations and standards
- Manufactured to BS EN ISO 9001 and BS EN ISO 14001
- Independently tested and complies with BS8612

#### Material and Colour Choice

- UV protected and colour fast polypropylene
- Galvanised steel batten end bracket (optional)
- Available in grey, terracotta, brown and black

#### **Installation Advice**

 Please refer to our website www.timloc.co.uk for full recommended installation guidance.

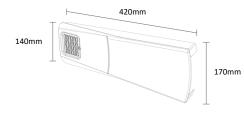
#### **Products in the System**

- Universal verge unit
- Eaves starter
- Half round ridge (apex) end cap
- Angled ridge (apex) end cap
- End grain batten bracket (optional)

#### How to Order

- Select the relevant verge system colour for the project.
- 1 verge piece is required for each roof tile in the sloping run.
- Select the ridge shape for the apex of the system angled or round.
- Eaves starter must be installed at the beginning of each sloping run.
- 1 optional end grain batten bracket is required for each verge piece installed in the sloping run.

#### **Product Dimensions**



Ambi-Verge universal dry fix verge



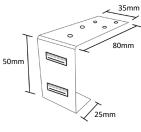
Universal dry fix angled ridge end cap



Ambi-Verge eaves starter



Universal dry fix half round ridge end cap




End grain batten bracket



## by **timloc**

## Ambi-Verge Universal Dry Fix Verge System for Profiled Roof Tiles

A robust, attractive and weather resistant verge system alternative to wet mortar bedding.



Universal dry fix angled ridge end cap



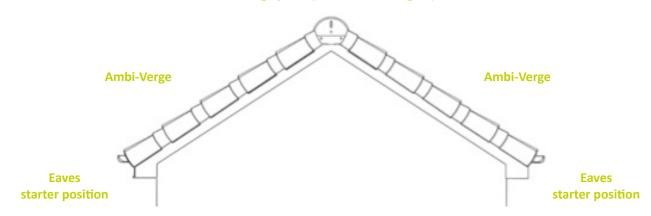
Universal dry fix half round ridge end cap



**Ambi-Verge eaves starter** 

#### **Product Detail**

#### Ridge piece (half round or angled)



#### **Product codes**

Description	Pack Qty	Grey Product Codes	Brown Product Codes	Black Product Codes	Terracotta Product Codes
Ambi-Verge universal dry fix verge	20	99141	99142	99143	99144
Universal dry fix angled ridge end cap	1	99109	99108	99107	99110
Universal dry fix half round ridge end cap	1	99113	99112	99136	99114
Ambi-Verge eaves starter	1	99153	99155	99154	99156
Dry verge profiled tile end grain batten bracket (optional)	20	99124	99124	99124	99124