



Your Style, Your Choice

AKW offer an extensive range of high-quality wall panel options across three ranges of high-pressure laminate and PVC wall panels.

Focusing on the most popular designs in the AKW ranges, there is a plain white option for users requiring colour contrast against accessories, or the more contemporary matt greys, black and white marble finishes for a high-value appearance.

Wall panels have specific benefits for different installations and budgets. However, the advantages of wall panels over tiles are significant for all ranges, as detailed on the following pages.

Benefits of Wall Panels over Tiles

Wall panels have many benefits over tiles, from the considerable time saving to the ease of maintenance. The key benefit of our wall panel collection is peace of mind, with up to 35-year warranties available.

AKW offer three ranges encompassing classic and contemporary finishes. When a bathroom is getting renovated or adapted, wall panels can be a stylish, functional addition to your room.

Easy to install, easy to clean and stunning to look at, wall panels can be every professional or resident's best friend.

Specifiers, Housing Associations and Care Homes



Quick installation time means less time for the user without bathrooms



High-value appearance in the bathroom area for less cost than tiling



Cheaper option, especially when carrying out multiple refits



Low maintenance and easy to clean, no grout lines where bacteria could build up



Less skill requirement from installers, which is cheaper than specialist staff and makes use of the resource working on the rest of the refit

Contractors/Installers



Considerable time saving compared to tiling



Minimal tool requirement



Does not require a specialist tiler, easy to install



Material cost saving on overall job against tiling



Easy to create high-value appearance in the bathroom area

Occupational Therapists



Non-clinical appearance



Easy clean



No grout lines where bacteria could build up

Origins Wall Panels

These high-pressure laminated wall panels are offered as an alternative if a tongue and groove system is required to provide a seamless finish on a new wall.

The printed paper design is impregnated with phenolic and melamine resins on one side only.













Black Bonito







Blue Eiger



Grey Bonito Irish Cream Matt





Moonlight Shimmer Oyster Marble















White Bonito

Features & Benefits

- + Available in 15 contemporary decors inspired by latest interior design trends
- + The printed paper design is impregnated with phenolic and melamine resins, dried and compressed to form a hard-wearing, high pressure laminate (HPL) coating on a WBP plywood substrate core for square edge board and exterior grade medium density fibreboard (MDF) for tongue and groove boards
- + Quick and easy to fit with no specialist skills or equipment needed to install

- + Hard-wearing structural grade material
- + Wide variety of extrusions available, offering a solution to any installation challenge
- + Made of structural materials so fixtures such as shower seats and grab rails can be fitted securely, without impacting weight loading
- + Maintenance free, no need for additional grouting
- + Tongue and groove click system (2400 x 600mm & 2400 x 900mm) provides a subtle, seamless finish and is an alternative to installing two panels with a straight joint profile

Technical Specification

Construction Material	High-pressure laminate (HPL) faces on WPS plywood substrate core (Square edge) & exterior grade medium density fibreboard (MDF) (Tongue & Groove)
Product Dimensions	3 panel sizes: 600mm x 2400mm x 11mm (Tongue & Groove) 900mm 2400mm x 11mm (Tongue & Groove) 1200mm x 2400mm x 11mm (Square edged)
Thickness	11mm
Wall Panel is Trimmable	Yes







Marlbrook Wall Panels

AKW Marlbrook Wall Panels are the perfect alternative to tiles, with a water and scratchresistant finish on both sides of the panel, and multiple colour options to choose from.

Marlbrook is the ultimate adaptation wall panel, designed to be durable, low maintenance, and long-lasting. These square edged, high-pressure laminated, structural wall panels are ideal for covering uneven walls and can be used to create boxing around pipework in the bathroom.

Features & Benefits


- + Panels are finished on both sides to allow either side to be used as the face; this is more forgiving if scuffs occur on site
- + Quick and easy to install with the items in your toolbox; no specialist skills or equipment needed to install
- + Available to be purchased separately in 300mm, 600mm, 900mm and 1200mm panels which are easy to transport and manoeuvre, with each panel packaged separately
- + Also available to be purchased in a kit of a 300mm and 900mm panel, with each panel packaged separately
- + Low maintenance solution, with no need for additional grouting

- + Panels offer a large surface area and can be fitted directly over tiles, making installation less labour intensive; e.g. a 1800 x 900mm shower area would require just 3 panels and relevant profiles
- + WPS plywood substrate core is bonded with a High Pressure Laminate (HPL) to give a completely waterproof surface
- + Constructed from structural-grade materials which allow fixtures such as shower seats and grab rails to be fitted securely, without impacting on weight loading
- + Multiple profiles are available for every installation challenge



Technical Specification

Construction Material	High-pressure laminate (HPL) faces on WPS plywood substrate core
Product Dimensions	308mm x 2440mm
	608mm x 2440mm
	908mm x 2440mm
	1220mm x 2440mm
Thickness	12mm
Wall Panel is Trimmable	Yes
Available Colours/Finishes	White Gloss, Quartz, White Marble, Savannah, Matt Grey, Black Marble





To order call **01905 823 299** or visit **www.akw-ltd.co.uk**

Marlbrook Profiles

Marlbrook Profile Finishes

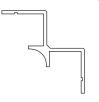






See page page 22 for profile product codes

Marlbrook Wall Panel Profiles



Internal corner

Length: 2440mm

Product codes: Aluminium: 27682 PVC: 27692



2 piece internal corner

Internal piece PVC External piece Aluminium

Length: 2440mm

Product code: 27688



External corner

Length: 2440mm

Product code: Aluminium: 27680 PVC: 27961



Edging strip (end cap)

Length: 2440mm

Product code: Aluminium: 27683 PVC: 27694



Radiused

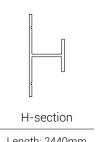
Product code: PVC: 27693



edging strip

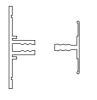
Length: 2440mm

Aluminium: 27681



Length: 2440mm

Product code: 27686



2 piece H-section

Internal piece PVC External piece Aluminium

Length: 2440mm

Product code: 27687



Wall Panel to Tile Profile -Aluminium

Length: 3000mm

Product code: 27684



Wall Panel to Vinyl Floor Profile - PVC

Length: 3000mm

Product code: 27690



Wall Panel to Tray Profile -PVC

Length: 3000mm

Product code: 27689





Alveo PVC Wall Panels

AKW Alveo PVC Wall Panels provide a highly durable, practical bathroom solution that is easier to install and maintain than tiling and is available in a range of contemporary finishes.

The robust PVC panels are designed to be low maintenance, with fewer joins and dirt traps, and no need for grout.

They are incredibly quick and easy to install, with panels covering large sections of the wall and offering the flexibility to fit directly over almost any existing surface, enabling you to transform bathrooms and wet rooms faster than ever.

These lightweight wall panels are suitable for use in adaptations when wall panels are installed onto a structural wall, with the Alveo fixing kit used for fixing accessories to prevent indentations in the panels.



Features & Benefits

- + Panels available in 600mm and 1000mm widths
- + 600mm panels supplied in packs of two, 1000mm panels supplied individually
- + Available in four contemporary colours with matt and gloss finishes
- + Constructed from durable materials that once installed and sealed are designed to withstand everyday use in a variety of bathrooms
- + Internal panel structure features hollow vertical channels, making them incredibly lightweight and easy to handle
- + Quick and easy to fit with the items in your toolbox; no specialist skills or equipment are needed to install
- + Panels and profiles can be easily trimmed down on site
- + Designed to fit over almost any existing surface – including tiles – helping to save time and money during installation


16 AKW


- + Interlocking tongue and groove edge provides a seamless finish when joining two panels along a flat wall
- + Variety of 2500mm (L) aluminium profiles available with a satin anodised finish (End Cap, H-Section, Internal Corner, External Corner, Bottom/Top)
- + For vinyl floor wet room installations, 3000mm (L) Safety Flooring-to-Wall Panel Profiles are also available; these are supplied in a matt white finish
- + Low maintenance solution that is simple to clean using warm soapy water, with fewer joins and dirt traps, and no need for grout
- + Panels are incredibly hygienic, with no absorbent materials to help prevent mould growth
- + Accessory Fixing Kit enables showers, shower seats, grab rails, and other weightbearing accessories to be fitted safely and securely to the wall without damaging the panel finish



Technical Specification

Construction Material	PVC
Product Dimensions	600mm (W) x 2500mm (L) x 10mm (D) 1000mm (W) x 2500mm (L) x 10mm (D)
Thickness	10mm
Wall Panel is Trimmable	Yes
Available Colours/Finishes	White Gloss, White Marble Matt, Concrete Matt, Dark Graphite Matt













Alveo Profiles

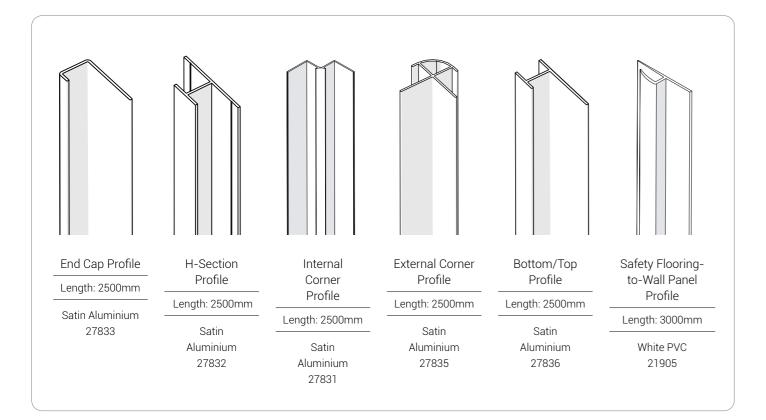
ALVÉO

Alveo Profile Finishes



See page page 22 for profile product codes

Alveo Wall Panel Profiles

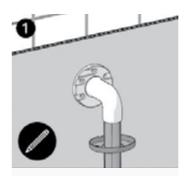


Fixing Kits

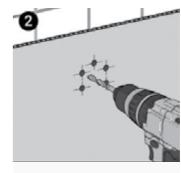
- + Includes: 14mm Drill Bit, 40 Solid Spacers
- + Designed to prevent damage to PVC panels when installing weight-bearing accessories such as showers, grab rails, or shower seats
- + Once the required holes are drilled, insert a solid spacer into the internal hollow channel between the front and back of the panel, this will provide additional support for the screw and prevent the exterior finish from incurring damage during installation of the accessory
- + Supplied with Alveo PVC Wall Panel Kits as standard, also available separately



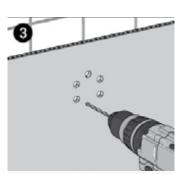




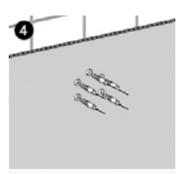
Put the grab rail into position and mark position of holes.



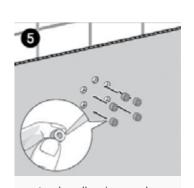
Use 14mm drill bit and drill holes only into PVC wall board.



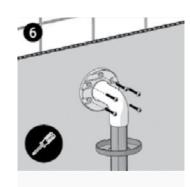
Drill holes into the wall in the same position, using a smaller/suitable drill bit depending on wall type (if necessary).



Insert wall plug (if necessary) to the wall through the PVC wall board holes.



Apply adhesive on the back of the bushes, insert them into PVC wall board and make flush. Leave the adhesive to set.



Line up holes with grab rail and PVC wall board and screw in place.

Product Codes

Origins Wall Panels

Alpino 600mm T&G 11mm Panel	27724ALP
Alpino 900mm T&G 11mm Panel	27723ALP
Alpino 1200mm Square Edged 11mm Panel	27722ALP
Arctic Shimmer 600mm T&G 11mm Panel	27724ATS
Arctic Shimmer 900mm T&G 11mm Panel	27723ATS
Arctic Shimmer 1200mm Square Edged 11mm Panel	27722ATS
Beige Eiger 600mm T&G 11mm Panel	27724BGE
Beige Eiger 900mm T&G 11mm Panel	27724BGE
Beige Eiger 1200mm Square Edged 11mm Panel	27722BGE
Black Bonito 600mm T&G 11mm Panel	27724BKB
Black Bonito 900mm T&G 11mm Panel	27723BKB
Black Bonito 1200mm Square Edged 11mm Panel	27722BKB
Blue Eiger 600mm T&G 11mm Panel	27724BLE
Blue Eiger 900mm T&G 11mm Panel	27723BLE
Blue Eiger 1200mm Square Edge 11mm Panel	27722BLE
Cloudy Marble 600mm T&G 11mm Panel	27724CLM
Cloudy Marble 900mm T&G 11mm Panel	27723CLM
Cloudy Marble 1200mm Square Edged 11mm Panel	27722CLM
Grey Bonito 600mm T&G 11mm Panel	27724GYB
Grey Bonito 900mm T&G 11mm Panel	27723GYB
Grey Bonito 1200mm Square Edged 11mm Panel	27722GYB
Irish Cream Matt 600mm T&G 11mm Panel	27724ICM
Irish Cream Matt 900mm T&G 11mm Panel	27723ICM
Irish Cream Matt 1200mm Square Edged 11mm Panel	27722ICM
Moonlight Shimmer 600mm T&G 11mm Panel	27724MLS
Moonlight Shimmer 900mm T&G 11mm Panel	27723MLS
Moonlight Shimmer 1200mm Square Edged 11mm Panel	27722MLS
Oyster Marble 600mm T&G 11mm Panel	277230SM
Oyster Marble 900mm T&G 11mm Panel	277240SM
Oyster Marble 1200mm Square Edged 11mm Panel	277220SM
Toffee Marble 600mm T&G 11mm Panel	27724TFM
Toffee Marble 900mm T&G 11mm Panel	27723TFM
Toffee Marble 1200mm Square Edged 11mm Panel	27722TFM

White Bonito 600mm T&G 11mm Panel	27724WBO
White Bonito 900mm T&G 11mm Panel	27723WBO
White Bonito 1200mm Square Edged 11mm Panel	27722WBO
White Frost 600mm T&G 11mm Panel	27724WFS
White Frost 900mm T&G 11mm Panel	27723WFS
White Frost 1200mm Square Edged 11mm Panel	27722WFS
Warm Grey Matt 600mm T&G 11mm Panel	27724WGM
Warm Grey Matt 900mm T&G 11mm Panel	27723WGM
Warm Grey Matt 1200mm Square Edged 11mm Panel	27722WGM
White Gloss 600mm T&G 11mm Panel	27724WHT
White Gloss 900mm T&G 11mm Panel	27723WHT
White Gloss 1200mm Square Edged 11mm Panel	27722WHT

Origins Wall Panels – Profiles	
Polished Chrome Silver End Cap for 11mm Panels	27730
Polished Chrome Silver External Corner for 11mm Panels	27731
Polished Chrome Silver H Section for 11mm Panels	27732
Polished Chrome Silver Internal Corner for 11mm Panels	27733
Satin Anodised Aluminium End Cap for 11mm Panels	27719
Satin Anodised Aluminium External Corner for 11mm Panels	27717
Satin Anodised Aluminium H-Section for 11mm Panels	27718
Satin Anodised Aluminium Internal Corner for 11mm Panels	27716
Stixall Multi-Purpose Adhesive	27729
Transeal Profile for 11mm Panels	27720
White End Cap for 11mm Panels	27728
White External Corner for 11mm Panels	27727
White H-Section for 11mm Panels	27726

Marlbrook Wall Panels

Marlbrook Square Edge Wall Panel - Matt Grey 2440 x 300mm	27389GRC
Marlbrook Square Edge Wall Panel - Matt Grey 2440 x 600mm	27391GRC
Marlbrook Square Edge Wall Panel - Matt Grey 2440 x 900mm	27392GRC
Marlbrook Square Edge Wall Panel - Matt Grey 2440 x 1220mm	27390GRC
Marlbrook Square Edge Wall Panel - White Gloss 2440 x 300mm	27389WHT
Marlbrook Square Edge Wall Panel - White Gloss 2440 x 600mm	27391WHT
Marlbrook Square Edge Wall Panel - White Gloss 2440 x 900mm	27392WHT
Marlbrook Square Edge Wall Panel - White Gloss 2440 x 1220mm	27390WHT
Marlbrook Square Edge Wall Panel - Quartz 2440 x 300mm	27389QRZ
Marlbrook Square Edge Wall Panel - Quartz 2440 x 600mm	27391QRZ
Marlbrook Square Edge Wall Panel - Quartz 2440 x 900mm	27392QRZ
Marlbrook Square Edge Wall Panel - Quartz 2440 x 1220mm	27390QRZ
Marlbrook Square Edge Wall Panel - Black Marble 2440 x 300mm	27389BMR
Marlbrook Square Edge Wall Panel - Black Marble 2440 x 600mm	27391BMR
Marlbrook Square Edge Wall Panel - Black Marble 2440 x 900mm	27392BMR
Marlbrook Square Edge Wall Panel - Black Marble 2440 x 1220mm	27390BMR
Marlbrook Square Edge Wall Panel - White Marble 2440 x 300mm	27389WMR
Marlbrook Square Edge Wall Panel - White Marble 2440 x 600mm	27391WMR
Marlbrook Square Edge Wall Panel - White Marble 2440 x 900mm	27392WMR
Marlbrook Square Edge Wall Panel - White Marble 2440 x 1220mm	27390WMR
Marlbrook Square Edge Wall Panel - Savannah 2440 x 300mm	27389SVH
Marlbrook Square Edge Wall Panel - Savannah 2440 x 600mm	27391SVH
Marlbrook Square Edge Wall Panel - Savannah 2440 x 900mm	27392SVH
Marlbrook Square Edge Wall Panel - Savannah 2440 x 1200mm	27390SVH

Marlbrook Wall Panels – Kit Codes

Marlbrook Square Edge Wall Panel KIT - Matt Grey 900 + 300mm	27708GRC
Marlbrook Square Edge Wall Panel KIT - White Gloss 900 + 300mm	27708WHT
Marlbrook Square Edge Wall Panel KIT - White Gloss 900 + 300mm	27708QRZ
Marlbrook Square Edge Wall Panel KIT - Black Marble 900 + 300mm	27708BMR
Marlbrook Square Edge Wall Panel KIT - White Marble 900 + 300mm	27708WMR
Marlbrook Square Edge Wall Panel KIT - Savannah 900 + 300mm	27708SVH

Marlbrook Wall Panels - Profiles & Accessories

Wall Panel Internal Corner – Aluminium 2440mm	27682
Wall Panel Internal Corner – PVC 2440mm	27692
Wall Panel 2 piece Internal Corner – Aluminium	27688
Wall Panel External Corner – Aluminium 2440mm	27680
Wall Panel External Corner – PVC 2440mm	27691
Wall Panel Edging Strip (end cap) – Aluminium 2440mm	27683
Wall Panel Edging Strip (end cap) – PVC 2440mm	27694
Wall Panel Radiused Edging Strip – Aluminium 2440mm	27681
Wall Panel Radiused Edging Strip – PVC 2440mm	27693
Wall Panel H-Section – Aluminium 2440mm	27685
Wall Panel H-Section - PVC 2440mm	27686
Wall Panel 2 piece H-Section – Aluminium	27687
Wall Panel to Tile Profile – Aluminium 3000mm	27684
Wall Panel to Vinyl Floor Profile – PVC 3000mm	27690
Wall Panel to Tray Profile – PVC 3000mm	27689
Stixall Multi-Purpose Adhesive	27729

Alveo PVC Wall Panels

Alveo PVC Wall Panels 600x2500mm – White Gloss (2 Pk)	27830WHGK
Alveo PVC Wall Panels 600x2500mm – White Marble Matt (2 Pk)	27830WMMK
Alveo PVC Wall Panels 600x2500mm – Concrete Matt (2 Pk)	27830CNMK
Alveo PVC Wall Panels 600x2500mm – Dark Graphite Matt (2 Pk)	27830DKMK
Alveo PVC Wall Panels 1000x2500mm - White Gloss (1 Pk)	27840WHGK
Alveo PVC Wall Panels 1000x2500mm - White Marble Matt (1 Pk)	27840WMMK
Alveo PVC Wall Panels 1000x2500mm - Concrete Matt (1 Pk)	27840CNMK
Alveo PVC Wall Panels 1000x2500mm - Dark Graphite Matt (1 Pk)	27840DKMK

Alveo PVC Wall Panels - Profiles & Accessories

Alveo PVC Wall Panel End Cap Profile 2500mm - Satin Aluminium	27833
Alveo PVC Wall Panel H-Section Profile 2500mm – Satin Aluminium	27832
Alveo PVC Wall Panel Internal Corner Profile 2500mm – Satin Aluminium	27831
Alveo PVC Wall Panel External Corner Profile 2500mm – Satin Aluminium	27835
Alveo PVC Wall Panel Bottom/Top Profile 2500mm – Satin Aluminium	27836
Safety Flooring-to-Wall Panel Profile 3000mm – White	21905
Wall Panels Bottom onto Tray or Bath PVC - 3000mm	27689
Alveo PVC Wall Panel Accessory Fixing Kit	27834
Stixall Multi-Purpose Adhesive	27729



