FLOOR TRIMS

TRANSITION STRIPS FOR FLOOR FINISHES



GRADUS

Why Gradus

Quality, performance and service are at the heart of everything we do. Founded in 1966, Gradus has over 50 years of extensive knowledge and is the market leader offering the widest choice of flooring accessories.

Gradus are committed to helping you and your customers every step of the way. Whether it's advice on product selection or simply just the assurance of delivering the right product to the right place at the right time, we can offer you complete piece of mind through our dedicated Sales and Technical Support teams should you ever need us.




Contents

Our "Floor Trims" brochure showcases selected Gradus profiles ideal for use with LVT or other types of modular flooring such as woods, ceramics and carpet tile.

It encompasses a wide range of trims, to not only provide solutions for common everyday occurrences, but also for those unusual installation scenarios that you may encounter from time to time where a specialist type of trim is needed.

To view the full Gradus range, visit our website at **www.gradus.com** for more information. Here you'll find further details on individual profiles and have access to download any supporting literature such as installation instructions and cleaning & maintenance guidelines.

Transition Strips



Multi-Purpose Trims







Skirting & Coving



Floor Trims

Floor trims help to reduce the risk of accidents by providing a safe transition between floorcoverings. They can also provide a safe joint where wheeled traffic is expected, ensuring that trolleys can move freely between different types and heights of floorcovering.

Gradus offer floor trims in a variety of shapes and sizes to suit an array of floorcoverings ranging from LVT, woods, ceramics and other types of modular flooring.

We understand that selecting the right trim can sometimes be a complex process and it's important to always consider a combination of the safety, performance and aesthetic requirements for your intended application.

What to consider when selecting a Floor Trim? —

01 Safety

• The type of environment?

• Is the area prone to spillages or wet floors?

• If carpet or carpet tile is present, have you considered its compressed thickness?

two-piece etc?

02 Performance

• Volume of pedestrian traffic anticipated? • Any likelihood of wheeled traffic?

Is a gap for natural expansion required?

03 Aesthetics

• Any particular colours, finishes or materials preferred? • Would you like the floor trim to blend in with the surrounding environment or act as a highlight to define a walkway or breakout area for example? • Is a straight or curved floor trim required?

Transition Strips


Luxury Trim System		08-09
MTS Multi-Trim Syste	em – PVC-u & Aluminium	10-11
Clip-Top		12-13
Clip-Top fx		14-15
Design-Clip		16
PPS System		17
		18
Trans-Edge Trims		19
Edge Trims		20
Nap Trims		21
Square Edge Trims		22-23
Finishing Trims		24
Joint Trims		25
Threshold Trims		26
Transition T Profiles .		27
Ramp Edges – Pvc &	Aluminium	28-29
Multi-Purpose T	rims	
Aluminium Multi-Pur	pose Trims	32-36
Stainless Steel Multi-	Purpose Trims	37
Brass Multi-Purpose	Trims	38-39
Cover Strips		
Stainless Steel Cover	r Strips	42-44
Brass Cover Strips		44
Aluminium Cover Stri	ips	45

- What type of profile is needed i.e. ramp top, twin top, one-piece or

 - Cleaning and maintenance regimes expected?

We offer a choice of colours and finishes to suit virtually any environment. Whether it's a premium bronze finish to blend with the surroundings at a 5-star hotel or to act as a highlight within a high-street retail store, Gradus has a colour and finish to suit your specific needs.

Below you can view all the different colours and finishes based on the products featured within this brochure.



Floor Trim Colour Availability

To find out which colours and finishes are available within each range, please refer to the following colour availability table.

> Non-standard colours are also available and special colours can be matched upon request subject to minimum quantity and lead time. For further information contact Technical Support on 01625 428922.

Material		Colour/Finish	Luxury Trim System	Clip-Top PVC-u, Clip-Top fx, Multi-Trim System PVC-u	CET5, GT61R	Multi-Trim System Aluminium	Clip-Top Metallic, GT61M	AJC-F4, Design Clip, ET-EBF4,
		Polished Chrome	•					
		Satin Chrome	•					
Bronze /		Brushed Stainless Steel	•					
Brass		Pearl Nickel	•					
Diddo		Satin Nickel	•					
		Polished Brass / F7	•					
		Polished Bronze						
		Polished Silver				•		
	ы.	F3 Polished						
		Mill Finish / Natural						
Aluminium	ы.	F0 Natural						
		Etched Silver				•		
		F4 Silver Anodised						•
		F5 Gold Anodised						
		Black		•	•			
		Brown		•	•			
_		Granite		•	•			
Pvc Standard		Bluebell		•	•			
Stanuaru		Dove		•	•			
		Fawn		•				
		Clay		•	•			
		Burnt Almond					•	
_		Zinc					•	
Pvc Metallics		Doubloon					•	
Wetanics		Platinum					•	
		Silver					•	
		H30 - Light Oak						
Wood		H61 - Grey Oak						
Wood Finish		H64 - Cream Oak						
	The second	H65 - Light Grey Oak						
		H81 - Walnut						
Stainless		F8 Polished						
Steel		F8G Matt						

Please note: Due to the limitations of the printing process, colours within this catalogue should not be relied upon for colour matching. An accurate colour match can only be achieved by requesting the relevant product sample(s) from Gradus Technical Support on 01625 428922.

JI-EBF4, IP-F4	PPS System	Mono-Clip System	ACS38, ACS52, ACT, ANT, CG, TA	ACS441, ACS444, ACS470S, ET367, ET, JT, RT, TH382, TH383	BCT	TH495	CTR, CVT, PCR, T	BCS, ETR-F7, ETR-GF7, TP-F7	ETR-FO, ETR-GFO, ETR-UFO	ETR-GF8, SCSP, SCS-SF8	SCS, SCSM, SCS-SF8G	ACS-F3
					•			•				
			•	•					•			•
	•			•			•					
							•					
						•						
		•				•						
		•								•	•	

19 for details of insert types and colour availability.

Transition Strips

Whether it's for use with LVT or a different type of modular floorcovering such as woods, ceramic tile or carpet tile, our transition strips help to reduce the risk of accidents by providing a safe and neat junction.

Gradus offers a comprehensive selection of everyday profiles ranging from our popular Clip-Top, Clip-Top fx, MTS, Mono-Clip, PPS and Trans-Edge ranges, through to more specialist trims designed to suit particular situations that you may only encounter occasionally.

Our range includes profiles in ramp configurations for joining floorcoverings of differing heights, "twin tops" ideal for floorcoverings of the same or similar heights, profiles for installing directly up to skirting and a variety of one-piece or two-piece profiles depending on the amount of flexibility that may be required.

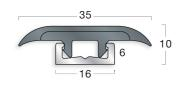
Curving

- Many of the Gradus trims in this section can easily be curved by hand, however some trims require a bending machine.
- To rent, buy or for more information about bending machines please contact Technical Support on 01625 428922.
- Key

Ø Can be curved by hand.



TT35/AFT15



Gradus Clip-Top TT35/AFT15 profile installed at junction between loose lay LVT and carpet tile.



Luxury Trim System

SFBR37 / AFT398

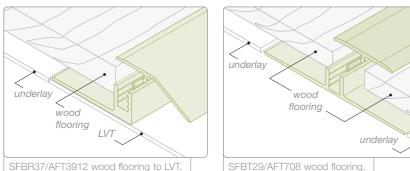
SFBR37 / AFT3912

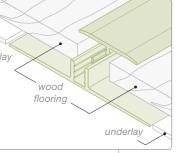
SFBR37 / AFT3916

SFBT29 / AFT708

Designed to create an elegant, luxurious appearance within medium traffic applications such as luxury hotels and premium residential developments, these solid brass tops are available in a choice of six premium finishes and are the perfect complement for LVT and other types of modular flooring.

CODE / PROFILE





Brass Top with

PVC-u Connector

& Aluminium Base

Base available

with or without

carpet gripper

Brass Top with

PVC-u Connector

& Aluminium Base

Base available

with or without carpet gripper

Brass Top with PVC-u Connector

& Aluminium Base

Base available

with or without carpet gripper

Brass Top with

PVC-u Connector

& Aluminium Base

Base available with or without

carpet gripper

SFBT29/AFT708 wood flooring.



MATERIAL LENGTH COLOURS / FINISHES

2.715m

0.9m

0.9m

0.9m

2.715m

0.9m

- Compressed thickness of carpet should always be a tight fit to the internal gauge of the combined top/base
- Where appropriate a suitable gap must be left between the profile base and the flooring to allow for natural expansion
- Bases should always be fitted on top of resilient floorcoverings when used in a ramp configuration
- Bases should be fitted using cartridge adhesive and screw fixings

Polished Chrome

Brushed Stainless Steel

Satin Chrome

Pearl Nickel

Satin Nickel

Polished Brass

Polished Chrome

Satin Chrome

2.715m Brushed Stainless Steel

Pearl Nickel

Satin Nickel

Polished Brass

Polished Chrome

Satin Chrome

2.715m Brushed Stainless Steel

Pearl Nickel

Satin Nickel

Polished Brass

Polished Chrome

Brushed Stainless Steel

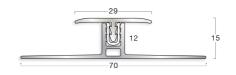
Satin Chrome

Pearl Nickel

Satin Nickel

Polished Brass

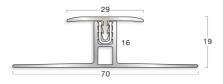
Luxury Trim System



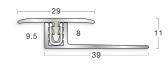
CODE / PROFILE

SFBT29 / AFT7016

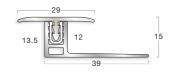
SFBT29 / AFT7012



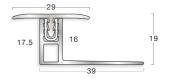
SFBT29 / AFT398



SFBT29 / AFT3912



SFBT29 / AFT3916



Dimensions shown are nominal. Illustrations are 70% size in mm. Products subject to minor design alterations without notice.

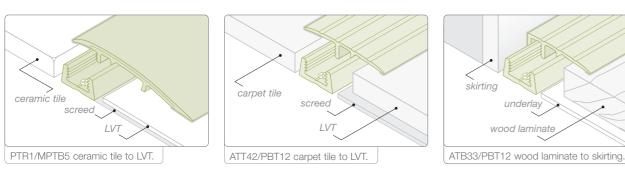
MATERIAL	LENGTH	COLOURS / FINISHES
Brass Top with PVC-u Connector & Aluminium Base Base available with or without carpet gripper	2.715m 0.9m	 Polished Chrome Satin Chrome Brushed Stainless Steel Pearl Nickel Satin Nickel Polished Brass
Brass Top with PVC-u Connector & Aluminium Base Base available with or without carpet gripper	2.715m 0.9m	 Polished Chrome Satin Chrome Brushed Stainless Steel Pearl Nickel Satin Nickel Polished Brass
Brass Top with PVC-u Connector & Aluminium Base Base available with or without carpet gripper	2.715m 0.9m	 Polished Chrome Satin Chrome Brushed Stainless Steel Pearl Nickel Satin Nickel Polished Brass
Brass Top with PVC-u Connector & Aluminium Base Base available with or without carpet gripper	2.715m 0.9m	 Polished Chrome Satin Chrome Brushed Stainless Steel Pearl Nickel Satin Nickel Polished Brass
Brass Top with PVC-u Connector & Aluminium Base Base available with or without carpet gripper	2.715m 0.9m	 Polished Chrome Satin Chrome Brushed Stainless Steel Pearl Nickel Satin Nickel Polished Brass

MTS Multi-Trim System[™] – PVC-u & Aluminium

A versatile and simple solution ideal for common interfaces within medium pedestrian and trolley traffic applications such as high street shops, schools, hotels and offices. Available with either PVC-u or aluminium tops, their two-piece construction enables MTS Multi-Trim System to be used with a variety of different floorcoverings including LVT, woods, ceramics and carpet tile.

Installation Advice

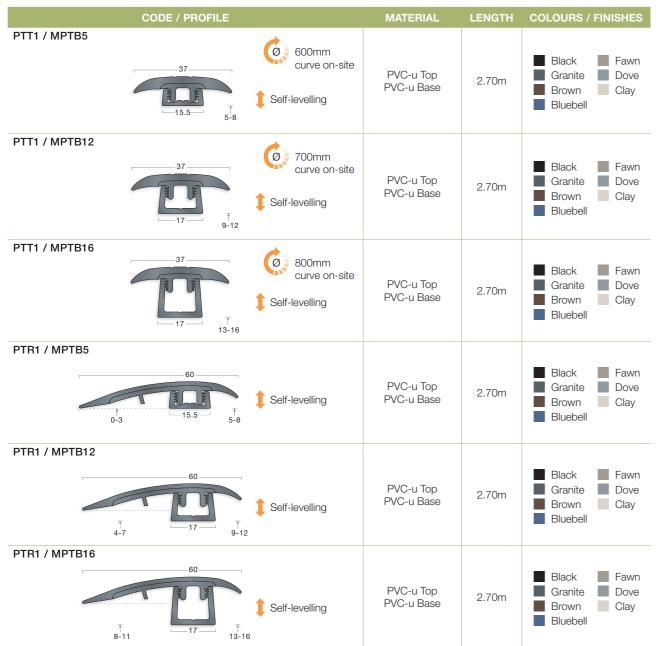
- · Compressed thickness of carpet should always be a tight fit to the internal gauge of the combined top/base
- When installed with ceramics, wood or wood laminate flooring a suitable gap must be left between the profile base and the flooring to allow for natural expansion
- Bases should be fitted using cartridge adhesive and screw fixings





11

H



Dimensions shown are nominal. Illustrations are 70% size in mm. Products subject to minor design alterations without notice.

MTS Multi-Trim System[™] – PVC-u & Aluminium



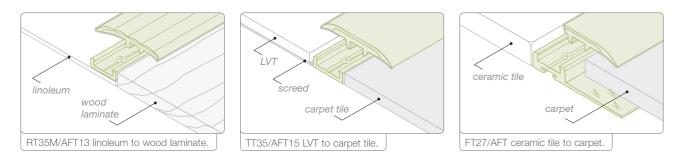
	MATERIAL	LENGTH	COLOURS / FINISHES
evelling	Aluminium Top PVC-u Base	2.70m	Polished Silver Etched Silver
evelling	Aluminium Top PVC-u Base	2.70m	Polished Silver Etched Silver
evelling	Aluminium Top PVC-u Base	2.70m	Polished Silver Etched Silver
evelling	Aluminium Top PVC-u Base	2.70m	Polished Silver Etched Silver
evelling	Aluminium Top PVC-u Base	2.70m	Polished Silver Etched Silver
evelling	Aluminium Top PVC-u Base	2.70m	Polished Silver Etched Silver



These two-piece profiles allow design flexibility in heavy pedestrian and medium wheeled traffic environments including department stores, high street shops, hospitals, schools, hotels and offices. The tops can be replaced so that the colour can be altered as part of a refurbishment programme, or if a worn or damaged section needs to be changed, without renewing the base or disrupting the fitted floorcovering.

Installation Advice

- Compressed thickness of carpet should always be a tight fit to the internal gauge of the combined top / base
- Clip-Top bases should always be fitted on top of the resilient floorcovering when used in a ramp configuration
- Bases should be fitted using cartridge adhesive and screw fixings



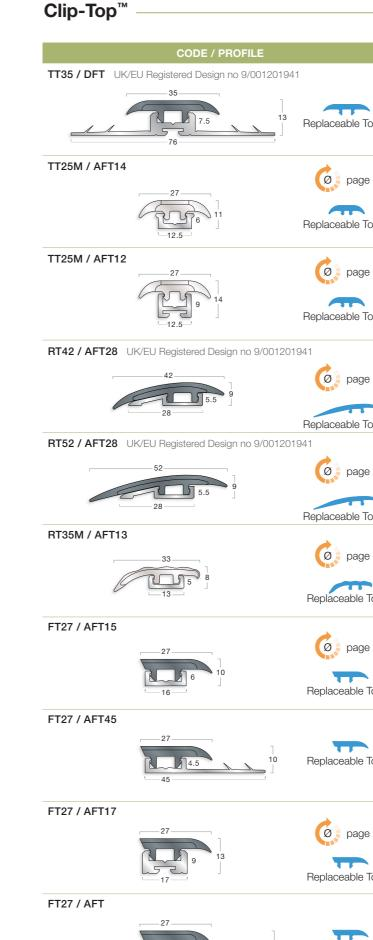
Curving Clip-Top

Curves between the minimum and maximum radii can be factory fabricated subject to approval of template or detailed drawing (showing radius details) by the Technical Department. Curves greater than the maximum radius can be curved on-site or by Gradus on request. Curves less than the minimum radius cannot be curved.

Tops			Bases				CON	Lower
Profile	Min. Radius mm	Max. Radius mm	Profile	Min. Radius mm	Max. Radius mm		NVE	(vinyl)
FT27	250	800	AFT12	250	6000		+	
RT35M	1000	3500	AFT13	250	6000			
RT42	1000	3500	AFT14	250	6000		A.	
RT52	800	3500	AFT15	250	6000		CAL	Lower
TT25M	500	800	AFT17	250	7000		ZO	(vinyl)
TT35	250	800	AFT28	600	9000		5	

CODE / PROFILE	MATERIAL	LENGTH	COLOURS / FINISHES
TT35 / AFT45 UK/EU Registered Design no 9/001201941	PVC-u Top Aluminium Base Base available with or without carpet gripper	2.50m	Black Fawn Granite Dove Brown Clay Bluebell
TT35 / AFT15 UK/EU Registered Design no 9/001201941	PVC-u Top Aluminium Base	2.50m	Black Fawn Granite Dove Brown Clay Bluebell
TT35 / DFT80 UK/EU Registered Design no 9/001201941	PVC-u Top Aluminium Base Base available with or without carpet gripper	2.50m	BlackFawnGraniteDoveBrownClayBluebell
TT35 / AFT17 UK/EU Registered Design no 9/001201941	PVC-u Top Aluminium Base	2.50m	Black Fawn Granite Dove Brown Clay Bluebell
TT35 / AFT UK/EU Registered Design no 9/001201941	PVC-u Top Aluminium Base Base available with or without carpet gripper	2.50m	Black Fawn Granite Dove Brown Clay Bluebell

Dimensions shown are nominal. Illustrations are 70% size in mm. Products subject to minor design alterations without notice.



Dimensions shown are nominal. Illustrations are 70% size in mm. Products subject to minor design alterations without notice.

æ

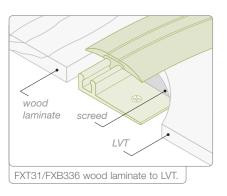
	MATERIAL	LENGTH	COLOURS / FINISHES
Replaceable Tops	PVC-u Top Aluminium Base Base available with or without	2.50m	Black Fawn Granite Dove Brown Clay Bluebell
	carpet gripper		
Replaceable Tops	Metallic PVC-u Top Aluminium Base	2.50m	 Burnt Almond Zinc Doubloon Platinum Silver
Replaceable Tops	Metallic PVC-u Top Aluminium Base	2.50m	 Burnt Almond Zinc Doubloon Platinum Silver
41			
page 12	PVC-u Top Aluminium Base	2.50m	Black Fawn Granite Dove Brown Clay Bluebell
Replaceable Tops			
Replaceable Tops	PVC-u Top Aluminium Base	2.50m	BlackFawnGraniteDoveBrownClayBluebell
Replaceable Tops	Metallic PVC-u Top Aluminium Base	2.50m	 Burnt Almond Zinc Doubloon Platinum Silver
Replaceable Tops	PVC-u Top Aluminium Base	2.50m	BlackFawnGraniteDoveBrownClayBluebell
Replaceable Tops	PVC-u Top Aluminium Base Base available with or without carpet gripper	2.50m	Black Fawn Granite Dove Brown Clay Bluebell
Replaceable Tops	PVC-u Top Aluminium Base	2.50m	BlackFawnGraniteDoveBrownClayBluebell
Replaceable Tops	PVC-u Top Aluminium Base Base available with or without carpet gripper	2.50m	BlackFawnGraniteDoveBrownClayBluebell

Clip-Top fx[®]

Featuring a two-piece design, our Clip-Top fx profiles are suitable for medium pedestrian and wheeled traffic applications including high street shops, schools, hotels and offices. They are particularly suited for applications where a regular refurbishment programme is expected or added flexibility to change tops is preferred. A choice of bases are available with aluminium for straights or PVC-u for curves to allow easy forming on-site without the need for any heat application.

Installation Advice

- · Compressed thickness of carpet should always be a tight fit to the internal gauge of the combined top / base
- Clip-Top fx bases should always be fitted on top of the resilient floorcovering when used in a ramp configuration
- Bases should be fitted using cartridge adhesive and screw fixings





PVC-u bases are pre-punched with tabs and fixing holes for on-site curving. Latex screed should be used with LVT floorcoverings to prevent the pre-punched base shadowing through.



Aluminium bases have a solid flange for straight lengths.

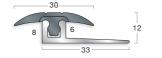
CODE / PROFILE		MATERIAL	LENGTH	COLOURS / FINISHES
FXT21 / FXB336	400mm min curve on-site Replaceable Tops	PVC-u Top PVC-u Base	2.50m	BlackFawnGraniteDoveBrownClayBluebell
FXT21 / AFT336	Replaceable Tops	PVC-u Top Aluminium Base	2.50m	BlackFawnGraniteDoveBrownClayBluebell
FXT21 / FXB339	400mm min curve on-site Replaceable Tops	PVC-u Top PVC-u Base	2.50m	Black Fawn Granite Dove Brown Clay Bluebell
FXT21 / AFT339	Replaceable Tops	PVC-u Top Aluminium Base	2.50m	Black Fawn Granite Dove Brown Clay Bluebell
FXT21 / FXB3312	400mm min curve on-site Replaceable Tops	PVC-u Top PVC-u Base	2.50m	Black Fawn Granite Dove Brown Clay Bluebell
FXT21 / AFT3312	Replaceable Tops	PVC-u Top Aluminium Base	2.50m	Black Fawn Granite Dove Brown Clay Bluebell

Dimensions shown are nominal. Illustrations are 70% size in mm. Products subject to minor design alterations without notice.

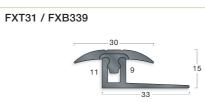
Clip-Top fx® CODE / PROFILE FXT31 / FXB336





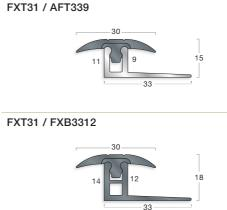








Ø

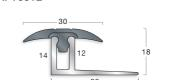




Ø

Replaceable

FXT31 / AFT3312

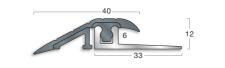


Replaceable

400mm min co Ø curve on-site 900mm min co ø

FXR40 / AFT336

FXR40 / FXB336



Replaceable

Replaceable

Dimensions shown are nominal. Illustrations are 70% size in mm. Products subject to minor design alterations without notice.

æ Visit: www.gradus.com to download: Cleaning & Maintenance, Installation Guidelines and Health & Safety Data Sheets.

15

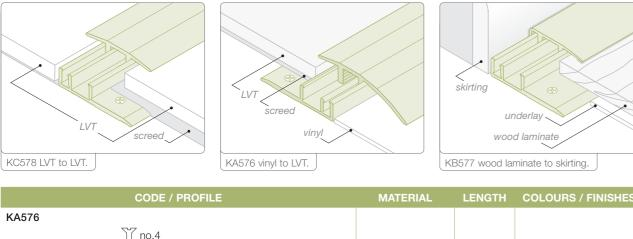
	MATERIAL	LENGTH	COLOURS / FINISHES
400mm min curve on-site	PVC-u Top PVC-u Base	2.50m	Black Fawn Granite Dove Brown Clay Bluebell
laceable Tops	PVC-u Top Aluminium Base	2.50m	Black Fawn Granite Dove Brown Clay Bluebell
400mm min curve on-site	PVC-u Top PVC-u Base	2.50m	Black Fawn Granite Dove Brown Clay Bluebell
laceable Tops	PVC-u Top Aluminium Base	2.50m	Black Fawn Granite Dove Brown Clay Bluebell
400mm min curve on-site laceable Tops	PVC-u Top PVC-u Base	2.50m	Black Fawn Granite Dove Brown Clay Bluebell
laceable Tops	PVC-u Top Aluminium Base	2.50m	Black Fawn Granite Dove Brown Clay Bluebell
m min convex ve on-site m min concave	PVC-u Top PVC-u Base	2.50m	Black Fawn Granite Dove Brown Clay Bluebell
laceable Tops	PVC-u Top Aluminium Base	2.50m	Black Fawn Granite Dove Brown Clay Bluebell

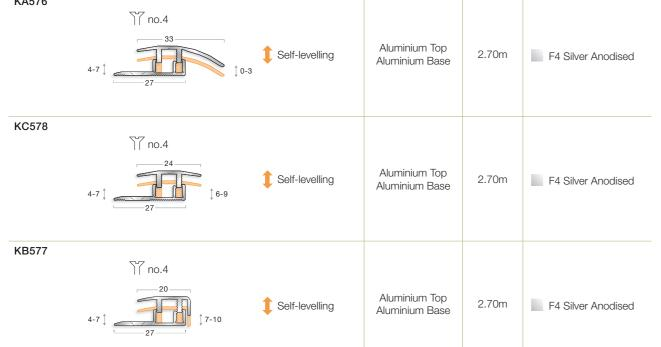
Design-Clip

Provides a neat finish at junctions between hard floors such as LVT, wood and wood laminate, whilst also allowing room for natural expansion. Our Design-Clip profiles are suitable for use within medium traffic environments including commercial offices, hotels and restaurants.

Installation Advice

- Bases should be fitted using cartridge adhesive and screw fixings.
- When installed with floorcoverings that require room for natural expansion, a suitable gap must be left between the profile base and the floorcovering to allow for that expansion.

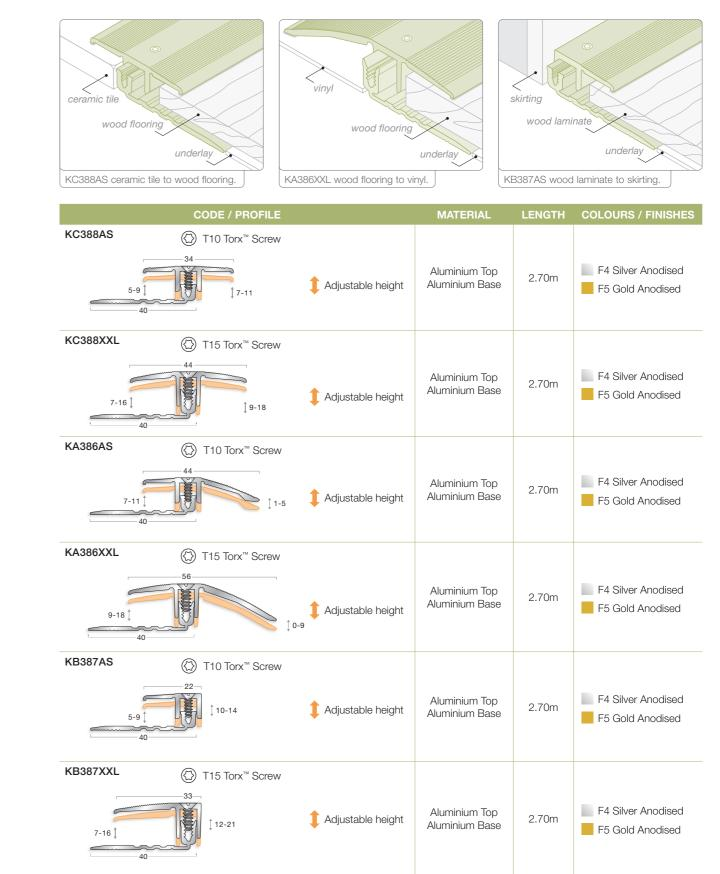




Dimensions shown are nominal. Illustrations are 70% size in mm. Products subject to minor design alterations without notice.

PPS[®] System

These two-piece profiles feature a unique patented linking screw enabling them to accomodate various heights of modular floorcoverings including LVT, whilst also allowing room for natural expansion where necessary. This range is ideal for use within medium traffic applications such as commercial offices and restaurants.



Dimensions shown are nominal. Illustrations are 70% size in mm. Products subject to minor design alterations without notice.

17

Installation Advice

- Bases should be fitted using cartridge adhesive and screw fixings.
- When installed with floorcoverings that require room for natural expansion, a suitable gap must be left between the profile base and the floorcovering to allow for that expansion.

Mono-Clip is a range of two-piece profiles available in wood effect finishes for use with wood and wood laminates. Tops can be clipped into bases at varying heights to accommodate a variety of floorcoverings. Mono-Clip profiles are suitable for use within medium traffic applications such as commercial offices and restaurants.

Installation Advice

- Bases should be fitted using cartridge adhesive and screw fixings.
- When installed with floorcoverings that require room for natural expansion, a suitable gap must be left between the profile base and the floorcovering to allow for that expansion.

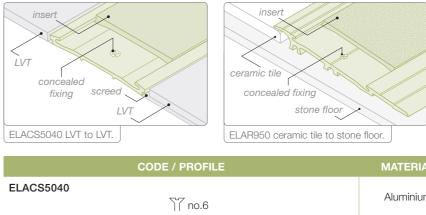


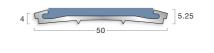


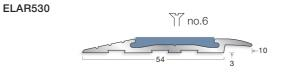
Dimensions shown are nominal. Illustrations are 70% size in mm. Products subject to minor design alterations without notice.

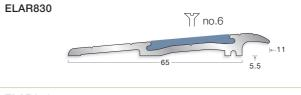
Trans-Edge[®] – Trims

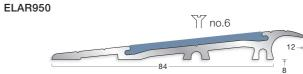
Designed for the most demanding environments our Trans-Edge range is ideal where frequent heavy foot and wheeled traffic can be expected such as railway stations, airports and hospitals. Trans-Edge trims comprise an aluminium base channel with a choice of slip-resistant Elite inserts (ordered separately). Standard interior insert is available for interior dry conditions. Xtra-grip insert is available for interior areas that are at risk of becoming wet.



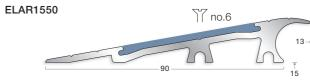


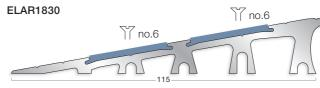






ELAR1250 ∬ no.6





Dimensions shown are nominal. Illustrations are 70% size in mm. Products subject to minor design alterations without notice.

Installation Advice

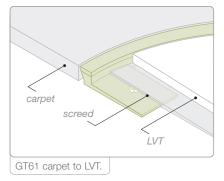
- Aluminium channels are fixed using screws and cartridge adhesive. Elite insert is then fitted into channel to allow concealed fixings
- If used with carpet, compressed thickness of carpet should always be a tight fit to the internal gauge of the profile
- When installed with ceramics, wood or wood laminate flooring a suitable gap must be left between the profile and the flooring to allow for natural expansion Ramp profiles should always be fitted on top of resilient floorcoverings

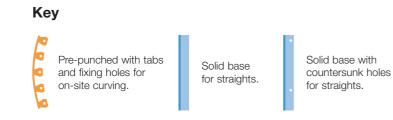
Elite Insert supplied separately to channel	Coil Length
ELINS30 - Interior	15m coil
ELINS40 - Interior	25m coil
ELINS50 - Interior	25m coil
ELINSXG30 - Xtra-grip	15m coil
ELINSXG50 - Xtra-grip	15m coil

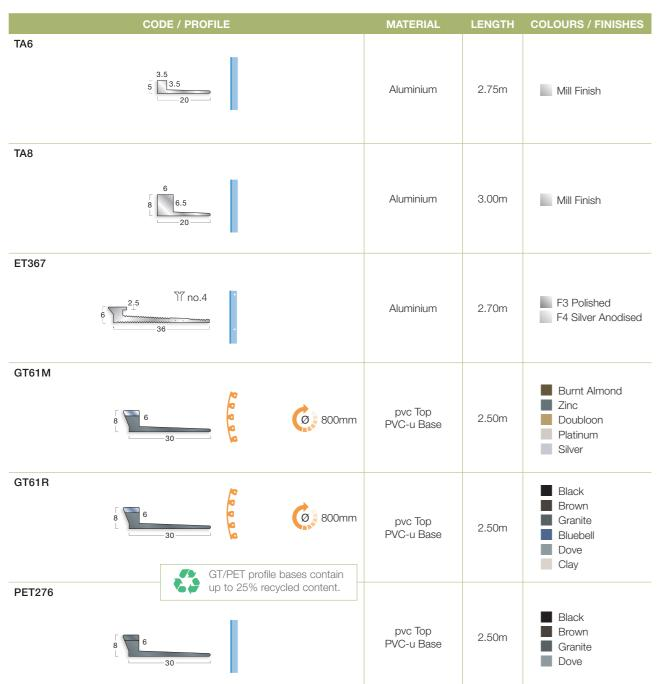
	MATERIAL	LENGTH	COLOURS / FINISHES
	Aluminium	2.50m	Elite Xtra-grip Insert
	PVC-u Insert (ELINS40)	See chart above	ELINSXG All ELAR profiles
	Aluminium	2.50m	Onyx Graphite
	PVC-u Insert (ELINS30 or ELINSXG30)	See chart above	Quarry Ochre
	Aluminium	2.50m	Elite Interior Insert ELINS
	PVC-u Insert (ELINS30 or ELINSXG30)	See chart above	All ELAR & ELACS profiles
	Aluminium	2.50m	Jet Coffee
	PVC-u Insert (ELINS50 or ELINSXG50)	See chart above	Lead Steel Snowdrift
	Aluminium	2.50m	ELACS5040
	PVC-u Insert (ELINS50 or ELINSXG50)	See chart above	ELAR950 ELAR1250 ELAR1550 also available with
	Aluminium	2.50m	Ink Burgundy
	PVC-u Insert (ELINS50 or ELINSXG50)	See chart above	Midnight Evergreen Ocean Poppy
	Aluminium	2.50m	Cloud Linen Glacier
12→ 12→ 18.5	PVC-u Insert (ELINS30 or ELINSXG30)	See chart above	Canvas Buttercup

Edge Trims

Our Edge Trims are compatible with a huge variety of flooring types including LVT, wood laminate and carpet tile, providing a neat joint between floorcoverings.



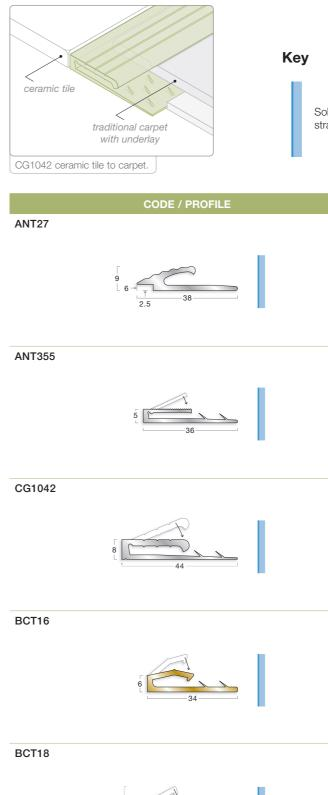


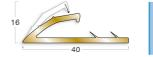


Dimensions shown are nominal. Illustrations are 70% size in mm. Products subject to minor design alterations without notice.

Nap Trims

Typically used when joining carpet, carpet tile or traditional carpet with underlay to a hard floorcovering such as LVT, wood laminate or ceramics. Nap Trims allow the edges of the carpet to be concealed, resulting in a neat finish whilst also protecting the raw edges.





Dimensions shown are nominal. Illustrations are 70% size in mm. Products subject to minor design alterations without notice.

Solid base for straights.

MATERIAL	LENGTH	COLOURS / FINISHES
Aluminium	2.44m 2.75m 3.20m	Mill Finish
Aluminium Available with or without carpet gripper	2.44m 2.75m 3.20m	Mill Finish
Aluminium Available with or without carpet gripper	2.44m 2.75m 3.20m	Mill Finish
Bronze Available with or without carpet gripper	2.50m 2.75m 3.20m	Polished
Bronze Available with or without carpet gripper	2.50m 2.75m 3.20m	Polished

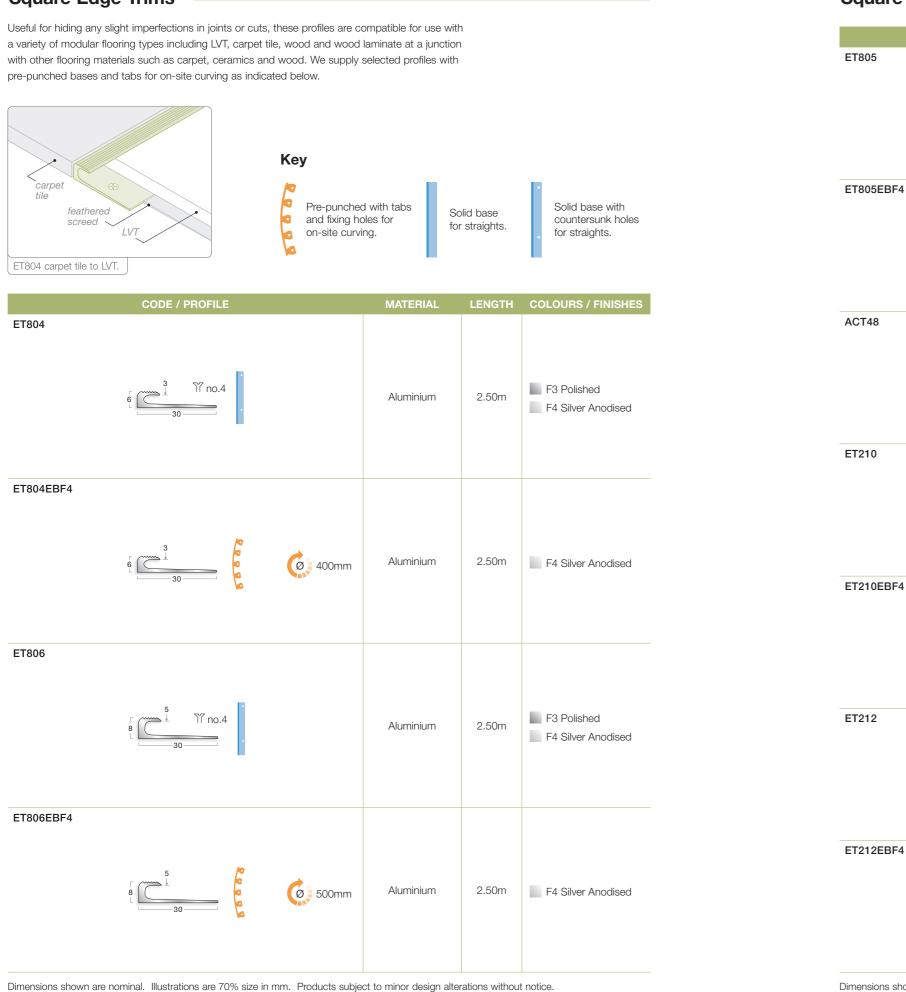
Square Edge Trims

Square Edge Trims

CODE / PROFILE

7.2 - 8.2

7.2 - 8.2



Dimensions shown are nominal. Illustrations are 70% size in mm. Products subject to minor design alterations without notice.

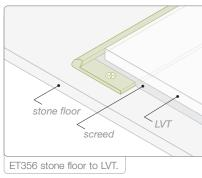
R Visit: www.gradus.com to download: Cleaning & Maintenance, Installation Guidelines and Health & Safety Data Sheets.

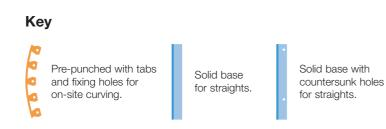
23

: / PROFILE	MATERIAL	LENGTH	COLOURS / FINISHES
۲۲ no.4 30	Aluminium	2.50m	F3 Polished F4 Silver Anodised
-30 6 500mm	Aluminium	2.50m	F4 Silver Anodised
8 ≫⊥ -28	Aluminium Available with or without carpet gripper	3.20m	Mill Finish
7.2 - 8.2 T no.4	Aluminium	2.70m	F3 Polished F4 Silver Anodised
7.2 - 8.2 -28 Bending machine required see page 6	Aluminium	2.70m	F4 Silver Anodised
9 - 10.2 ∑ no.4	Aluminium	2.70m	F3 Polished F4 Silver Anodised
9 - 10.2 -28 Bending machine required see page 6	Aluminium	2.70m	F4 Silver Anodised

Finishing Trims

Used to form a neat and clean finish to the edge of a floorcovering where it either finishes or meets another floorcovering. Finishing trims protect the raw edge of floorcoverings, thus extending the life of the floorcovering. In addition, they ensure a safe transition and prevent the edge of the floorcovering from becoming a trip hazard.



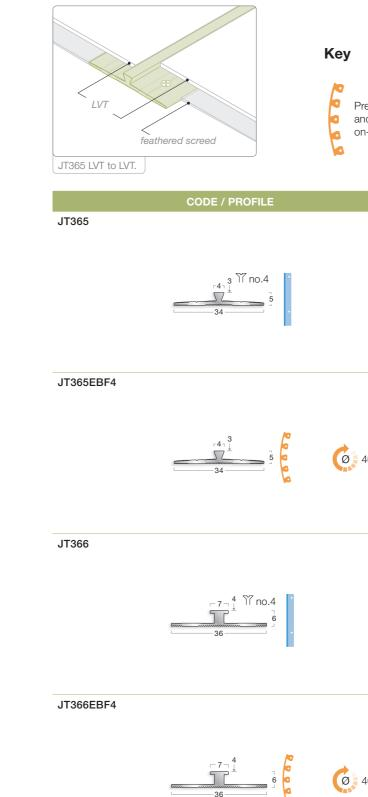


MATERIAL CODE / PROFILE LENGTH COLOURS / FINISHES ACT61 Aluminium 2.50m Mill Finish ACT81 Aluminium 2.50m Mill Finish ET356 _{2.5} \7 no.4 F3 Polished 3.5 Aluminium 2.50m F4 Silver Anodised ET356EBF4 Ø 400mm 3.5 Aluminium 2.50m F4 Silver Anodised Ø 800mm ET359 5 \7 no.4 F3 Polished Aluminium 2.50m F4 Silver Anodised ET359EBF4 Ø 400mm Aluminium 2.50m F4 Silver Anodised Ø 800mm

Dimensions shown are nominal. Illustrations are 70% size in mm. Products subject to minor design alterations without notice.

Joint Trims

Provide a neat junction between two floorcoverings of the same height, for instance where a wood effect LVT meets a mineral effect LVT. These profiles also protect the edges of the floorcoverings and provide a safe transition. Profiles are available pre-drilled with countersunk fixing holes or pre-punched with tabs and fixing holes for on-site curving as indicated below.



Dimensions shown are nominal. Illustrations are 70% size in mm. Products subject to minor design alterations without notice.

Visit: www.gradus.com to download: Cleaning & Maintenance, Installation Guidelines and Health & Safety Data Sheets.

Pre-punched with tabs and fixing holes for on-site curving.

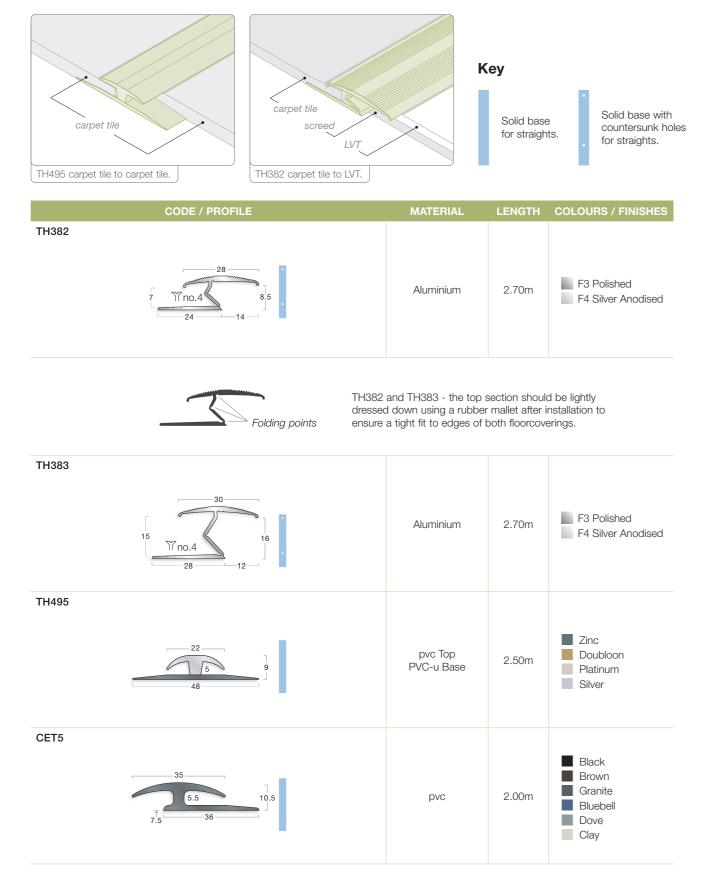


Solid base with countersunk holes for straights.

	MATERIAL	LENGTH	COLOURS / FINISHES
	Aluminium	3.00m	F3 Polished F4 Silver Anodised
400mm	Aluminium	3.00m	F4 Silver Anodised
	Aluminium	2.70m	F3 Polished F4 Silver Anodised
400mm	Aluminium	2.70m	F4 Silver Anodised

Threshold Trims

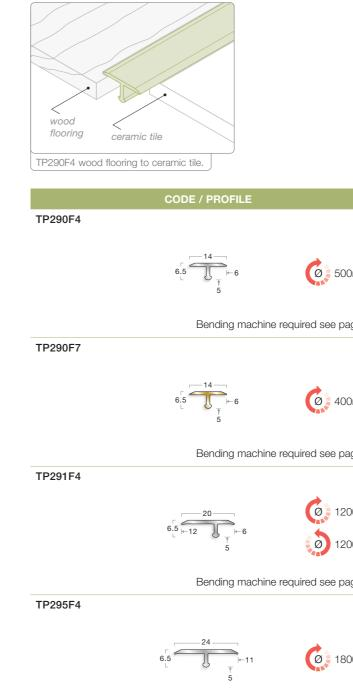
Commonly used at door interfaces or when defining changes in areas, our range of Threshold Trims are suitable for use with floorcoverings of the same height or slightly differing heights, creating a neat finish.



Dimensions shown are nominal. Illustrations are 70% size in mm. Products subject to minor design alterations without notice.

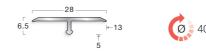
Transition T Profiles

Designed for joining floorcoverings of the same, or slightly differing, heights, our Transition T profiles allow any slight imperfections to the joints and cuts to be hidden. They allow a gap for natural expansion and can also be curved on-site using a bending machine for shaped edges. To rent, buy or for more information about bending machines, please contact our Technical Support department on 01625 428922. An additional benefit of this range is that it can be fitted after the floorcoverings have already been installed, making these an ideal solution where different trades have installed each floorcovering, e.g. ceramics contractors and flooring contractors.



Bending machine required see p

TP293F4

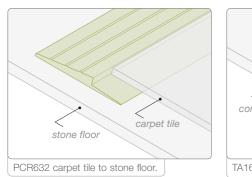


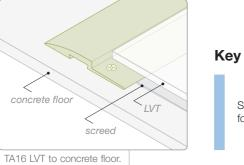
Bending machine required see p

	MATERIAL	LENGTH	COLOURS / FINISHES
500mm page 6	Aluminium	2.70m	F4 Silver Anodised
400mm page 6	Brass	2.70m	F7 Polished
200mm 200mm page 6	Aluminium	2.70m	F4 Silver Anodised
1800mm page 6	Aluminium	2.70m	F4 Silver Anodised
1000mm page 6	Aluminium	2.70m	F4 Silver Anodised

Ramp Edges – Pvc & Aluminium

Ideal for joining a variety of floorcoverings ranging from LVT, woods or carpet tile to floorcoverings of a lower height such as stone, concrete or resilient flooring. Our Ramp Edge profiles ensure a safe transition between floorcoverings and protect the edges to minimise the risk of damage.

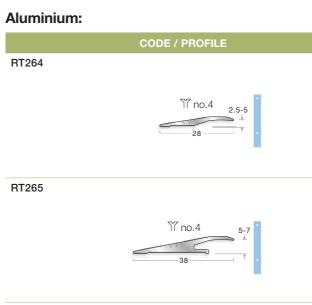




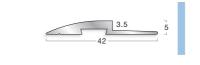


Solid base with countersunk holes for straights.

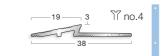
Ramp Edges – Pvc & Aluminium



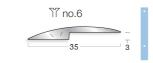
TA16



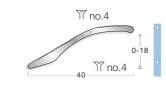
RT330



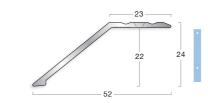
RT250S



RT247



RT245



Dimensions shown are nominal. Illustrations are 70% size in mm. Products subject to minor design alterations without notice.

Pvc:



MATERIAL	LENGTH	COLOURS / FINISHES
Aluminium	2.70m	F3 Polished F4 Silver Anodised
Aluminium	2.70m	F3 Polished F4 Silver Anodised
Aluminium	2.75m	Mill Finish
Aluminium	2.70m	F3 Polished F4 Silver Anodised
Aluminium	2.70m	F3 Polished F4 Silver Anodised
Aluminium	2.70m	F3 Polished F4 Silver Anodised
Aluminium	2.70m	F3 Polished F4 Silver Anodised

Our collection of Multi-Purpose Trims offers incredible versatility with a wide selection of sizes available to suit floorcoverings ranging from LVT to wood flooring.

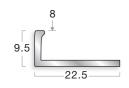
Featuring a reduced visible surface, these profiles are ideal for areas where a clean, subtle transition is required, allowing the trim to blend in with the surrounding environment and floorcoverings.

A choice of aluminium, stainless steel and brass finishes are available, allowing you to choose a trim that best suits your particular application.

We offer three base options, which are highlighted next to each profile by the relevant symbol (symbol key can be found on page 32):

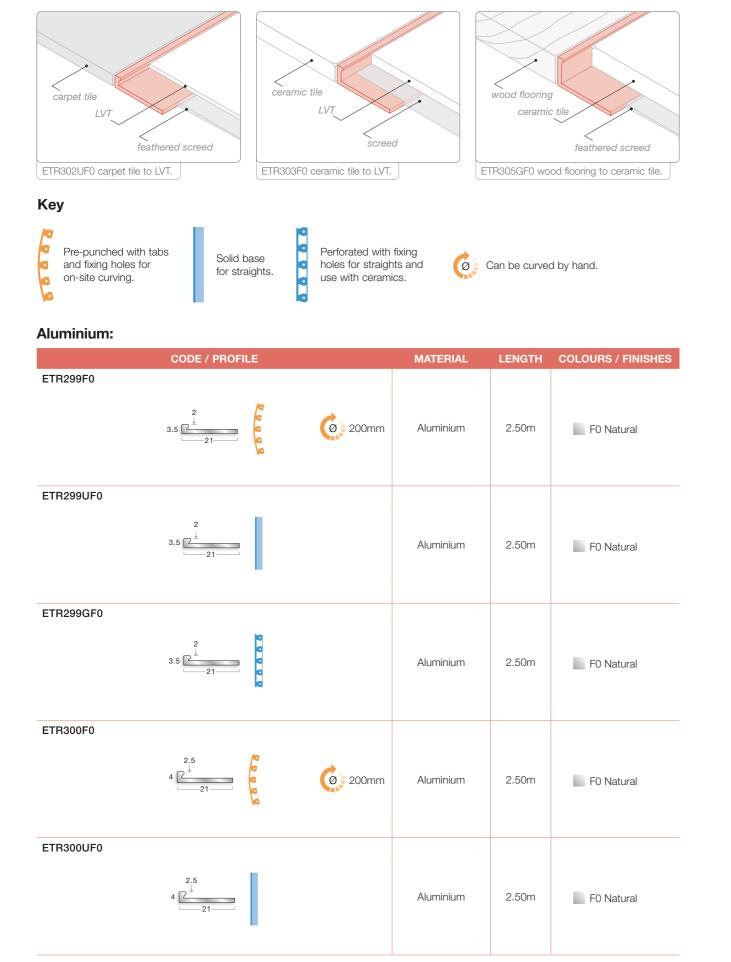
- Solid base suitable for straights.
- Pre-punched base with tabs and fixing holes for on-site curving.
- Perforated base with fixing holes for straights and use with ceramics.

ETR303F0



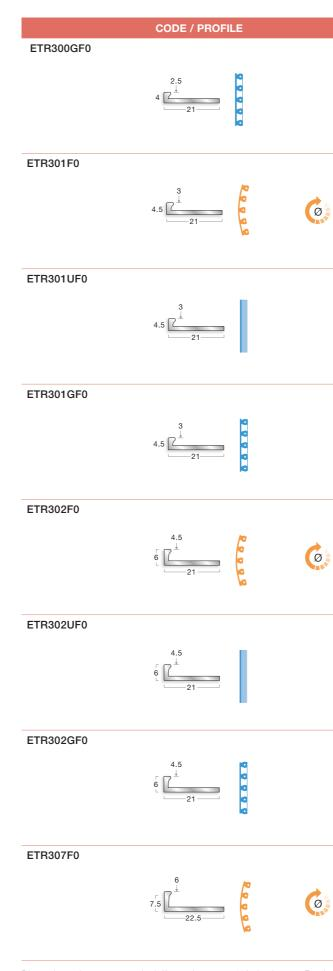
Gradus ETR303F0 Multi-Purpose Trim creating a safe transition between LVT and ceramic tile.





Dimensions shown are nominal. Illustrations are 70% size in mm. Products subject to minor design alterations without notice.

Multi-Purpose Trims



	MATERIAL	LENGTH	COLOURS / FINISHES
	Aluminium	2.50m	F0 Natural
200mm	Aluminium	2.50m	F0 Natural
	Aluminium	2.50m	F0 Natural
	Aluminium	2.50m	F0 Natural
220mm	Aluminium	2.50m	F0 Natural
	Aluminium	2.50m	F0 Natural
	Aluminium	2.50m	F0 Natural
220mm	Aluminium	2.50m	F0 Natural

Multi-Purpose Trims —

ETR304GF0

ETR305F0

ETR305UF0

ETR305GF0

ETR306F0

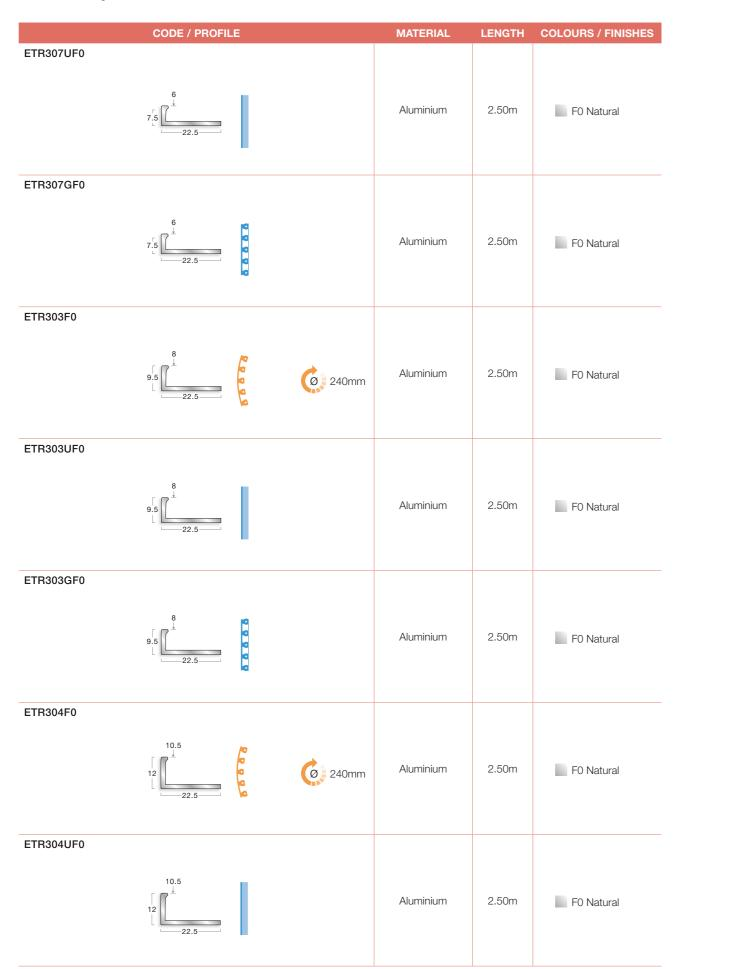
CODE / PROFILE

000

Ø

Ø

10.5




Dimensions shown are nominal. Illustrations are 70% size in mm. Products subject to minor design alterations without notice. Symbol key - page 32.

Dimensions shown are nominal. Illustrations are 70% size in mm. Products subject to minor design alterations without notice. Symbol key - page 32.

ETR306UF0

ETR306GF0

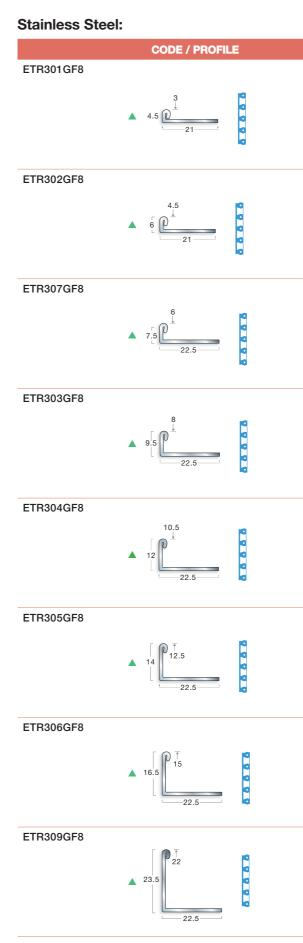


	MATERIAL	LENGTH	COLOURS / FINISHES
	Aluminium	2.50m	F0 Natural
240mm	Aluminium	2.50m	F0 Natural
	Aluminium	2.50m	F0 Natural
	Aluminium	2.50m	F0 Natural
450mm	Aluminium	2.50m	F0 Natural
	Aluminium	2.50m	F0 Natural
	Aluminium	2.50m	F0 Natural

CODE / PROFILE LENGTH COLOURS / FINISHES MATERIAL ETR312F0 Aluminium 2.50m F0 Natural Ø 450mm ETR312UF0 Aluminium 2.50m F0 Natural ETR312GF0 Aluminium 2.50m F0 Natural ETR309F0 Ø 450mm 2.50m Aluminium F0 Natural ETR309UF0 Aluminium 2.50m F0 Natural ETR309GF0 Aluminium 2.50m F0 Natural

Dimensions shown are nominal. Illustrations are 70% size in mm. Products subject to minor design alterations without notice. Symbol key - page 32.

Multi-Purpose Trims




▲ Note there is a +/- 0.5mm tolerance on the height of stainless steel multi-purpose trims. Dimensions shown are nominal. Illustrations are 70% size in mm. Products subject to minor design alterations without notice. Symbol key - page 32.

MATERIAL	LENGTH	COLOURS / FINISHES
Stainless Steel	2.50m	F8 Polished
Stainless Steel	2.50m	F8 Polished
Stainless Steel	2.50m	F8 Polished
Stainless Steel	2.50m	F8 Polished
Stainless Steel	2.50m	F8 Polished
Stainless Steel	2.50m	F8 Polished
Stainless Steel	2.50m	F8 Polished
Stainless Steel	2.50m	F8 Polished

Multi-Purpose Trims

CODE / PROFILE



ETR304F7 Ø ETR304GF7 10.5 ETR305F7 Ø ETR305GF7 ETR306F7 Ø ETR306GF7 ETR309F7 Ø ETR309GF7

Dimensions shown are nominal. Illustrations are 70% size in mm. Products subject to minor design alterations without notice. Symbol key - page 32.

22.5

	MATERIAL	LENGTH	COLOURS / FINISHES
400mm	Brass	2.50m	F7 Polished
	Brass	2.50m	F7 Polished
400mm	Brass	2.50m	F7 Polished
	Brass	2.50m	F7 Polished
450mm	Brass	2.50m	F7 Polished
	Brass	2.50m	F7 Polished
450mm	Brass	2.50m	F7 Polished
	Brass	2.50m	F7 Polished

Cover Strips

Our collection of Cover Strips are designed for joining floorcoverings of a similar thickness and are typically used at door thresholds where two floorcoverings meet.

Not only do they ensure a neat and safe junction between floorcoverings, but they also help to protect the exposed edges of the floorcoverings from damage.

A variety of Cover Strips are available with a choice of central or side-drilled countersunk fixing holes. AJC profiles offer superb flexibility and can also be used as expansion joint covers where required.

Profiles are available in a selection of materials including stainless steel, brass and aluminium, complemented by a great choice of finishes including mill, matt, silver anodised or polished to suit your specific needs.

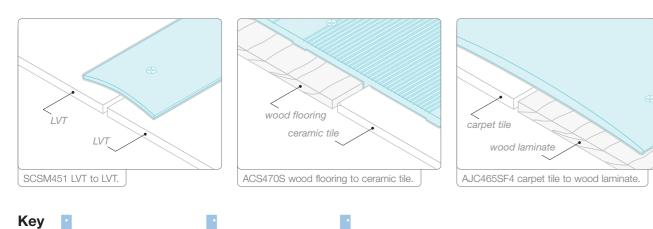
SCSM451



Gradus SCSM451 Cover Strip providing a safe and neat join between two types of LVT.



Cover Strips



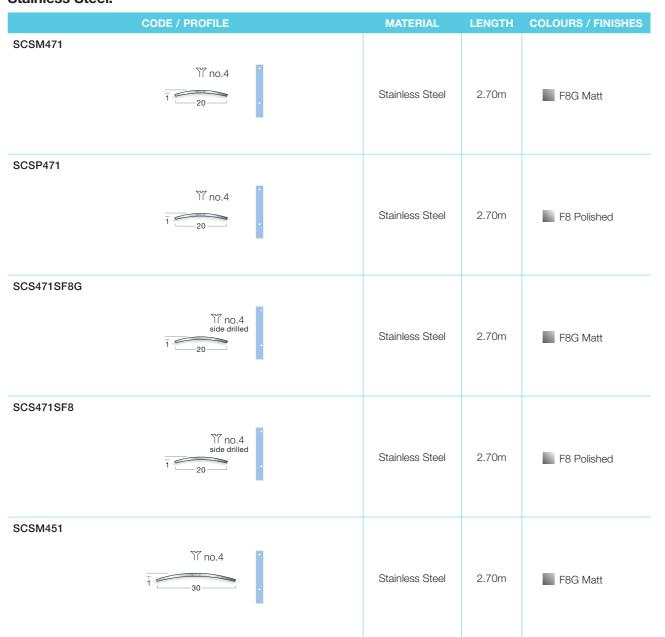
Pre-drilled with offset

countersunk holes.

Pre-drilled with central countersunk holes.

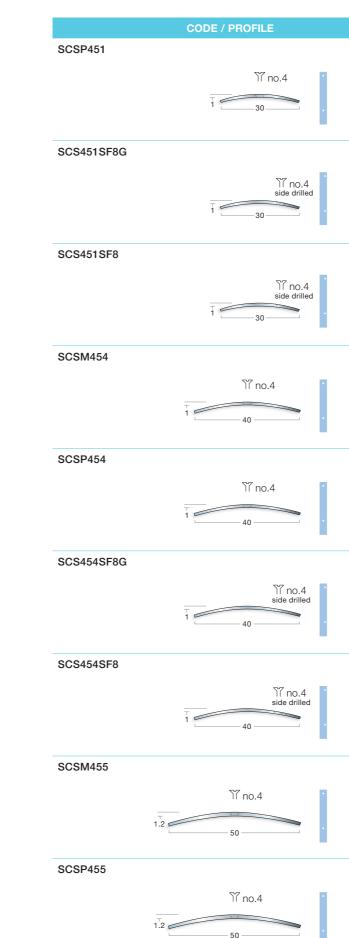


Stainless Steel:



Dimensions shown are nominal. Illustrations are 70% size in mm. Products subject to minor design alterations without notice.

Cover Strips



Visit: www.gradus.com to download: Cleaning & Maintenance, Installation Guidelines and Health & Safety Data Sheets.

MATERIAL	LENGTH	COLOURS / FINISHES
Stainless Steel	2.70m	F8 Polished
Stainless Steel	2.70m	F8G Matt
Stainless Steel	2.70m	F8 Polished
Stainless Steel	2.70m	F8G Matt
Stainless Steel	2.70m	F8 Polished
Stainless Steel	2.70m	F8G Matt
Stainless Steel	2.70m	F8 Polished
Stainless Steel	2.70m	F8G Matt
Stainless Steel	2.70m	F8 Polished

Cover Strips

CODE / PROFILE	MATERIAL	LENGTH	COLOURS / FINISHES
SCSM474	Stainless Steel	2.70m	F8G Matt
SCS474SF8G	Stainless Steel	2.70m	F8G Matt
SCSM475	Stainless Steel	2.70m	F8G Matt
SCS475SF8G	Stainless Steel	2.70m	F8G Matt

Brass:

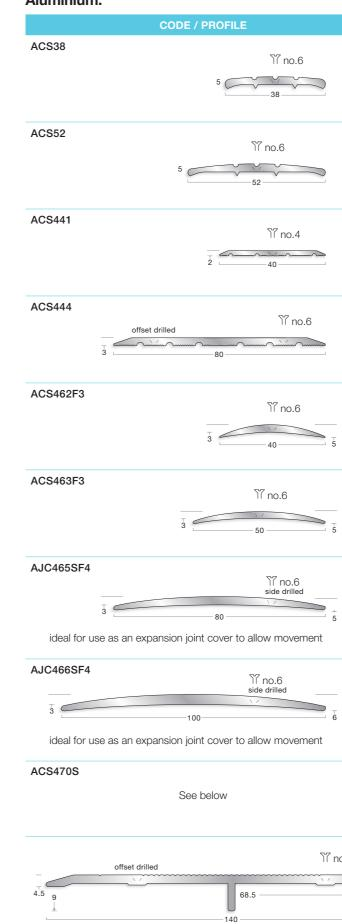
45



Dimensions shown are nominal. Illustrations are 70% size in mm. Products subject to minor design alterations without notice.

Cover Strips

Aluminium:



	MATERIAL	LENGTH	COLOURS / FINISHES
	Aluminium	2.50m 2.75m	Mill Finish
	Aluminium	2.50m 2.75m	Mill Finish
	Aluminium	2.70m	F3 Polished F4 Silver Anodised
	Aluminium	2.70m	F3 Polished F4 Silver Anodised
	Aluminium	2.70m	F3 Polished
	Aluminium	2.70m	F3 Polished
	Aluminium	2.70m	F4 Silver Anodised
	Aluminium	2.70m	F4 Silver Anodised
	Aluminium	3.00m	F3 Polished F4 Silver Anodised
10.6			

Skirting & Coving

Our skirting & cove formers provide a neat, clean and safe solution for junctions where the floor meets the wall. Gradus profiles are the perfect complement for any LVT and other types of modular floorcoverings such as woods, ceramics and carpet tile.

Below are a variety of considerations to help ensure that you select the appropriate skirting or coving profile for the job at hand.

What to consider when selecting a Skirting or Coving?

- The type of environment?
- The type of floorcovering(s) and the thickness of these?
- Is there a requirement for the floorcovering to continue up the wall?
- Any additional functionality requirements such as concealing cables?
- Number of end caps, junctions, external or internal corners and any other accessories required?
 - Is "wall-to-floor expansion" necessary?
 - What specific look are you intending to achieve?
- Does the skirting ideally need to sit on top of the floorcovering?
 - Is there a particular colour or finish required?

Colour	Availability
---------------	--------------

		MAS90 Range	MAS95 Range	MAS97 Range	MSS790 Range	CVA870IW
	F4 Silver Anodised Aluminium					•
6	Silver Anodised Aluminium	•	•	•		
Metals	F6 Bronze Anodised Aluminium					•
2	F9 Sand Anodised Aluminium					•
	Satin Stainless Steel				•	


Please note: Due to the limitations of the printing process, colours within this catalogue should not be relied upon for colour matching. An accurate colour match can only be achieved by requesting the relevant product sample(s) from Gradus Technical Support on 01625 428922.

Skirting & Coving
MAS90 Aluminium Skirtings
MSS790 Stainless Steel Skirtings
MAS95 Interlocking Aluminium Skirtings
MAS97 Interlocking Aluminium Skirting
Aluminium Cove Formers

Gradus MAS90/10SF metal skirting installed with LVT.

48 49 50

51 52



MAS90 Aluminium Skirtings

MSS790 Stainless Steel Skirtings



These silver anodised aluminium profiles create a modern hi-tech finish and are designed to sit on top of floorcoverings. The capped toe design makes them a great solution for hiding wall-to-floor expansion gaps.

A selection of metal accessories including end caps, junctions and corners are also available for our MAS90 profiles, all supplied in a silver anodised finish to ensure neat and tidy finishing on site.

MAS90 profiles are fixed to the wall using appropriate adhesive.



* Note: Additional finishes are available on request subject to minimum quantities and lead times.

All accessories are supplied in packs of 4 except for End Caps which are supplied as 4 sets of 2 (one left hand and one right hand).

Featuring a stainless steel satin finish, this range is ideal for use in areas where a modern hi-tech finish is required. Designed to sit on top of a variety of floorcoverings, the capped toe design allows wall-to-floor expansion gaps to be hidden.

A choice of metal accessories including end caps, junctions and corners are also available in a satin finish for a consistent look.

MSS790 profiles are fixed to the wall using appropriate adhesive.

PS	JUNCTION	EXTERNAL CORNER	INTERNAL CORNER
ИPS	MSS790/6MGS	MSS790/6MES	MSS790/M6IS
ИPS	MSS790/8MGS	MSS790/8MES	MSS790/M8IS

Caps which are supplied as 4 sets of 2 (one left hand and one right hand).

mm. Products subject to minor design alterations without notice.

MAS95 Interlocking Aluminium Skirtings

Ideal for use in areas where a modern finish is required, these silver anodised aluminium profiles feature interlocking aluminium brackets and are suitable for most types of modular floorcoverings including LVT, carpet tile, wood, wood laminate and ceramic tiles. The design allows low voltage cables for computers or telephones to be concealed behind the skirting profile and out of view for a clean look.

We offer a variety of accessories such as end caps, junctions and corners in a silver finish PVC-u to co-ordinate with our MAS95 profiles. MAS95 profiles are fixed to the wall using screw fixings.

CODE / PROFILE	FINISHES	LENGTH	END CAPS	JUNCTION	EXTERNAL CORNER	INTERNAL CORNER
MAS95/7SF	Silver Anodised Aluminium with interlocking aluminium fixing brackets	2.00m *	MAS95/7P	MAS95/7G	MAS95/7E	MAS95/7I
MAS95/10SF	Silver Anodised Aluminium with interlocking aluminium fixing brackets	2.00m *	MAS95/10P	MAS95/10G	MAS95/10E	MAS95/10I

(#?)

All accessories are supplied in packs of 4 except for End Caps which are supplied as 4 sets of 2 (one left hand and one right hand).

Dimensions shown are nominal. Illustrations are 70% size in mm. Products subject to minor design alterations without notice.

MAS97 Interlocking Aluminium Skirting



Suitable for use in areas where a modern finish is required, the MAS97 range features a silver anodised aluminium finish to complement a range of modular floorcoverings including LVT, carpet tiles, wood, wood laminate and ceramic tiles. Designed with interlocking aluminium brackets, these profiles are ideal for use within applications where low voltage cables for computers or telephones need to be concealed. We offer a variety of accessories such as end caps, junctions and corners in a silver finish PVC-u to co-ordinate with this range of profiles.

CODE / PROFILE FINISHES LENGTH END CA MAS97/8SF -22.5-----Silver Anodised Aluminium with MAS97/3 2.00m * interlocking aluminium fixing brackets

* Note: 3 fixing brackets supplied per length.

All accessories are supplied in packs of 4 except for End Caps which are supplied as 4 sets of 2 (one left hand and one right hand)

Dimensions shown are nominal. Illustrations are 70% size in mm. Products subject to minor design alterations without notice.

51

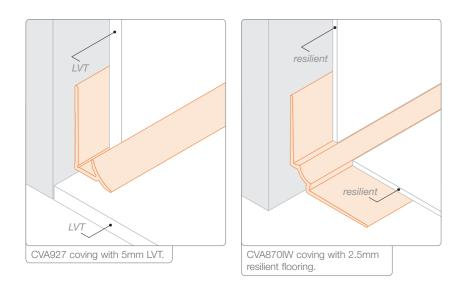
- MAS97 profiles are fixed to the wall using screw fixings.

APS	JUNCTION	EXTERNAL CORNER	INTERNAL CORNER
/8P	MAS97/8G	MAS97/8E	MAS97/8I

Visit us online at www.gradus.com where you can...

Aluminium Cove Formers

Aluminium Cove Formers are perfect for use with LVT as they allow the flooring material to be coved up the wall to create a neat finish where the two meet. Our Aluminium Cove Formers are supplied in two profile designs featuring several anodised finishes, ideal for use within premium environments.

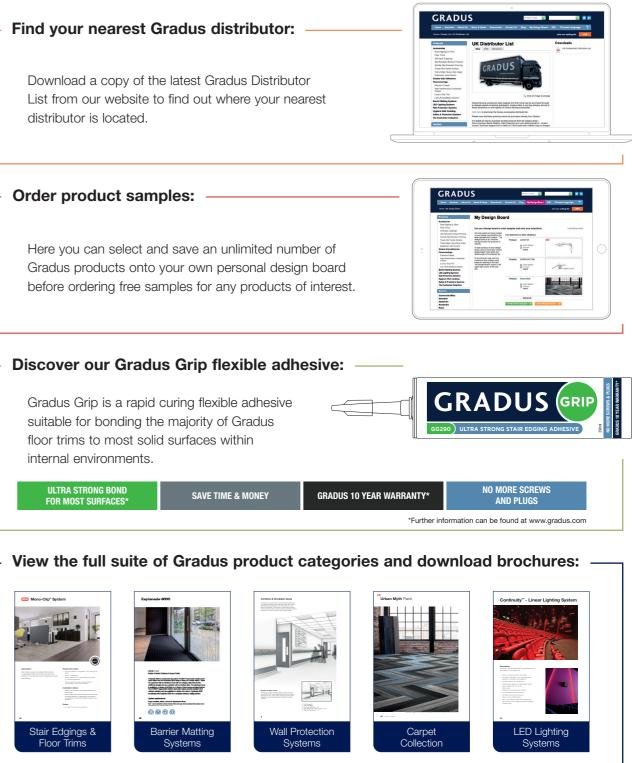


CODE / PROFILE	MATERIAL	LENGTH	COLOURS / FINISHES
CVA927	Aluminium	2.50m	F4 Silver Anodised
CVA870IW	Aluminium	2.50m	 F4 Silver Anodised F6 Bronze Anodised F9 Sand Anodised

Dimensions shown are nominal. Illustrations are 70% size in mm. Products subject to minor design alterations without notice.

distributor is located.

ULTRA STRONG BOND FOR MOST SURFACES* SAVE TIME & MONEY



Don't forget to check us out on Social Media:



in Keep up to date with us on LinkedIn – graduslimited

GRADUS

Gradus Ltd Park Green Macclesfield Cheshire SK11 7LZ For enquiries outside the UK and Eire contact Gradus International on +44 (0)1625 613780

Gradus International England Tel +44 (0) 1625 613780 Tel: (+65) 6734 5933

Gradus Far East Singapore

call: 01625 428922 gradus.com