





## Contents

Modern Bathroom Design	6
ACO ShowerDrain C Line	11
ACO Shower Gullies	21
ACO ShowerDrain C Line Product Information	29
ACO Shower Gullies Product Information	35

## Modern Bathroom Design

Wetrooms create a barrier free shower environment that removes the restrictions imposed by conventional products, creating a minimalist approach to design, generating space and allowing freedom of movement.

Wetroom drainage provides the ideal solution to complement modern bathroom design where stylish appearance and efficient function are pre-requisites.

ACO wetroom drainage systems achieve the perfect combination of luxury, style and durability.











#### ACO ShowerDrain C Line

The ACO ShowerDrain C Line series is characterised by modern design, perfect functionality and high flow capacity.

The stainless steel system is available in a wide range of lengths, to accommodate varying wetroom sizes and each channel comes complete with a choice of grating finishes that work harmoniously with any style of bathroom.

Top quality materials, perfect finishing and outstanding design guarantee that the water in your bathroom flows where you want to, now and a long time into the future.





















#### **ACO Shower Gullies**

Stainless steel ACO Shower Gully systems are characterised by compact and attractive design and are ideal for applications where high flow capacity is a key factor.

A wide selection of high quality electro-polished stainless steel grating designs are available to match the desired ambience and design effects of your bathroom.

The range provides an ideal drainage solution that complements modern bathroom design, where efficient function and stylish appearance are prerequisites.

















# ACO ShowerDrain C Line Product Information

## ACO ShowerDrain C Line with Wave grating




PRODUCT CODE	LENGTH (MM)	DEPTH (MM)	WEIGHT (KG)
404484	585	92	2.43
404485	685	92	2.63
404486	785	92	2.93
404487	885	92	3.23
404488	985	92	3.53
404490	1185	92	4.13



PRODUCT CODE	LENGTH (MM)	DEPTH (MM)	WEIGHT (KG)
404492	585	92	2.43
404493	685	92	2.63
404494	785	92	2.93
404495	885	92	3.23
404496	985	92	3.53
404498	1185	92	4.13

## ACO ShowerDrain C Line with Slot grating



PRODUCT CODE	LENGTH (MM)	DEPTH (MM)	WEIGHT (KG)
403798	585	92	2.43
403799	685	92	2.63
403800	785	92	2.93
403801	885	92	3.23
403802	985	92	3.53
403804	1185	92	4.13



PRODUCT CODE	LENGTH (MM)	DEPTH (MM)	WEIGHT (KG)
408651	585	92	3.27
408652	685	92	3.53
408653	785	92	4.25
408654	885	92	4.48
408655	985	92	4.7
408657	1185	92	5.49



# ACO Shower Gullies Product Information

## Quadrato grating



PRODUCT CODE	WEIGHT (KG)
104039	0.30

## Wave grating



PRODUCT CODE	WEIGHT (KG)
104040	0.30

## Mondo grating



PRODUCT CODE	WEIGHT (KG)
104041	0.30

## Wellness grating



PRODUCT CODE	WEIGHT (KG)
104043	0.30

## Classic grating



PRODUCT CODE WEIGHT (KG)
104044 0.30

## Arco grating



PRODUCT CODE	WEIGHT (KG)
104045	0.30

Perforated square grating



PRODUCT CODE WEIGHT (KG)
401183 0.30

Textured slip resistant square grating



PRODUCT CODE WEIGHT (KG)
104047 0.30

## Shower Gully Bodies



PRODUCT CODE	DESCRIPTION	FLOW RATE (L/S)	WEIGHT (KG)
405821	50mm ADJ Horizontal Outlet	1.2	1.30
405817	50mm ADJ Vertical Outlet	1.2	2.10
405854	110mm TELE Vertical Outlet	1.2	1.00
402725	Grating Bezel Extension	-	0.30

PRODUCT CODE	DESCRIPTION	WEIGHT (KG)
91092	2" Multifit straight connector	0.01
91094	2" Multifit 90° bend	0.01
90561	Replacement screws	0.005
NM3562	Replacement lifting tool	0.05

#### Shower Gullies accessories

PRODUCT CODE	DESCRIPTION	WEIGHT (KG)	
91092	2" Multifit straight connector	0.01	
91094	2" Multifit 90° bend	0.01	
91093	2"/1.5" Multifit reducer	0.01	

Notes		