eurocell











EXCLUSIVE TRADE DEALS AVAILABLE

Ask in branch for more details

kyube

STANLEY.





coastline







OUTDOOR LIVING & GARDEN ROOMS

PRODUCT RANGE

EXTERNAL CLADDING	4
DECKING RANGE	18
FENCING RANGE	34
BALUSTRADE & RAILING	44
GARDEN ROOM RANGE	54
PERGOLA RANGE	70
VERANDA RANGE	72
TOOLS	74
SEALANTS & FIXINGS	84



























ee onsite delivery on orders over the min. spend - Longer lead times apply to made-to-order items. Applies to mainland UK only and excludes Northern Ireland & Northern Scotland.





A wide range of external and internal low-maintenance composite and PVC-U cladding systems that are easy to fit.

- Lightweight composite
 cladding
 Weatherproof lightweight
 composite cladding that's easy
 to install. For more information,
 see page 6.
- Shiplap cladding
 Refresh tired brickwork or
 timber cladding with our range
 of low-maintenance PVC-U
 shiplap cladding. For more
 information, see page 12.
- Composite Cladding
 This composite range is both modern and low maintenance.
 With a flat panel and slatted effect there are designs to suit every project.

DON'T FORGET TO ADD OUR CLADDING TAPE TO YOUR ORDER TO PROTECT THE JOISTS. THIS ALSO GIVES A LONGER LIFE TO YOUR CLADDING PROJECT.





COASTLINE EXTERNAL CLADDING





	Cladding	Aluminium Components												
COLOUR AVAILABILITY See table for colour codes and availability	CL 200	CI 001BK Starter bar	CL 002BK Head trim	CL 003 Wdw head trim	CL 004 End closer	CL 005 Ext corner	CL 006 Int corner	CL 007 Butt joint	CL 008 Reveal trim	CL 009 Reveal trim	CL 023 External closer	CL 025 Internal closer	CL 026 Head closer	CL 014 Dormer trim
GY1 Anthracite Grey	•	х	Х	•	•	•	•	•	•	•	•	•	•	•
PB Pigeon Blue	•	х	Х	•	•	•	•	•	•	•	•	•	•	•
GY3 Moondust Grey	•	х	Х	•	•	•	•	•	•	•	•	•	•	•
TP Taupe	•	х	Х	•	•	•	•	•	•	•	•	•	•	•
SG Soft Green	•	х	Х	•	•	•	•	•	•	•	•	•	•	•
OW Oyster	•	х	Х	•	•	•	•	•	•	•	•	•	•	•
BK Black	Х	•	•	Χ	Х	Х	Х	Х	Х	Х	Х	Х	Х	Х

ACCESSORIES




























INSTALLATION GUIDES AVAILABLE ONLINE!

Colour options: See table (left) for colour availability and add corresponding code to component code

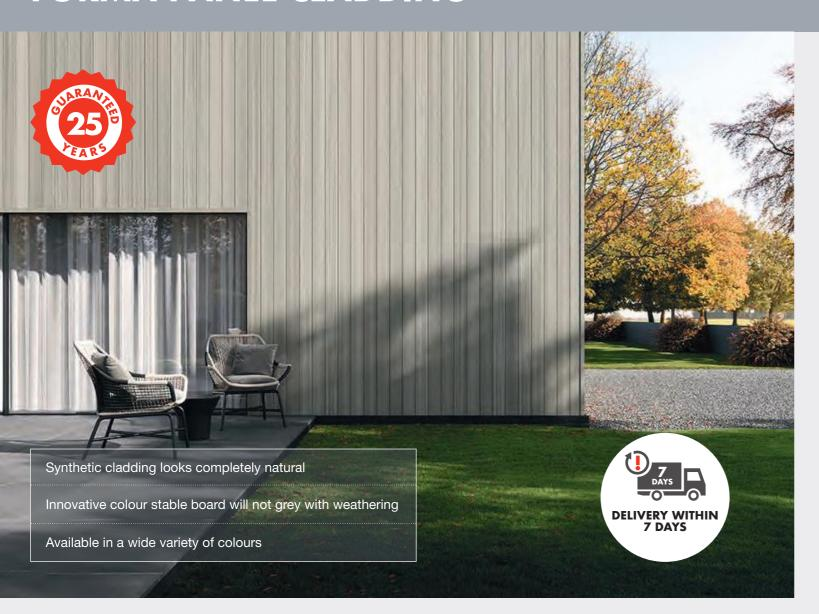
-6

KEY

Available

x Not available

FORMA PANEL CLADDING



This synthetic cladding looks completely natural without any of the drawbacks of 100% timber cladding products.

This innovative colour stable board will not grey with weathering and keeps its vibrant colour year after year making it ideal for hard-to-maintain applications such as full building coverings. Available in a wide variety of colours this contemporary smooth finished cladding board is a sustainable solution to tired timber cladding and fascia. Installation guides available Online!

Matching forma decking available - go to page 26.





Cladding board

Size: 13 x 142 x 3600mm Face size 134mm

Code	Description	Qty
ECO3600	Composite Cladding Board	1

Colour options:

AR Argent, FL Flint, HA Havana, MD Midnight, SB Silver Birch, SO Spiced Oak



Finishing board

Size: 80 x 15 x 3600mm Face size 134mm

Code	Description	Qty
ECO8015	Finishing Board	1

Colour options:

AR Argent, FL Flint, HA Havana, MD Midnight, SB Silver Birch, SO Spiced Oak



Angled trim

ize: 40 x 40 x 3000mn

Code	Description	Qty
ECO18	Angled Trim	1

Colour options:

AR Argent, FL Flint, HA Havana, MD Midnight, SB Silver Birch, SO Spiced Oak



External corner trim

Size: 58 x 58 x 3600mm

Code	Description	Qty
ECO5858	External Corner Trim	1

Colour options:

AR Argent, FL Flint, HA Havana, MD Midnight, SB Silver Birch, SO Spiced Oak



F Shape trim

Size: 47 x 46 x 3600m

Code	Description	Qty	
ECO4746	F Shape Trim	1	

Colour options:

AR Argent, FL Flint, HA Havana, MD Midnight, SB Silver Birch, SO Spiced Oak



Internal corner trim

Size: 72 x 72 x 3600mm

Code	Description	Qty
FC07272	Internal Corner Trim	1

Colour options:

AR Argent, FL Flint, HA Havana, MD Midnight, SB Silver Birch, SO Spiced Oak



Joint trim

Size: 79 x 24 x 3600mm

Code	Description	Qty
ECO7924	Joint Trim	1

Colour options:

AR Argent, FL Flint, HA Havana, MD Midnight, SB Silver Birch, SO Spiced Oak

 $^{\circ}$ 8

FORMA SLATTED CLADDING



Forma slatted cladding takes inspiration from natural western red cedar.

This stunning material from the capped Forma® range looks as impressive as natural wood cladding with no need to paint, stain or oil.

Forma cladding products come with a 25-year warranty.

Environmentally conscious design using 95% ethically sourced materials. Does not rot, warp or splinter. Easy installation system with invisible fixings.

Installation guides available Online!

FORMA EXTERNAL SLATTED CLADDING COLOURS AVAILABILITY









Slatted cladding board

Code	Description		Qty
ECOSLAT25SO	Spiced Oak Composite Slatted Cladding Board 2500mm	New	1
ECOSLATSO	Spiced Oak Composite Slatted Cladding Board 3600mm		1
ECOSLAT25MD	Midnight Composite Slatted Cladding Board 2500mm	New	1
ECOSLATMD	Midnight Composite Slatted Cladding Board 3600mm		1
ECOSLAT25SB	Silver Birch Composite Slatted Cladding Board 2500mm	New	1
ECOSLATSB	Silver Birch Composite Slatted Cladding Board 3600mm		1



Slatted cladding corner trim

Code	Description	Qty
ECOSLATSOCT	Spiced Oak Composite Slatted Cladding Corner Trim 3600mm	1
ECOSLATMDCT	Midnight Composite Slatted Cladding Corner Trim 3600mm	1
ECOSLATSBCT	Silver Birch Composite Slatted Cladding Corner Trim 3600mm	1



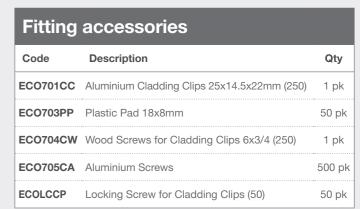
Slatted cladding end trim

Code	Description	Qty
ECOSLATSOET	Spiced Oak Composite Slatted Cladding End Trim 3600mm	1
ECOSLATMDET	Midnight Composite Slatted Cladding End Trim 3600mm	1
ECOSLATSBET	Silver Birch Composite Slatted Cladding End Trim 3600mm	1



Starter bar

Code	Description	Qty
ECO702SB	Aluminium Cladding Starter Bar	1



— 10 11 —

SHIPLAP EXTERNAL CLADDING



Shiplap cladding

Eurocell PVC-U cladding provides an attractive, low-maintenance, weather-resistant solution for replacing rotten timber cladding, concealing problem areas of brickwork or adding an interesting new feature to a property.

Available in shiplap or open-V styles, our cladding is designed for easy installation with a simple clip-together fitting system. Our range of colours and realistic

woodgrain finishes means you can create a truly unique appearance, whether you want a rustic timber-effect or a crisp contemporary white finish.

The colours available are exactly matched with Eurocell windows, doors and roofline products for a consistent look across any home.

SHIPLAP CLADDING TRIMS



COLOUR	С	laddir	ng			Trim			Ви	ıtt joir	nts
AVAILABILITY See table for colour codes and availability	SC 125	SC 150	OV 100	ST 125	ET 125	AT 125	DT 125	JT 125	BJ 100	BJ 125	BJ 150
WH White	•	•	•	•	•	•	•	•	•	•	•
RO Rosewood	•	•	•	х	•	•	•	•	•	•	•
WY Black Ash	•	Х	Х	Х	•	•	•	•	Х	•	Х
B Brown	Х	Х	Х	•	Х	Х	Х	Х	Х	Х	Х
CO Caramel	Х	Х	Х	•	Х	Х	Х	Х	Х	Х	Х
WLO1 Irish Oak	Х	•	Х	Х	•	•	•	Х	Х	Х	•
GY1 Anthracite Grey	•	•	•	Х	•	•	•	•	•	•	•
WO Golden Oak	Х	•	•	Х	X	х	Х	х	х	Х	•
KEY • Available x N	lot av	ailable)			odes utt joir)F		

SHIPLAP CLADDING







SHIPLAP CLADDING TRIMS













TUDOR BOARDS



TUDOR BOARD COLOURS AVAILABILITY



Tudor Boards				
Code	Size (mm)	Qty		
1003WS	100 x 20 x 3030	EACH		
1504.2WS	150 x 25 x 4200	EACH		
1754.2WS	175 x 25 x 4200	EACH		
2004.2WS	200 x 25 x 4200	EACH		
Colour options: AG Anthracite Grey / BLK Black Tudor GO Gold Oak Tudor / RW Rosewood Tudor				





Spear & Jackson Predator UPVC Saw

A fine cutting saw for UPVC and hard plastics



Our range of Predator hardpoint saws have been specifically developed to meet the needs of even the most demanding professionals.

Our Predator saws are heat-treated using the latest technology to ensure outstanding durability and performance.

- Fast cut smooth, clean cutting action
- Rigid blade minimises whip and vibration
- Ideal for cutting UPVC sills, trims, and pipes
- Suregrip soft feel ergonomic grip and finger guide for improved accuracy, with a 45/90° angle guide
- 20" harden and tempered carbon steel blade
- 14 PPI Hardpoint teeth



TUDOR BOARD ACCESSORIES





Tudor board pegs & drilling template Code Colour Qty AGPEGWS Anthracite Grey 64 BLKPEGWS Black Tudor 64 GOPEGWS Gold Oak Tudor 64 RWPEGWS Rosewood Tudor 64 TEMPLATETEWS N/A -



Touch up pens 50ml				
Code	Colour	Qty		
BLKTOUCHUPWS	Black	1		
RWTOUCHUPWS	Rosewood	1		
GOTOUCHUPWS	Golden Oak	1		
AGTOUCHUPWS	Anthracite Grey	1		



GET A TRADE ACCOUNT TODAY ASK IN BRANCH FOR MORE DETAILS













DEDICATED ACCOUNT MANAGER

EXCLUSIVE TRADE ACCOUNT PRICING

ONLINE TRADE ACCOUNT



AVAILABLE COLOURS

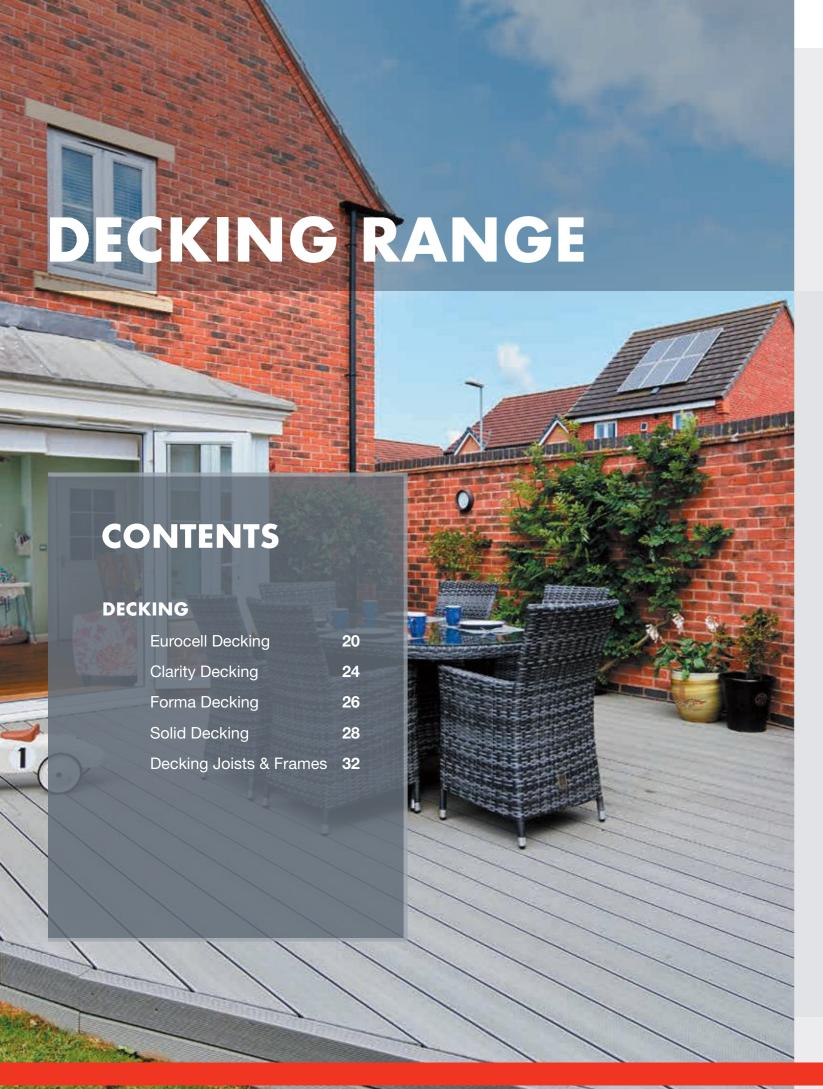






CHARCOAL


GRAPHITE



- **Eurocell** woodgrain and groove decking is perfect for gardens, patios, pool areas and holiday homes.
- Clarity composite decking is a beautiful low maintenance alternative to timber with no need to paint, stain or seal.
- Forma co-extrusion technology offering durability, UV stability and scratch and stain resistance. A longerlasting affordable decking option.
- Solid decking offers a premium composite board for your lowmaintenance garden. Offering 2 different ranges to suit every budget. Solid decking is the high-end quality board with a 25-year guarantee.
- Decking joists and frames a range of plastic joists and posts provide a simple, easy-to-install timber free sub-structure for all composite decking projects.



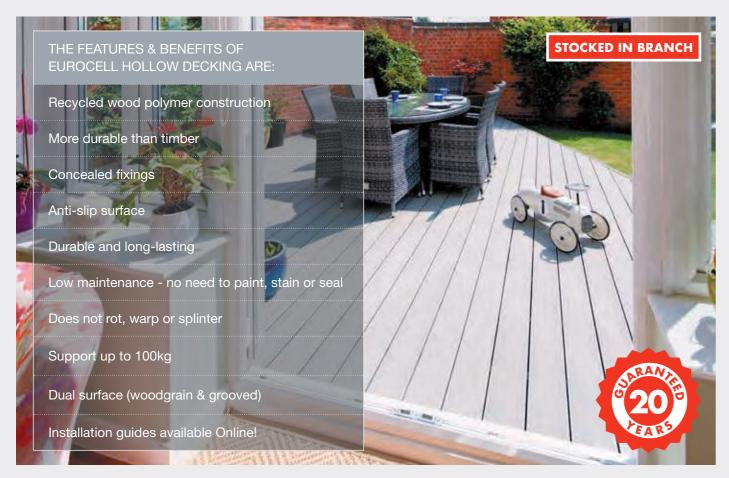







DON'T FORGET TO ADD DECKING TAPE TO YOUR ORDER, THIS TAPE PROTECTS YOUR JOISTS AS WELL AS GIVING EXTRA PROTECTION TO YOUR DECKING BOARDS.

EUROCELL COMPOSITE DECKING



EUROCELL EMBOSSED RANGE OF HOLLOW DECKING



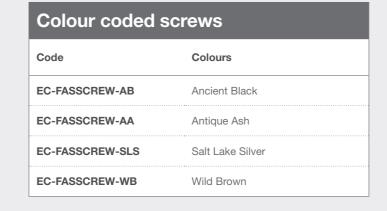
Hollow woodgrain & groove decking Size: 25 x 148 x 3600mm				
Code	Colour			
EC-DECK-AB	Ancient Black			
EC-DECK-AA	Antique Ash			
EC-DECK-SLS	Salt Lake Silver			
EC-DECK-WB	Wild Brown			

trims Size: 150 x 15 x 3600mm				
Code	Colour			
EC-FASCIA-AB	Ancient Black			
EC-FASCIA-AA	Antique Ash			
EC-FASCIA-SLS	Salt Lake Silver			
EC-FASCIA-WB	Wild Brown			





Edging trim Size: 42 x 42 x 3660mm		
Code	Colour	
EC-EDGETRIM-AB	Ancient Black	
EC-EDGETRIM-AA	Antique Ash	
EC-EDGETRIM-SLS	Salt Lake Silver	
EC-EDGETRIM-WB	Wild Brown	



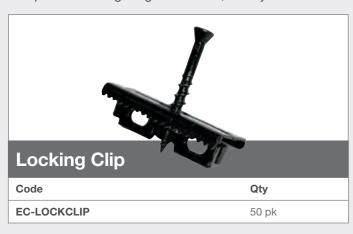


Size: 145 x 25 x 3660mm		
Code - WOODGRAIN	Colour	
C-STEPNOSE-AB-WG	Ancient Black	
C-STEPNOSE-AA-WG	Antique Ash	
C-STEPNOSE-SLS-WG	Salt Lake Silver	
C-STEPNOSE-WB-WG	Wild Brown	
Code - GROOVED	Colour	
C-STEPNOSE-AB-GR	Ancient Black	
C-STEPNOSE-AA-GR	Antique Ash	
C-STEPNOSE-SLS-GR	Salt Lake Silver	
C-STEPNOSE-WB-GR	Wild Brown	

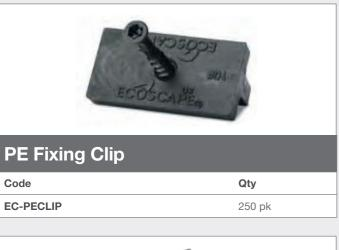
-20

HOLLOW DECKING ACCESSORIES

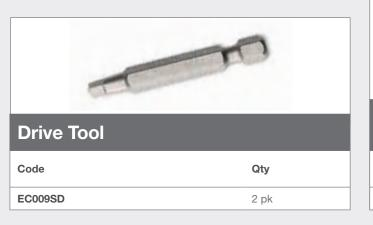
All decking accessories can be used across all hollow composite decking ranges: Eurocell, Clarity and Forma.
















Smart Counters	ink Bit
Code	Qty
CONSE	Each



Replacement Bits			
Code	Qty		
ECO09RB	Each*		

*x5 in pack shown in image



CLARITY COMPOSITE DECKING




CLARITY RANGE OF HOLLOW DECKING


Clarity composite decking is a beautiful low maintenance accompaniment to any outdoor project. alternative to timber with no need to paint, stain or seal. This 95% recycled board brings all of the benefits of a synthetic product without any of the nasty plasticassociated drawbacks. The unique contemporary grooved finish generates clean lines and is the perfect

The purposefully designed surface texture of the boards generate an exceptional anti-slip rating making it an ideal surface for those with a safety-conscious mind.

Installation guides available Online!








Code	Description	Size (mm)
ECO05BAS	Ash Deck Board	150 x 25 x 3000
ECO05BAT	Autumn Deck Board	150 x 25 x 3000
ECO05BAC	Charcoal Deck Board	150 x 25 x 3000
ECO05BAG	Graphite Deck Board	150 x 25 x 3000
ECO05BAW	Walnut Deck Board	150 x 25 x 3000
ECO05CAS	Ash Deck Board	150 x 25 x 4800
ECO05CAT	Autumn Deck Board	150 x 25 x 4800
ECO05CC	Charcoal Deck Board	150 x 25 x 4800
ECO05CG	Graphite Deck Board	150 x 25 x 4800
ECO05CAW	Walnut Deck Board	150 x 25 x 4800



Clarity decking trims

Code	Description
ECO06AS3	Ash Angle Trim
ECO06AT3	Autumn Angle Trim
ECO06AC3	Charcoal Angle Trim
ECO06AG3	Graphite Angle Trim
ECO06AW3	Walnut Angle Trim



Colour coded screws

Code	Colours
ECO09CSAS	Ash
ECO09CSA	Autumn
ECO09CSC	Charcoal
ECO09CSG	Graphite
ECO09CSW	Walnut



Clarity decking - edge board narrow

Code	Description
ECO007SAS3	Ash Solid Edge Board
ECO007SA3	Autumn Solid Edge Board
ECO007SC3	Charcoal Solid Edge Board
EC0007SG3	Graphite Solid Edge Board
ECO007SW3	Walnut Solid Edge Board

Clarity decking - edge board wide

Code	Description
ECO007SAS3W	Ash Solid Edge Board
ECO007SA3W	Autumn Solid Edge Board
ECO007SC3W	Charcoal Solid Edge Board
ECO007SG3W	Graphite Solid Edge Board
ECO007SW3W	Walnut Solid Edge Board




Clarity decking - flat trim

Code	Description
ECO15015AS3	Ash Flat Trim
ECO15015AT3	Autumn Flat Trim
ECO15015CL3	Charcoal Flat Trim
ECO15015G3	Graphite Flat Trim
ECO15015W3	Walnut Flat Trim

— 24 25 —

FORMA COMPOSITE DECKING




FORMA RANGE OF HOLLOW DECKING

Forma boards are made up of 52% reclaimed wood fibres, 43% recycled plastic and 5% bonding agent. Forma uses advanced co-extrusion technology which generates an externally durable outer layer, so the board has a dual surface finish with a woodgrain pattern on one side and a wide groove pattern on the reverse. With 1mm HDPE capping the Forma composite decking

board is extremely durable, this durable capping also will not absorb tough staining liquids such as oils, wine and dyes. If you would like to use your decking for entertaining, you can be confident that your decking will withstand heavy use as Forma was originally designed for use in commercial areas such as hotels and restaurants. Installation guides available Online!

FORMA DECKING COLOURS AVAILABILITY ARGENT HAVANA FLINT MIDNIGHT SILVER BIRCH SPICED OAK



Decking board - Forma

Description	Size (mm)
Argent Deck Board	150 x 25 x 3000
Flint Deck Board	150 x 25 x 3000
Havana Deck Board	150 x 25 x 3000
Midnight Deck Board	150 x 25 x 3000
Silver Birch Deck Board	150 x 25 x 3000
Spiced Oak Deck Board	150 x 25 x 3000
Argent Deck Board	150 x 25 x 4800
Flint Deck Board	150 x 25 x 4800
Havana Deck Board	150 x 25 x 4800
Midnight Deck Board	150 x 25 x 4800
Silver Birch Deck Board	150 x 25 x 4800
Spiced Oak Deck Board	150 x 25 x 4800
	Argent Deck Board Flint Deck Board Havana Deck Board Midnight Deck Board Silver Birch Deck Board Spiced Oak Deck Board Argent Deck Board Flint Deck Board Havana Deck Board Midnight Deck Board Silver Birch Deck Board



Flat trim - Forma Size: 150 x 10 x 3000mm

Code	Description
ECO17AR3	Argent Composite Trim
ECO17FL3	Flint Composite Trim
ECO17HA3	Havana Composite Trim
ECO17MD3	Midnight Composite Trim
ECO17SB3	Silver Birch Composite Trim
EC017S03	Spiced Oak Composite Trim



Angle trim - Forma

Code	Description
ECO18AR3	Argent Trim, Angled
ECO18FL3	Flint Trim, Angled
ECO18HA3	Havana Trim, Angled
ECO18MD3	Midnight Trim, Angled
ECO18SB3	Silver Birch Trim, Angled
EC018S03	Spiced Oak Trim, Angled

Colour coded screws

Code	Colours	Code	Colours
ECO09CSAR	Argent	ECO09CSMD	Midnight
ECO09CSFL	Flint	ECO09CSSB	Silver Birch
ECO09CSHA	Havana	ECO09CSSO	Spiced Oak



27 — **— 26**

SOLID DECKING



VOYAGE RANGE OF SOLID DECKING

Eurocell now offers a premium range of Solid decking in two decking styles. Solid composite decking is an environmentally friendly way to enjoy your garden all year round. Unlike plastic decking and hollow decking, composite solid decking offers a premium overall quality. The option of seamless installation with hidden fixings. All ranges come in both solid and grooved edges.

Voyage 2 board widths - 140 or 235 x 22mm x 3.66m lengths			
Code	Description	Colour	
VOYAGEDEK140KH	Voyage board 140 x 22 x 3660mm	Khaya	
VOYAGEDEK140SI	Voyage board 140 x 22 x 3660mm	Sierra	
VOYAGEDEK235KH	Voyage board 235 x 22 x 3660mm	Khaya	
VOYAGEDEK235SI	Voyage board 235 x 22 x 3660mm	Sierra	

Accessories		
Code	Description	
VOYAGEFAS285KH	Voyage fascia 140 x 3660 Khaya	
VOYAGEFAS285SI	Voyage fascia 140 x 3660 Sierra	
VOYAGEFASSCRKH	Voyage Fascia screws (150) Khaya	
VOYAGEFASSCRSI	Voyage Fascia screws (150) Sierra	
VOYAGEDEKPLGKH	Voyage Pro Plug Kit (150) Khaya	
VOYAGEDEKPLGSI	Voyage Pro Plug Kit (150) Sierra	
PRO PLUG	Pro Plug Tool	
DEKFAST	Deko fastening kit (150) Black	



Voyage MBC decking, designed with textured embossing for best in class traction.



Voyage mineral-based composite decking

Voyage decking has the industry's best strength-to-weight ratio and is made from a revolutionary mineral-based composite. Voyage features a fibre-like structure similar to wood that has unmatched strength while being nearly 35% lighter than traditional composites.



Easy to install with virtually no thermal



35% lighter than traditional composite decking



34% greater surface traction than other leading brands



Available in two widths; 140 mm and our exclusive




Exceptional stain and fade resistant cap material.

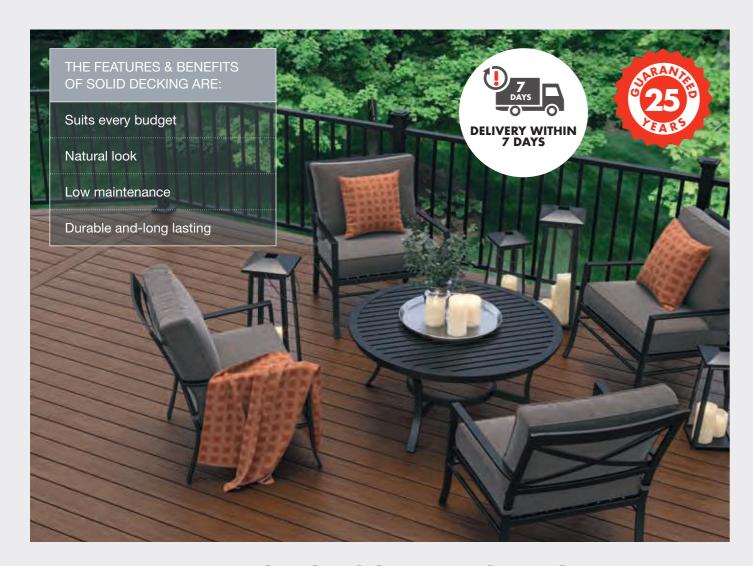


Ground and water contact installation warranty.

Visit eurocell.co.uk to discover the full range online



SOLID DECKING



TRAILHEAD RANGE OF SOLID DECKING

A WPC co-ex board offering 2 colours - Ridgeline and Pathway. It is the perfect combination of value and performance.

TRAILHEAD DECKING COLOURS AVAILABILITY



Trailhead 140 x 22mm x 3.66m lengths			
Code	Description	Colour	
TRAIL-GE-140PW	Trailhead Grooved Edge	Pathway	
TRAIL-GE-140RL	Trailhead Grooved Edge	Ridgeline	
TRAIL-SE-140PW	Trailhead Solid Edge	Pathway	
TRAIL-SE-140RL	Trailhead Solid Edge	Ridgeline	
TRAIL-PLUG-PW	Trailhead Pro Plug Kit (150)	Pathway	
TRAIL-PLUG-RL	Trailhead Pro Plug Kit (150)	Ridgeline	
PRO PLUG	Pro Plug Tool		
DEKFAST	Deko fastening kit (150)	Black	





Trailhead wood-based composite decking

Trailhead WPC decking is the perfect combination of value and performance but does not compromise on structural integrity. The natural grain design and scratch-resistant cap keeps Trailhead decking looking spectacular today, tomorrow and in the future.



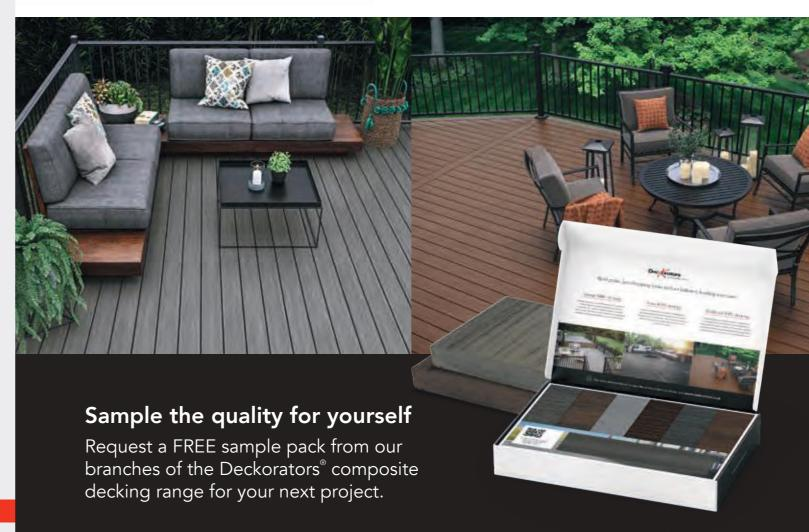
Maintenance-free with scratch resistant cap material




Available in two colours with grooved edge profiles



Deck board dimensions: 140 x 21 x 3660 mm



DECKING - JOIST & FRAMES



DECKING JOIST AND FRAMES


The Ecoscape UK range of plastic joists and posts provide a simple, easy-to-install timber-free sub-structure for all composite decking projects.

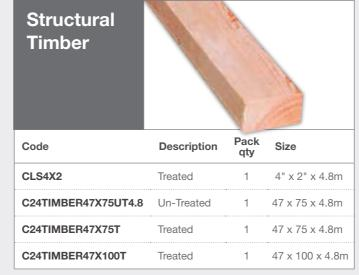
The plastic joists and posts are available in a range of sizes (see specification) and combine well with our other support systems.

These products are perfect for use in all conditions as they do not rot, split or warp. This ensures you end up with a stylish and durably sound investment.

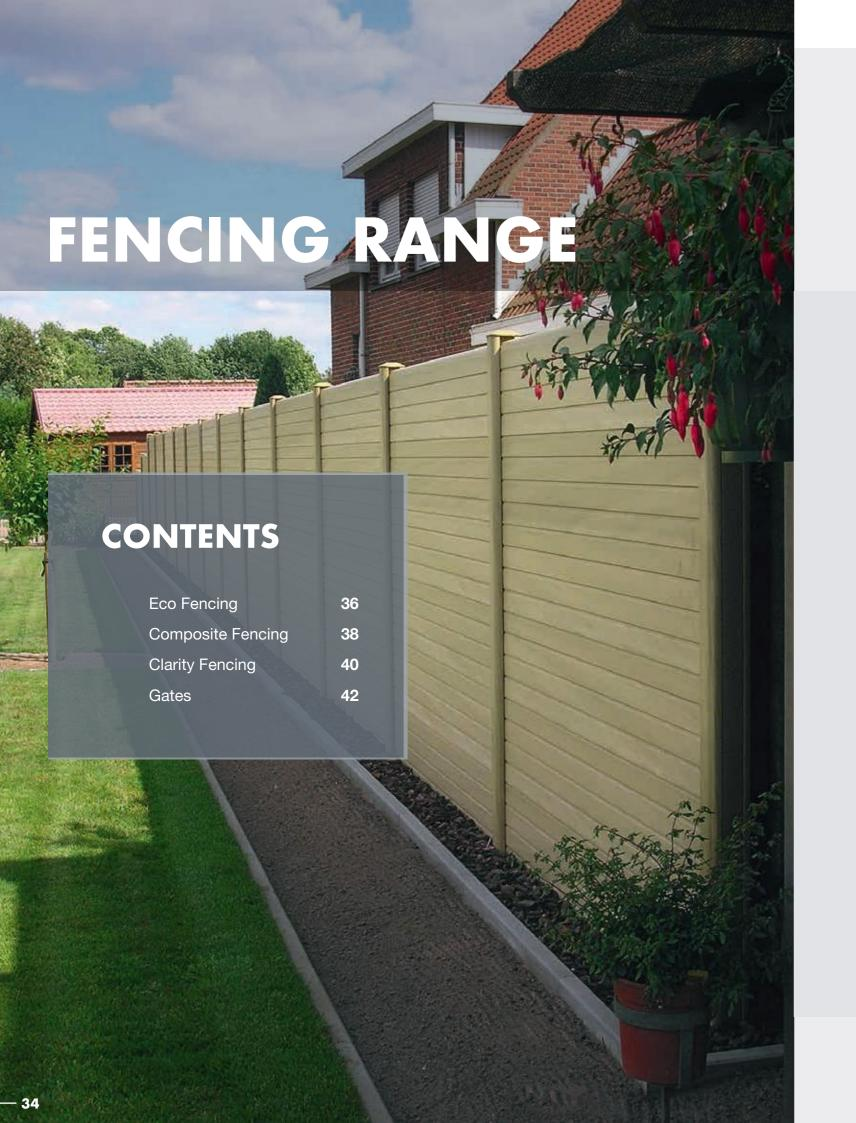








Decking tape			
Code	Description	Qty	
VS50PRO20BLK	50mm Joist protection Decktape 50mm x 20m	each	
VS82PRO20BLK	82mm Joist protection Decktape 82mm x 20m	each	
VS100PRO20BLK	100mm Joist protection Decktape 100mm x 20m	each	

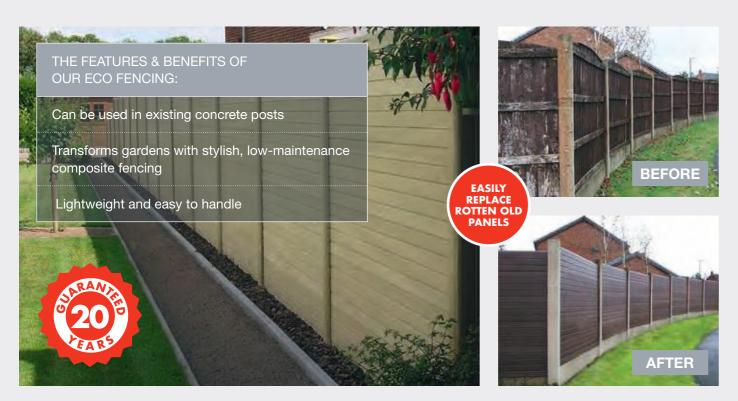


- Eco Fencing this PVC-U fencing's unique finish will add beauty and complements gardens for years to come.
- Composite Fencing with its modern, sleek look and simple tongue and groove fitting system that provides adaptability and is ideal for new or existing settings.
- Clarity Composite Fencing these incredibly light fencing panels are incredibly strong, easy to handle and transport, and environmentally friendly using 95% recycled materials.



Whilst our composite materials are highly durable we do recommend you follow the guidelines for storage, handling and installation. Please note this fencing should not be installed higher than 6ft (note: Clarity composite fencing can be fitted to go to 10ft high) and must follow guidelines when fitting onto both concrete and soft ground. Please ask in branch for our Fencing Installation Guide.

ECO FENCING



The unique finish of composite fencing will add beauty and complement a garden's natural surroundings. These incredibly light fencing panels are extremely strong, making general handling and transportation easy.



Composite fencing boards

Code	Description	Size (mm)
FOOFDANG	Cft law other own white	50 000 1000
ECOFPAN6	6ft lengths graphite	52 x 300 x 1829
ECOFPAN8	8ft lengths graphite	52 x 300 x 2438
Colour options: Graphite GRA, Natural NAT, Walnut WAL		

COLOUR OPTIONS





Composite fencing posts*

Code	Description	Size (mm)
ECOFPOST6	Eco fence post	90 x 110 x 1800
ECOFPOST8	Eco fence post with steel insert	90 x 110 x 2400
ECOFPOST9	Eco fence post with steel insert	90 x 110 x 2700

Colour options:

Graphite GRA, Natural NAT, Walnut WAL

* Fencing posts are designed to flex and from our experience over the years, we would advise that for fences over 6ft tall a cement grout is poured down the inside of the posts to reduce excess flex. When fitting a gate, a timber post will need to be fixed to the eco posts to provide a square edge for the hinges and catch. Watermarks may appear on panels, this will fade with time and add a weathered look to the board. Colour will fade and change over time due to weathering.



Shaped tops

Code	Description	Size (mm)
ECOFTOP6CAV	Eco fence concave top	140 x 1830
ECOFTOP6VEX	Eco fence convex top	140 x 1830


Graphite GRA, Natural NAT, Walnut WAL



Decorative cap

Graphite GRA, Natural NAT, Walnut WAL

Code	Description
ECOFFCAPGRA	ECO FENCE FLAT CAP
Colour ontions.	



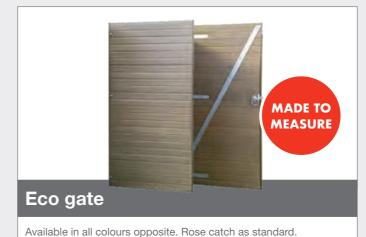
Code	Description	Size (mm)
ECOFUSTRGRA	Eco fence utility strip	58 x 20 x 2100
ECOFUSTRWAL	Eco fence utility strip	58 x 20 x 2100
ECOFUSTRNAT	Eco fence utility strip	58 x 20 x 2100



Supaspike and bolt down

The Supaspike is incredibly easy to install, just drive it into the ground and place the post over the top of the spike. For solid surfaces such as driveways and pavements, use the Supaspike Bolt Down.

Code	Description	Size (mm)
ECOFBDOWN	Eco fence bolt down	38 x 600 (foot plate 150 x 150)
ECOFSPIKE	Eco fence supaspike	38 x 1080





Protect the fencing against theft

ECOFATCLIP Eco fence anti theft clip

37 — **— 36**

COMPOSITE FENCING



With its modern, sleek colour and simple tongue and groove fitting system that provides additional adaptability, composite fencing is ideal for a wide range of gardens. No compromise is made with appearance, as composite fencing has an on-trend look that will not deteriorate as it is warp free, rot free and splinter-free.

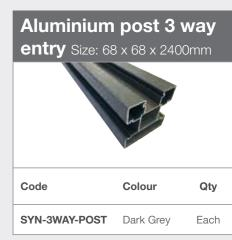
Being capable of withstanding the test of time, whilst not ridding the world of its natural resources, also makes composite fencing a sustainable and forward-thinking option. Merging sustainability with low maintenance, the popularity of composite fencing is only likely to grow, and with the premium look that it brings, we can all be happier for it.



- All fence posts are 2.4m in height and can be cut to the size required. If you are installing the fence onto concrete ground such as a driveway then the steel post mounts are required.
- If installing on soft ground ensure that the fence is rooted strongly enough, and bury it at least 60cm into the ground. This will give strength to the post when installed.
- When preparing the groundwork for the installation of the fence, you must ensure that the ground is as level as possible.
- If the fencing is to be built on a slope, requirements must be made to the groundwork to ensure the fencing goes up in steps. There is no gravel board which requires burying in the ground. Therefore the ground needs to be level.
- Panels are 150mm x 21mm x 1830mm tongue and groove. The first panel will sit on the bottom rail, panels will then stack one on top of the next to the desired height.
- Height can not exceed 6ft.

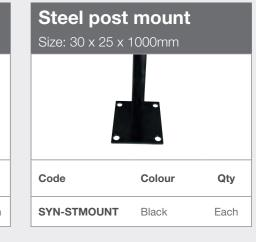


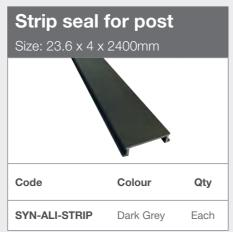


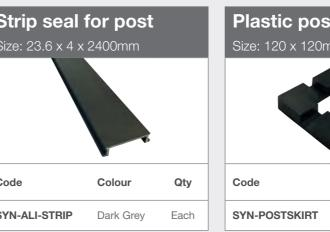




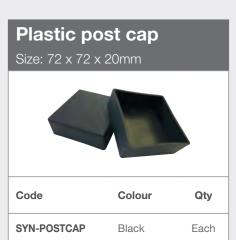








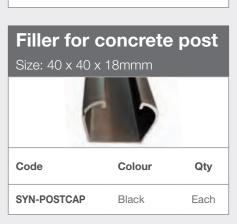




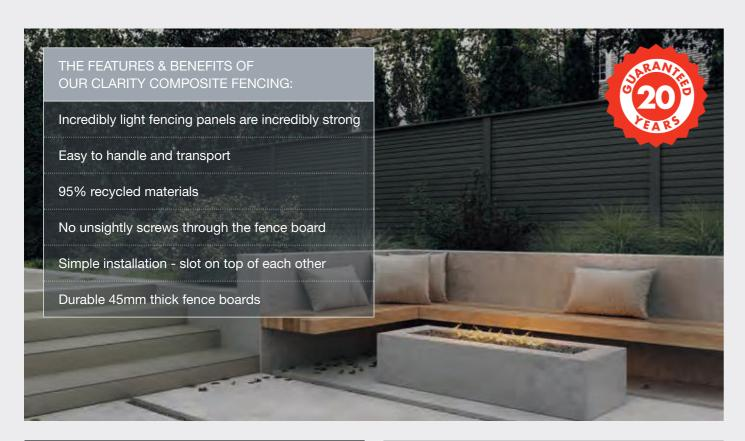









CLARITY FENCING









Dual sided board showing two 63mm battens on one side and three 38mm battens on the other.

Composite fence board

Code	Description	Size (mm)
ECOFBCH183	Charcoal Fence Board	45 x 157 x 1830
ECOFBGR183	Graphite Fence Board	45 x 157 x 1830
ECOFBWN183	Walnut Fence Board	45 x 157 x 1830




Composite fence top board

Code	Description	Size (mm)
ECOFTPBCH183	Charcoal Top Board	45 x 139 x 1830
ECOFTPBGR183	Graphite Top Board	45 x 139 x 1830
ECOFTPBWN183	Walnut Top Board	45 x 139 x 1830



Composite fence bottom rail

Code	Description	Size (mm)
ECOABRCH183	Charcoal Aluminium Bottom Rail	45 x 52 x 1830
ECOABRGR183	Graphite Aluminium Bottom Rail	45 x 52 x 1830
ECOABRWN183	Walnut Aluminium Bottom Rail	45 x 52 x 1830



Composite fence end post

Code	Description	Size (mm)
ECOEFPCH194	Charcoal End Post	125 x 125 x 1940
ECOEFPGR194	Graphite End Post	125 x 125 x 1940
ECOEFPWN194	Walnut End Post	125 x 125 x 1940
ECOEFPCH300	Charcoal End Post	125 x 125 x 3000
ECOEFPGR300	Graphite End Post	125 x 125 x 3000
ECOEFPWN300	Walnut End Post	125 x 125 x 3000



Composite fence internal post

Code	Description	Size (mm)
ECOIFPCH194	Charcoal Internal Post	125 x 125 x 1940
ECOIFPGR194	Graphite Internal Post	125 x 125 x 1940
ECOIFPWN194	Walnut Internal Post	125 x 125 x 1940
ECOIFPCH300	Charcoal Internal Post	125 x 125 x 3000
ECOIFPGR300	Graphite Internal Post	125 x 125 x 3000
ECOIFPWN300	Walnut Internal Post	125 x 125 x 3000



Composite fence accessories

Code	Description	Size (mm)
ECOSTEELPI	Steel Post Insert	55 x 55 x 1940
ECOSTEELPI3M	Steel Post Insert 3m	55 x 55 x 3000
ECOSTEELPLA	Steel Fence Base Plate w Bolts - Black	125 x 190 x 900
ECOFBHOLD	Plastic Bottom Holder w Screw - Black	26 x 45 x 50



Composite fence corner post

Code	Description	Size (mm)
ECOCFPCH194	Charcoal Corner Post	125 x 125 x 1940
ECOCFPGR194	Graphite Corner Post	125 x 125 x 1940
ECOCFPWN194	Walnut Corner Post	125 x 125 x 1940
ECOCFPCH300	Charcoal Corner Post	125 x 125 x 3000
ECOCFPGR300	Graphite Corner Post	125 x 125 x 3000
ECOCFPWN300	Walnut Corner Post	125 x 125 x 3000



Code Description		Size (mm)
ECOFTCCH4000	Charcoal Full Top Cap	38 x 140 x 4000
ECOFTCGR4000	Graphite Full Top Cap	38 x 140 x 4000
ECOFTCWN4000	Walnut Full Top Cap	38 x 140 x 4000




Composite fence post cap

Code	Description	Size (mm)
ECOFPCCH145	Charcoal Fence Post Cap	145 x 145 x 23
ECOFPCGR145	Graphite Fence Post Cap	145 x 145 x 23
ECOFPCWN145	Walnut Fence Post Cap	145 x 145 x 23

-40






The Clarity composite gates are colour-matched to the Clarity fencing range. The gates are available from stock in 3 sizes and delivered fully assembled. Gates are dual-sided for you to select either a wide or narrow design which can be reconfigured to suit your fencing. All gates are low maintenance weatherproof and come with a 20-year warranty.



Composite gates

Code	Description	Colours	Size
ECOCGH122	Composite Gate – 4ft	Charcoal	1220 x 900 x 52mm
ECOCGGR122	Composite Gate - 4ft	Graphite	1220 x 900 x 52mm
ECOFPCWN122	Composite Gate – 4ft	Walnut	1220 x 900 x 52mm
ECOCGCH152	Composite Gate – 5ft	Charcoal	1520 x 900 x 52mm
ECOCGGR152	Composite Gate - 5ft	Graphite	1520 x 900 x 52mm
ECOCGWN152	Composite Gate – 5ft	Walnut	1520 x 900 x 52mm
ECOCGCH182	Composite Gate - 6ft	Charcoal	1820 x 900 x 52mm
ECOCGGR182	Composite Gate – 6ft	Graphite	1820 x 900 x 52mm
ECOCGWN182	Composite Gate – 6ft	Walnut	1820 x 900 x 52mm






- Composite Balustrade This low maintenance and contemporary balustrade is colour matched to the Clarity range. The range also works well when contrasting colours on the Embossed hollow decking.
- Glass Balustrade Give a modern look and premium feel to your project, our Glass balustrade systems with different designs suit any style and budget.
- Railing Systems Offering both an entry level Aluminum railing and a Steel Balustrade Railing system both in black powder-coating. This new range will complement your garden, decking or any commercial setting.







THE FEATURES & BENEFITS OF **OUR BALUSTRADE SYSTEMS:**



Composite Balustrade is the modern and low maintenance option. This range is colour matched to the Clarity hollow decking range and complements the embossed hollow decking range. This balustrade is great for any contemporary setting.

COLOUR OPTIONS

GRAPHITE



WALNUT

BALUSTRADE KITS



KIT 1 - Rail and spindle

Size: Handrail: 1640 x 95 x 45 Spindles: 900 x 54 x 54

EC-BALUSTRADE

- 2 x Composite handrail
- 10 x Spindles
- 20 x Spindle inserts
- 2 x L brackets

Colour options:

Charcoal CC, Graphite GR, Walnut WN



KIT 2A - Frame mounted post and cap

EC-BALUSTR-FMP

- 1 x Newel 95 x 95 x 2400mm
- 1 x Post Cap 115 x 115 x 50mm

Colour options:

Charcoal CC, Graphite GR, Walnut WN




KIT 2B - Surface mounted post, cap and support Size: 95 x 95 x 1150mm

EC-BALUSTR-SMP

- 1 x Newel 95 x 95 x 1150mm
- 1 x Post Cap 115 x 115 x 50mm
- 1 x Bolt Down Support for Newel 70095 x 95mm

Colour options:

Charcoal CC, Graphite GR, Walnut WN



— 46

GLASS BALUSTRADES



EUROCELL HAVE EXTENDED THE GLASS BALUSTRADE RANGE. THE RANGE NOW COMES IN COMPOSITE, STEEL, ALUMINIUM AND U CHANNEL.

MODA - Aluminium and Glass Balustrade

The Aluminium railing system is a new innovative easy to install railing system designed to be fully modular. Pre-assembled aluminium posts are available in both bolt-down and side-fix versions, ready to install with or without a handrail, and have a stunning satin anodised finish, or black powder coat.

Rated to 1.5kN when base-fixed, and 0.74kN when side-fixed, these fully engineered railings have been designed to meet the requirements of most applications. NB: force rating not applicable without handrail.


The systems can be installed with or without a top rail to provide an economical solution for a post and glass panel design. Each system can be easily fitted using basic equipment.

MODA Aluminium and Glass Balustrade

Code	Description
MTO-BALMODA	Aluminium + Glass Balustrade

Glass balustrade panels

Code	Description	Size (mm)
ECO10TG	10mm Toughened Glass	MTO
ECO12TG	12mm Toughened Glass	MTO
ECO15TG	15mm Toughened Glass	MTO
ECO21TG	21.5mm Toughened Glass	MTO




VITRA - Stainless Steel and Glass Balustrade

Code Description

MTO-BALVITRA Stainless Steel + Glass Balustrade

Stainless steel balustrade with glass - as a pre-assembled post for ease of installation. Posts arrive to site pre-cut and with glass clamps attached, ready to receive the glass - saving you time on site.



CLARITY -Composite + Glass

Code Description

MTO-BALGLAS Railing Balustrade

Our most versatile range of balustrade - designed to complement our composite decking. Our balustrade system is made from our Clarity technology wood plastic composite, and available in all 3 Clarity colours.



Easy VISIO -U-Channel Balustrade

Code	Description
MTO-BALVISIO	Aluminium U-Channel Balustrade

U-Channel offers the ultimate in subtle safety. U-channel is the most discrete option for balustrade.

Available in both base mount and side-fix options, and 2 finishes: brushed aluminium, or black powder coat.

Install without a handrail for clear views out to the landscape, or accent your glazing with a handrail. Adjust glass angle up to 30mm, with our clever and easy glass clamping mechanism.

Accessories			
Code	Description	Size (mm)	
ECO02FB10/12	316 SS Brushed Clamps, Flat Back	for 10 & 12mm glass	
ECO02RI12	Rubber Insert		

SS handrail & bracket kit for glass



Code	Size (mm)
ECO02SSU11-RF95	1100 x 42.4 x 2

REPLICA WOOD Mock Tudor Planks



Your wooden exteriors, our modern materials





REPLICA WOOD TUDOR BOARDS

TEXTURED GRAINS

Manufactured using textured grains identical to natural Oak. Looks like wood, feels like wood.

LIGHTWEIGHT

Weighing just over 1kg per linear metre, our Replica Wood Tudor Boards are easy to manoeuvre and install.

ADDS VALUE


Restores life to your home exteriors making it more attractive and helping it to stand out to potential buyers.

WEATHER RESISTANT

Impenetrable by moisture, our Tudor Boards are resistant to rain and frost.

*Backed by a 15 Year Guarantee against rotting. Please note that variations in colour or shade of pigment are not covered under our guarantee. For further information, please review our full terms and conditions on our website.

RAILING SYSTEMS



Forza RAIL - Aluminium Railing Balustrade

Steel Railing Balustrade System is rated to 0.74kN, so perfectly suited for use as a balustrade where there is a need to guard against falling. With a classic design, in a durable textured black powder coat finish, this system will suit a range of traditional and contemporary settings. With components including adjustable stair panels, and matching gate also available, the Railing Balustrade system is a versatile solution for almost all situations. Supplied in 2.4m panels it is quick and easy to install. Suitable for guard against falls greater than 600mm.

Forza RAIL -Aluminium Railing Balustrade

Code Description

MTO-BALFORZARAIL Powdercoated Galvanised Steel

OUR NEW RAILING SYSTEM OFFERS TWO OPTIONS TO SUIT DIFFERENT CUSTOMER REQUIREMENTS.
THE ALUMINIUM RAILING SYSTEM OFFERS A GREAT PRICE POINT AND IS MORE OF A DECORATIVE
RAILING OPTION. THE ALUMINIUM CAN NOT BE INSTALLED AT HEIGHT.


THE STEEL RAILING SYSTEM IS A HIGHER PREMIUM PRODUCT, THIS PRODUCT IS SOLID AND CAN BE INSTALLED AT HEIGHT AND USED AS A BALUSTRADE.

Lite RAIL - Aluminium Railing

Simple aluminium railings combine the durability of aluminium and powder coating, guaranteeing structural reliability whilst drastically reducing maintenance costs. Supplied as 2.4m panels, the railing system is quick and easy to fit. Railing panels can easily be cut on site, offering installers much needed flexibility. The matching gate can be fitted with a lockable latch if required for added peace of mind.

Lite RAIL -Aluminium Railing

Code	Description
MTO-BALLITERAIL	Powdercoated Aluminium Railing






Create the perfect place to work, rest or play from our wide range of garden building options

- Kyube Plus modular garden rooms Kyube Plus garden rooms are
 high-quality, highly-insulated garden
 buildings designed as a prefabricated
 modular SIP construction. They've
 been meticulously crafted to provide
 a long-lasting, warm and quiet space.
 The Kyube Plus exterior is beautifully
 clad vertically with either FSC, durable
 premium larch or redwood or PVC
 cladding in a choice of four colours.
- Kyube Timber Frame garden rooms Our Kyube timber frame rooms are
 perfect if you are after a little more
 flexibility on your finishes. They
 come with high-quality external
 finishing, such as six colour options
 for external cladding, Firestone
 EPDM rubber roof system, pre-wired
 stainless steel external lighting, plus
 the choice of french or patio doors.





KYUBE GARDEN ROOM RANGE



Get more out of your garden with one of our bespoke Kyube garden rooms. We've created a range of garden rooms which can be tailored to your specific requirements, handmade to order and can be delivered to your home within 8 weeks. Your Kyube can be constructed and ready to use in a few days after delivery.

Whether you want to create a home office, entertainment space, or even a child's playroom, our flexible options ensure it's easy to design your own Kyube - creating that much-needed additional space in your home which can be used all year round.

We offer two bespoke Kyube solutions, which can be adapted to suit your taste and requirements.

Firstly, our timber frame building. This option comes fitted with your choice of Coastline exterior cladding, plus your selection of door, door furniture and window colour.

The interior is left unfinished, only OSB boarded and insulated, allowing you to decorate the room to your design.

The second option is our modular timber building, Kyube Plus. In addition to choosing your exterior finishes, this building comes with the option to select an interior pack to give you the interior finish to suit your requirements.

Both frame options are available in a range of sizes to suit any shape and sized garden.

Everyone of our Kyube garden rooms is individually designed and made in the UK by our specialist team.

KYUBE GARDEN ROOM FEATURES & BENEFITS



Two frame style options



Choose a size to fit your space



Low Maintenance



Choice of cladding colours



Optional side storage extension



Jp to 15-year guarantee








KYUBE PLUS MODULAR GARDEN ROOMS

Kyube^{PLUS} garden rooms come with a 15-year Guarantee



Kyube Plus garden rooms are high-quality, highly-insulated garden buildings designed as a prefabricated modular SIP panel construction which is erected on a metal base. They've been meticulously crafted to provide a long-lasting, warm and quiet

Kyube Plus exterior is beautifully vertically clad with either FSC, durable premium larch or redwood or PVC cladding in a choice of four colours.

Offering a full room solution, with all the usual optional extras built-in as standard. Insulation, heating, and electrics.

The interior of the building is fitted out in OSB and can be plastered if you require. We offer a flooring and skirting option so all you have to do is finish the walls in the finish of your choice.

Kyube Plus has double-glazed sliding patio doors and the option to add front windows in larger sizes. The windows and doors are in Anthracite Grey with matching trims which complement any of the cladding colours perfectly.

Best of all, Kyube Plus garden rooms are delivered pre-fabricated. So, they can be installed in as little as two days.

WHAT'S INCLUDED:

- Can be installed in a few days
- Prefabricated SIP panel construction
- Insulated steel base with Firestone EPDM rubber roof
- Maintenance-free PVC or wood vertical cladding
- Internal electric kit with 2kw panel
- Internal OSB or plasterboard lined walls - Optional extra Interior Decor Pack available
- Electric pack
- Optional full-height double-glazed window on wider rooms

Customise your Kyube^{PLUS} exterior finish

When you choose our timber modular building the style is up to you. We offer 11 sizes with 6 external composite cladding options, 5 door furnishings and 3 door frame colours options to choose from. There is a combination of external finishes to work with every space and taste.

External cladding colour options

With Anthracite Grey trims

4 low maintenance PVC



ANTHRACITE

GREY



OAK





REDWOOD

2 real wood



Door and window frame colour



ANTHRACITE GREY Anthracite Grey

Door furniture colour

CONCRETE



BLACK


Interior finishes







Flooring options





Recycled PVC-U skirting









SIZE CHART

Depth

		2700	3300
	2700	\bigcirc	
_	3300	\bigcirc	\odot
Width	3950	\odot	\odot
	4600	\bigcirc	\bigcirc
	5200	\bigcirc	\bigcirc
	5800	\bigcirc	\bigcirc



Window position on buildings 5.2 and 5.8m in width

Let even more natural light flood into your room with the installation of a full-height double-glazed window.

— 58

KYUBE TIMBER FRAME ROOMS

With a combination of external cladding colours and door and window styles the choice is yours

The modern natural appearance of Kyube makes it an attractive addition to any garden. It has a pressure-treated timber frame, covered with low-maintenance composite cladding.

And if you want more flexibility on your interior finish, this is the best choice. The inside is a blank canvas of timber walls and floor, ready to add your own finish. Alternatively, opt for an insulated and boarded finish and customise with our optional interior pack option.

There are six size options available, ranging from our smallest at 3.6m x 2.55m to our largest at 4.8m x 3.75m.

Choose French, patio or bi-fold doors. Plus, you have the option to add an extra corner window to let in more light in conjunction with our French doors.







Soft green with French doo



Pigeon blue with Patio door

WHAT'S **INCLUDED:**

- Firestone EPDM rubber roof system
- PVC Patio, French or Bi-fold door with colour options
- Optional 600mm Corner **PVC Window**
- Composite Coastline Cladding in
- External lights included
- Electric pack
- Optional Internal décor pack



Used as an office space

SIZE CHART External Depth mm

	2540	3150	3760
2540	\bigcirc	\bigcirc	\bigcirc
3760	\bigcirc	\bigcirc	\bigcirc
4370	\bigcirc	\bigcirc	\bigcirc
4980	\bigcirc	\bigcirc	\bigcirc
5600	\bigcirc	\bigcirc	\bigcirc
	3760 4370 4980	2540	2540

Customise your exterior finish

When you choose our Timber Framed garden room, the style is up to you. With 6 external cladding colour options, 5 door furniture colour options and 3 door frame colour options to choose from, there is a combination of external finishes to work with every space and any taste.

External cladding colour options



GREY

WHITE



BLUE

GOLD

Door furniture colours



GREY





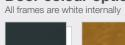
SATIN SILVER SATIN BLACK







Door colour options











WHITE

External cladding

Our premium Coastline composite cladding system is available in 6 colours. It's made from a unique new composite material which means it's incredibly resilient, yet amazingly easy to work with

Window and door colour options

All our Kyube garden rooms come with either a French door (opens outwards) or with our patio door as standard and now you have the optional extra of a bi-fold door. Our windows and doors are all made to the highest energy and security standards. Our windows and doors come in a range of colours to choose from.

Door furniture options

Perfectly match your hardware to your door. Giving you complete control over the finished look. Plus the multi-point lock system gives you the security you need. Our garden room door furniture comes in a range of 5 colour options.

Door and window options



FRENCH DOORS (1.2m wide on 3.6m wide buildings)



PATIO DOORS 2.4m wide (left/right opening)



BI-FOLD DOORS 2.4m wide (left/right outward opening)



FRENCH DOORS + CORNER WINDOW 600mm corner window (left/right/both sides)

EXTRA STORAGE OPTION

Internal finishes available for your Kyube garden rooms

To help you complete your garden room you can add our 'Internal Decor Pack' to your order - giving you a choice of internal wall cladding, luxury vinyl flooring and skirting boards for that perfect finish.

Décor wall cladding options

Our internal cladding is quick and easy to install and simple to keep looking its best. The wall panelling comes in four classic colours and texture options.

Luxury vinyl tile flooring

Vinyl flooring is ideal for garden rooms. It's easy to clean, slip and water-resistant, and adds sound and insulating properties to help your room feel snug all year round.

Recycled PVC-U skirting options

The PVC-U skirting board is the perfect addition to any interior. No need to paint, sand or mitre; it's ready to fit and will stand







Luxury vinyl tile flooring





Require more storage?

Enjoy the building that covers all your requirements including where to store your bikes, garden equipment or toys with the addition of the storage extension.

The storage extension is available for both the Kyube Plus and Timber Frame Buildings which can be positioned at either end of your building with the choice of a glazed or solid door.





Options:

Kyube Plus

- 1.2m wide x 2.7m deep
- 1.2m wide x 3.3m deep

Kyube Timber Frame

- 1.2m wide x 2.55m deep
- 1.2m wide x 3.75m deep

GET A TRADE ACCOUNT TODAY ASK IN BRANCH FOR MORE DETAILS







TRADE CREDIT AVAILABLE







— 62



DaVinci's Select Shake roofing provides the craftsmanship and authenticity of natural, hand-split cedar shake but with full fire certification and without the ongoing maintenance and upkeep of wood. Make your dream home a reality today with Select Shake!





DaVinci Select Shake roof tiles

Code	Colour options	Qty
SSHAKE**	AG Aged Cedar, BO Black Oak, A Autumn	22



Select Shake Ridge & Hip

Code	Description	Qty
SSHAKE****	Shake Ridge & Hip Cap*	Each

Colour options

AGRT Aged Cedar, BORT Black Oak, ART Autumn *3.3 Ridge & Hip Caps per linear metre



Select Shake Starter Tile

Code	Description	Qty
SSHAKE****	Shake Starter Tile*	20

AGST Aged Cedar, BOST Black Oak, AST Autumn *3.3 Ridge & Hip Caps per linear metre





Incredible 40-Year Warranty!

Lightweight: as low as 14kg/M²





Easily Cut & Shaped

Highly Impact Resistant





Low 15° Pitch

Simple to Install



Finished look creates the appearance of 4", 6", 8", and 10" width wood shakes

NEW SOUDAL CLEANING RANGE

Soudal's professional cleaning range products provide effective cleaning on substrates such as glass, mirrors and PVCu.

■ GLASS & MIRROR CLEANER

Professional quality aerosol cleaning agent that provides a spotless streak-free finish. A high yield formula with foaming action that provides excellent coverage. Suitable for most types of glass, mirrors and plastics.







■ PVC SPRAY CLEANER

Professional quality, fast acting aerosol cleaner that removes ingrained dirt, marks and residues. Suitable for most types of white and foiled PVCu frames, sills, cladding, panels and trims.















BUILD THE FUTURE

For more information on the full Soudal cleaning range, please visit our website: www.soudal.com



Oasis pergolas and verandas add a stylish extension to your home.

- Oasis Deluxe Pergola An aluminium frame pergola with automated sliding retractable louvres that lets you have a covered or open roof at the push of a button.
- Oasis Pergola An aluminium frame pergola that lets you tilt fixed louvres to adjust the amount of sun you let in.
- Oasis Glass Veranda An aluminium frame veranda with a glass roof that allows sunlight through while keeping you covered in the rain.
 Comes in a choice of three frame colours.
- Oasis Polycarbonate Veranda An aluminium frame veranda in four polycarbonate roof colours so you can choose to have full sunlight or shade.







PERGOLA & VERANDA RANGE




Oasis pergolas and verandas add a stylish extension to your home. And they don't just look good – they're extremely practical too. Helping you make use of your garden in all weathers. They're made from carefully selected, high-quality aluminium, which is solid, durable and weatherproof. And they hardly require any maintenance.

Why choose an aluminium pergola or veranda?

- Aluminium is more durable than other pergola and veranda materials, making them an excellent investment.
- An aluminium pergola or veranda offers a strong construction that will probably last you a lifetime.
- Aluminium pergolas and verandas have a long lifespan, meaning your investment will give you many years of carefree enjoyment and outdoor living.
- Aluminium requires little maintenance.





OASIS PERGOLAS



Our Oasis pergolas come in two options. The Deluxe pergola has a retractable roof and is available in eleven sizes. And the standard pergola has a fixed rotating louvre roof and is available in six sizes. You can also choose to have your pergola freestanding or as a canopy attached to your house. Our pergola ranges are all manufactured with aluminium square frame in grey.

Oasis Deluxe Pergolas

A deluxe pergola gives you the best of both worlds. Have an open space above your head so you feel like you're sitting out in the open. Or cover up at the touch of a button if it's too sunny or starts to rain. So, whatever the weather, you can experience the ultimate outdoor living feeling.

They're available in eleven sizes, ranging from our smallest at 3×3.02 m, to our largest at 4×6.08 m.

Deluxe pergolas also come with the option of adding an LED light strip. Providing you with an easy way to enjoy your space as the sun goes down.

Oasis Pergolas

If you want to decide for yourself how much you want to enjoy the sun and weather, the Oasis pergola is the perfect choice. Using a remote control, you can easily tilt the louvres in the roof to a different position. So, you can play with the light, the shade and the airflow above you.

During the summer, you'll have the flexibility to either sit in the sun or take advantage of the shade. And in winter, you'll experience the benefits of a waterproof roof, protecting you against the elements. This allows you to enjoy your outside space all year round.

They're available in six sizes, ranging from our smallest at 3 \times 3.01m, to our largest at 4.95 \times 3.5m.

These pergolas also come with the option of adding an LED light strip.

PERGOLA ROOF







STANDARD PERGOLA WITH FIXED ROTATING LOUVRE ROOF

SIZE CHART

Oasis Deluxe Pergolas

Depth

	- '		
	3000	3500	4000
3014	\bigcirc		
3517		\bigcirc	
4128	\bigcirc	\bigcirc	\bigcirc
4964	\bigcirc	\bigcirc	\bigcirc
6078	\bigcirc	\bigcirc	\bigcirc

Depth

Oasis Pergolas


		3000	3500	
	3011	\bigcirc		
UIK	3539		\odot	
VVIGI	4067	\bigcirc	\odot	
	4947	\bigcirc	\odot	

PERGOLA FRAME



Available in grey, square frame only

LED STRIP LIGHTS



These elegant LED strip lights let you stay outside after dark and they come as standard.

OASIS VERANDAS



Our Oasis verandas come in two options. The glass veranda has a glazed roof, and the polycarbonate veranda has a polycarbonate roof with four colour options. In addition, you can choose from three frame colours and two types of leg, guttering and footplate. They're available in three widths and five depths, ranging from our smallest at 4.06 x 2.50m, to our largest at 6.06 x 6m. All our verandas have an aluminium frame in a choice of three colours: white textures, cream white or grey textured.

Oasis Verandas with glazed roof

Enjoy the daylight and uninterrupted views of trees, birds and stars, under a beautiful clear glass veranda. Our Oasis glass verandas aim to bring enrichment to your outdoor life, and a feeling a pure luxury. They give you space to enjoy being outdoors while offering you shelter from bad weather. And a glass roof means they won't block out the light coming through your home's windows.

Oasis Verandas with polycarbonate roof

If you'd like a veranda that's finished to perfection and is fully customisable to your needs, then meet the Oasis polycarbonate roof veranda.

Our polycarbonate roof veranda comes in a choice of three roof colours. If you love a clear view so you can see the sky and trees around you, choose a clear or ultra-clear roof. Or if you'd prefer a bit of protection from the sun, but still want plenty of light coming through, opt for an opal or solar control.

VERANDA ROOF



VERANDA WITH GLAZED ROOF



VERANDA WITH POLYCARBONATE ROOF

STRUCTURE SIZE CHART

Projection

		4060	5060	6060
	2500	\bigcirc	\bigcirc	\odot
_	3000	\odot	\odot	\odot
Width	3500	\bigcirc	\bigcirc	\odot
	4000	\bigcirc	\bigcirc	\odot
	6000	\bigcirc	\bigcirc	\odot



VERANDA FRAME COLOURS



WHITE TEXTURES



CREAM WHITE



GREY TEXTURED



LEG, GUTTER & FOOTPLATE



SQUARE LEG, ROUND GUTTER, NO FOOTPLATE





HALF ROUND LEG, CLASSIC GUTTER, WITH FOOTPLATE

— 72



- Predator PVC-U saw
 This Predator saw range is varied and stock to suit any landscaping project. Ideally for cutting composite products find out more on page 77.
- Professional Cox gun
 A low-cost gun for the
 professional tradesman or
 discerning DIY enthusiast,
 which accommodates
 cartridges up to 400ml find
 out more on page 78.
- SDS Plus extreme drill bits
 optimism flute design allows
 efficient debris removal. New
 tip design ensure better bit
 penetration, longer life, faster
 drilling and greater durability find out more on page 80.





Screwdriver set

Code	Qty	
KEN5726010K	1x Set of 8 screwdrivers	



Brick bolster & guard

Code	Size
SSF5051310K	75 x 220mm




Code	Size
STA 033726	8m
STA 033719	5m



Stanley Pro levels

Code	Size
STA 143 024	600mm
STA 143 048	1200mm
STA 143 072	1800mm





Basics claw hammer 16oz


 Code
 Size

 SEN5254060K
 450g/16oz



Rubber mallet 24oz

Code	Size	
KEN5259180K	720a/24oz	



Thor nylon hammer

Ideal for window fitting, when sustained blows without recoil

Code	Size
THO710	Small
THO712	Large









B98 UPVC

20" Predator PVC-U saw

- Ideal for cutting PVC-U and other hard plastics
- Precision cut for a fine finish
- Comfort handle
- Rigid blade
- Duralife technology





GET A TRADE ACCOUNT TODAY ASK IN BRANCH FOR MORE DETAILS



OVER 6000 PRODUCTS AVAILABLE IN BRANCH



DEDICATED ACCOUNT MANAGER



210+ BRANCHES NATIONWIDE



EXCLUSIVE TRADE ACCOUNT PRICING




TRADE CREDIT AVAILABLE




ONLINE TRADE ACCOUNT

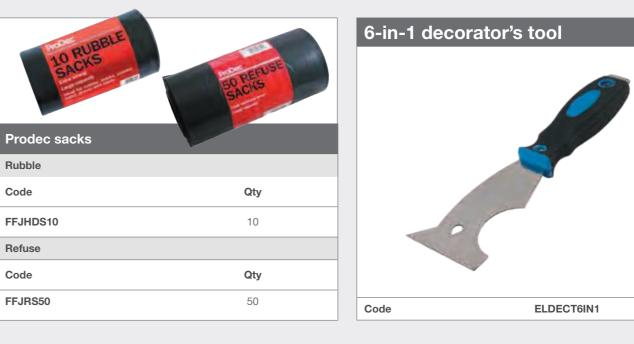




Carpenters pencils

Code









PFREDGUN

















POWER TOOL ACCESSORIES

SDS-plus extreme drill bits

- Optimised flute design allows efficient debris removal
- New tip design ensures better bit penetration, longer life, faster drilling and greater durability



Code	Size	Qty
DT 9516 QZ	6 x 210mm	1 pack
DT 9517 QZ	6 x 260mm	1 pack
DT 9521 QZ	6.5 x 210mm	1 pack
DT 9522 QZ	6.5 x 260mm	1 pack
DT 9526 QZ	7 x 210mm	1 pack
DT 9527 QZ	7 x 260mm	1 pack

Screwdriver bits



Code	Size
DP 40	PZ2 25mm
DP 41	PH2 25mm

SDS drill bits Code Size Qty DT9531-QZ 6.5 x 210mm 1 pack DT9522-QZ 6.5 x 260mm 1 pack

HSS-G long series drill bits

Precision ground extra long twist drill for rapid drilling of deep hole





Code	Size	Qty
DT 5722 QZR	4 x 119mm	10 pack
DT 5717 QZR	3 x 100mm	10 pack

HCS wood cutting blades

- DEWALT HCS jigsaw blades are engineered to deliver a quality cut in a variety of materials, including wood, laminates and plastics
- Made from High Carbon Steel
- For fast, straight cuts in wood and chipboard up to 60mm thick





DEWALT

Code	Size
DT 2166-QZ	100mm

HSS metal cutting blades

- DEWALT HSS jigsaw blades are engineered to deliver a quality cut in a variety of ferrous and non-ferrous metals
- Fully hardened high speed steel for increased durability
- For straight cuts in thin metal, non-ferrous metal, aluminium & sheet metal from 1.5 - 4mm thick





DEWALT

Code	Size
DT2160	76mm



GUARANTEED TOUGH.

RACER® INSTORE NOW

PROFESSIONAL CONSTRUCTION MARKERS

MINI MARKER

The TRACER black mini permanent marker is ideal for general purpose marking and with lanyard compatibility makes for a convenient marking solution.







- 1-2mm bullet point marker
 - Lanyard compatible for convenient marking
 - Quick drying ink

PROSCRIBE

The TRACER proscribe has multiple functions which include, parallel marking, profile scribing, compass and more. This set includes tracer deep hole pencil with site holster, 6 replacement leads and carry case.



RACER

ADJUSTABLE PROSQUARE



- > High quality, durable metal and plastic construction
 - Compact and lightweight and easy to use

SCAN **FOR** MORE INFO

120MM LEADS



Made from CNC Aluminium

- Metric ruler on plumb edge
 - Lockable adjustable arm
 - True 90° angle

LOOK **OUT FOR** TRACER IN **STORE**

The TRACER ProSquare is the fastest and simplest tool for marking out; com, jack, hip and valley cuts. Simply set to the roof pitch, with no need to convert or calculate. Available in 7" and 12".

> SCAN MORE **INFO**



ACCESSORIES



Tracer		
Code	Description	Qty
TRC-ADP2	TRACER Deep Pencil Marker & Site Holster	1
TRC-AMP2	TRACER Double tipped Marker Pen & Site Holster	1
TRC-ALH1	TRACER Lead Holster - 6x Replacement leads in TRACER Holster (4x 2B & 2x Yellow)	1
TRC-ACF-MK3	TRACER Clog Free Marker Kit - 3pc pack (1x Black / 1x Blue / 1x Red) c/w Site Holsters	1
TRC-APMK1	TRACER Pack of 4x Permanent Marker's (Black, Red, Blue)	1
TRC-APM1	TRACER Permanent Construction Marker (Black)	1
TRC-APM2	TRACER Permanent Marker (Blue)	1
TRC-APM3	TRACER Permanent Marker (Red)	1
TRC-AHD1	TRACER Heavy Duty Marker - (Black)	1
TRC-APTM1	TRACER Paint Marker - (Yellow)	1
TRC-APTM2	TRACER Paint Marker - (White)	1
TRC-APST2	TRACER Scribe Tool c/w Deep Hole Pencil & 6x Replacement lead holster	1
TRC-APS12	TRACER 12" Pro Square	1
TRC-H8MAK	TRACER Smart Blades	1

GET A TRADE ACCOUNT TODAY ASK IN BRANCH FOR MORE DETAILS











TRADE CREDIT AVAILABLE



DEDICATED ACCOUNT MANAGER



EXCLUSIVE TRADE ACCOUNT PRICING



ONLINE TRADE ACCOUNT

SEALANTS & FIXINGS

CONTENTS

Silicones & sealants 88

Adhesives & repair 92

PU foam, cleaner & lubricant 93

Tapes 94

Fillers 94

Wipes 94

Cleaners / cleaning products 95

Pins, screws and wall plugs 96



Soudal

These popular silicones are available in various colours, and are indispensable for any PVC-U installation job - find out more on page 88.

- All-rounder sealants and adhesives - Fix ALL offer a range of all-rounder sealants and adhesives - find out more on page 89.
- Soudal's professional cleaning range products provide effective cleaning on substrates such as glass, mirrors and PVC-U – find out more on page 95.



We have a wide range of sealants and fixings, allowing you to complete a wide range of jobs to the highest standards

84 85 —

SILICONES & SEALANTS

Eurocell stocks a variety of high-performance silicones, adhesives, expanding foams and fillers.

- Suitable for a variety of applications
- Ready to use
- Provides thermal break
- Mould-resistant
- Improved adhesion
- Tested to the highest standard
- Available in a range of colours







MAINTENANCE EXAMPLES



SILICONE SEALANTS

Our silicone sealants are ideal for window installations. Available in a variety of colours to match the window profile.

See the full range on page 88.



CLEANING PRODUCTS

Soudal's professional cleaning range provides effective cleaning on substrates such as glass, mirrors and PVC-U.

See **page 95** for full range of products.



SILICONE SPRAY


This multi-use silicone spray is ideally suited for light lubrication of plastics and rubbers such as sliding doors and rubber seals.

Find out more on page 93.

FIXINGS

Get the right fixing for the job with permanent and secure fastening solutions in a wide range of materials, for a range of applications, including:

- Roofline installations
- Window installations
- Door installations
- DIY applications
- shelving
- hanging pictures
- installing
- blinds
- PLUS much more



INSTALLATION EXAMPLES



CLADDING PINS

Cladding pins are available in 2 sizes, allowing you to complete your cladding installation with ease.

Find this product on page 96.



FIXING PINS

Complete your roofline installation to the highest standards with 30mm and 40mm fixing pins. Available in a choice of colours to match your fascia boards.

Find this product on page 96.



TRIM MOUNTING TAPE

Affix lightweight PVC-U trims with instant-adhesion trim mounting tape.

For more info, see page 94.

SILICONES & SEALANTS



- Low modulus neutral cure
- Stays permanently elastic after curing
- Ideal for sealing between PVC and glass

Colour options:

WH White / RO Rosewood / OAK Oak/ CL Clear /BN Brown / TF Toffee/ CR Cream / BK Black / GY Grey/ ANGY Anthracite / BF Buff / OW Oyster White / BG Beige Grey / PG Pebble Grey



- For bathrooms and kitchens
- Acetoxy cure silicone
- S1 fungicide

Colour options:

WH White

Silirub LMN SILILMN 300ml

- Low modulus neutral cure
- Ideal for sealing PVC-U products

Colour options:

STAYFRESH

BW White / CL Clear / RO Teak / BN Brown / BK Black / CA Caramel / CR Cream / BZ Bronze / ANGY Anthracite Grey / CG Chartwell Green



WH White / CL Clear

Stay fresh anti-mould

300ml

- Lifetime guarantee
- Low odour
- Anti-mould and food safe
- Compatible with all sanitary materials

Colour options:

ICYW Ice White / CLEAR Clear / IVORY Ivory













FIX ALL IS A RANGE OF ALL-ROUNDER SEALANTS AND ADHESIVES. SUITABLE FOR A WIDE VARIETY OF APPLICATIONS - NO PRIMER REQUIRED!

FIXALLCRYSTAL

Fix All Crystal

- 100% crystal clear
- Ideal for kitchens, bathrooms and

Colour options:

FIXALLTURBO

CL Clear

FIXALLCLASSIC

WH White

Fix All Turbo

- Super fast 20-min bond!
- End bond in 3 hours

Colour options:

WH White

Fix All Flexi

• High elasticity and strength

Colour options:

FIXALLXTR

Fix All X-treme **Power Express** 290ml

- Ultimate grab, 400 kg/m²
- Heavy duty bonding
- · Ideal for sheet material, decor cladding, heavy objects

Colour options:

WH White

FIXALLHITACK

Fix All High Tack 290ml

- Super strong
- 320kg/10cm²
- Ideal for heavy materials ie. mirrors and paintings

Colour options:

WH White / BK Black / GY Grey

FIXALLINVHITAK

Fix All High Tack Invisible 290ml

- High initial tack reducing the need for initial support
- Super clear

Colour options:

IN Invisible

89 — **— 88**

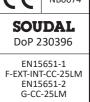


ALL you need is... Fix ALL®

Silirub_® LMN



Superior Quality Neutral Silicone 14 NB0074 **SOUDAL** DoP 230396 EN15651-1 F-EXT-INT-CC-25LM



SOUDAL

ISO 11600 F&G 25L

OXIME

- Primerless adhesion on all common materials
- Virtually odourless

WWW.FIXALL.CO.UK

- Independently tested to ISO 11600 F&G 25 LM
- · High movement capability





X-TREME POWER: Extreme duty adhesive • HIGH TACK INVISIBLE: Super strong clear adhesive • TURBO: Super fast adhesive CRYSTAL: 100% Clear sealant-adhesive • HIGH TACK: Super strong sealant-adhesive • FLEXI: Flexible sealant-adhesive



BUILD THE FUTURE

ADHESIVES & REPAIR

ADHESIVE



CAULK





PU FOAM, CLEANER & LUBRICANT





concrete, metals and timber

foam

750ml

Soudafoam gun PU

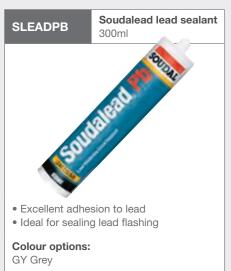


SOUDAFOAMXTRA


Soudal window

& door XTRA





REPAIR



Soudafoam FR SGF750FIRE

concrete, metals and timber



- Fire rated polyurethane expanding foam
- EN13501-1 Reaction to fire, class E
- ETAG-026 Part 1, Part 3
- EN1366-4 Fire resistance, up to 4 hours



- ETAG-026 Part 1. Part 3
- EN1366-4 Fire resistance, up to 4 hours

Colour options: WH White

LUBRICANT

• For cleaning gun after use with PU foams • Safely removes uncured foam from gun



- Lubricates and protects
- Ideal for use on plastics and rubbers
- Transparent
- 360° aerosol

Colour options: CL Clear

ADHESIVES & ACTIVATORS









SOUDAFOAM GAP FILLER WITH GENIUS GUN • Volume yield FEICA TM1003 -750ml Gun Grade: 34L • Acoustic rating ISO 717-1: 58 dB • Thermal conductivity DIN 52612: 37mW/mK Size • Application temperatures: +5C to +30C EXPFOAM600 600ml

TRIM MOUNTING TAPES / FILLERS / WIPES

CLEANERS / CLEANING PRODUCTS









chemicals



solvent based, PVC resin for sealing, bonding and filling Easy to tool and sand PVC and PVC-U materials. Resistant to UV, rain, snow and ozone and many or sagging

SOUDAFIL900



Repair

express

- An ultra lightweight filler for gaps and cracks
- Sets hard with no shrinkage
- Overpaintable



Black		
Code	Size	Length
11050BDSX	1mm x 10mm	50m
21025BDSX	2mm x 10mm	25m
31020BDSX	3mm x 10mm	20m
41015BDSX	4mm x 10mm	15m
51012BDSX	5mm x 10mm	12m
White		
11050WDSX	1mm x 10mm	50m
21025WDSX	2mm x 10mm	25m
31020WDSX	3mm x 10mm	20m
510212WDSX	5mm x 10mm	12m



- Super strong and soft cloth like fabric
- Cleans up oil, grease, ink, paint, silicones, or uncured PU foam
- Stays wet and useable for over an hour



- Super strong fabric rough on one side, soft on the other
- 3-in-1 action for efficient cleaning-Lifts, Cleans, Protects
- Stays wet and useable for over an hour

Swipex super **SWIPEXMEGA** cleaning wipes

Swipex mega wipes

woven wipes Multi-purpose use • Removes oil, sealant adhesive stains,

• Heavy-duty non-

grease etc. from

113551

hands





PVCCLEANER

PVC-U Frame cleaner



- Professional fast acting, heavy duty industrial cleaner Can be used on many
- surfaces including PVC-U windows and doors, soffits and most plastic products

PVCCREAMCL

PVC-U Cream cleaner



- · Removes ingrained dirt, stains and pollution from PVC-U surfaces
- Suitable for PVC-U roofline, windows, doors and more

PVCSPRAYCLEANER

PVC-U Aerosol spray cleaner 750ml



· Removes ingrained dirt, marks and residues

GLASMIRSPRAY

Glass & Mirror Aerosol spray cleaner





 Foaming action provides excellent coverage

	. •	
Code	Size	
CTISS 200	Small (180mm x 120mm)	
CTISS 145	Medium (180mm x 150mm)	
CTISS 260	Large (230mm x 285mm)	

- For use with our cleaning and restoration products
- Available in 3 sizes

Cream cleaner

GLASSMIRROR

1 litre

PVC-U Cream cleaner

• Non-smearing glass cleaner



	Code	Size	
	CCLEAN1	1L	
Restore and revive PVC-U surfaces		d revive PVC-U surfaces	

Solvent- free

Glass cleaner




Code	Size
GCLEAN1	1L
GCLEAN25	25L

Glass cleaner



Code	Size
SCLEAN1	1L
SCLEAN5	5L
SCLEAN1-10	HEAVY DUTY 1L



30mm & 40mm fixing pins

Code	Size
FP30	30mm
FP40	40mm

Colour options:

WH White / BL Black / BR Brown / BE Beige / O Oak / RW Rosewood / GY Grey / WLO1 Irish Oak / CR Cream / T1 Chartwell Green* / SGY3 Slate Grey* / GYY Anthracite Grey / BG Balmoral* (* Made to order)



50mm & 65mm fixing nails

Code	Size
FN50	50mm
FN65	65mm

Colour options:

WH White / BL Black / BR Brown / O Oak / RW Rosewood / GY Grey / WLO1 Irish Oak / CR Cream / T1 Chartwell Green* / SGY3 Slate Grey* / GYY Anthracite Grey / BG Balmoral* (* Made to order)

Cladding pins 200 pack

30mm

Cladding pins	
Code	Size
CP 25	25mm


CP 30

FIXING SCREWS




Code	Size	Qty
PSZY5050	5.00 x 50mm	BOX200
PSZY5060	5.00 x 60mm	BOX200
PSZY5070	5.00 x 70mm	BOX200
PSZY5080	5.00 x 80mm	BOX200
PSZY50100	5.00 x 100mm	BOX100

BAY POLE SCREWS



Code	Size	Qty
PTSD4880	4.8mm x 80mm	100 pack
PTSD4890	4.8mm x 90mm	100 pack
PTSD.4850	4.8mm x 50mm	200 pack
PTSD.4860	4.8mm x 60mm	200 pack
PTSD.4870	4.8mm x 70mm	200 pack

Hardened, yellow zinc-plated, multi-purpose screws designed for use on a variety of materials such as hardwood, chipboard and MDF, without the need for pre-drilling.



Con-sert screw fixings

Code	Size	Qty
CS 7560	7.5 x 60mm	100 pack
CS 7580	7.5 x 80mm	100 pack
CS 75100	7.5 x 100mm	100 pack
CS 75120	7.5 x 120mm	100 pack
CS 75150	7.5 x 150mm	100 pack
CS 75180	7.5 x 180mm	100 pack
Caps		
CAPSHWH	White	100 pack
CAPSHBK	Black	100 pack
CAPSHBR	Brown	100 pack

WALL PLUGS



- All-purpose lightweight fixings
- Colour coded plugs for use with 3-10mm or 4-8 gauge screws
- Cost effective solution for lightweight applications

Code	Size	Qty
REDPLUG	5.5mm red	100 pack
BROWNPLUG	7mm brown	100 pack

- Con-sert range offers the option of concrete fasteners with or without anchors
- Screw threads directly into both frame and masonry eliminating the need for a plug

4mm ı	mm multi-purpose screws				
Code	Size	Qty			
MP 4025	4mm x 25mm	200 pack			
MP 4030	4mm x 30mm	200 pack			
MP 4040	4mm x 40mm	200 pack			
MP 4050	4mm x 50mm	200 pack			
MP 4060	4mm x 60mm	200 pack			
MP 4070	4mm x 70mm	200 pack			

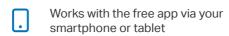
5mm multi-purpose screws			
MP 5025	5mm x 25mm	200 pack	
MP 5030	5mm x 30mm	200 pack	
MP 5040	5mm x 40mm	200 pack	
MP 5050	5mm x 50mm	200 pack	
MP 5060	5mm x 60mm	200 pack	
MP 5070	5mm x 70mm	200 pack	
MP 5080	5mm x 80mm	100 pack	
MP 5090	5mm x 90mm	100 pack	
MP 50100	5mm x 100mm	100 pack	

-- 96



SumUp Air Card Reader Card payments made easy

The perfect partner for your business.
Accept payments in-store or on the go,
wherever your business takes you.
No monthly fees. No contractual
obligations. Just a 1.69% transaction fee.





Accept all major debit and credit cards.
Apple pay and Google Pay compatible.

No fixed costs or contractual obligations. 1.69% transaction fee. Any card.

Sign up in minutes. 100% online. No paperwork.

































SHOP ONLINE eurocell.co.uk/shop



CALL US 08000 77 88 88



IN BRANCH eurocell.co.uk/branch-finder

FOLLOW US ONLINE:













Product specifications are subject to change without notification. Please also note that colours show are illustrative only, as the printing process does not allow 100% accurate colours to be reproduced.



