

All dimension must be checked on site and any discrepancies reported to Guttermaster Ltd. prior to commencement of site work.

Do not scale from this drawing - use figured dimensions only.

This drawing remains the property of Guttermaster Ltd. and must not be copied or disclosed to a third party without prior consent.

If in doubt ask!

Assembly Recommendations:

P.V.C. isolating tape to be placed between dissimilar metal surfaces.

Use austenitic stainless steel fasteners with low profile heads where dissimilar metals are present - Supplier SFS Intec, Irius fixings.

Pre-drill holes for fixings. 1mm clearence around fixing to allow for expansion and thus prevent profile distortion.

Allow 1mm per metre expansion gap between profile lengths (e.g. 3mm gap between 3000mm profile lengths).

Apply low-modulus silicone sealant between union and profile.

For project specific requirements please contact Guttermaster Ltd.

GUTTERmaster

ALUMINIUM IN CONSTRUCTION

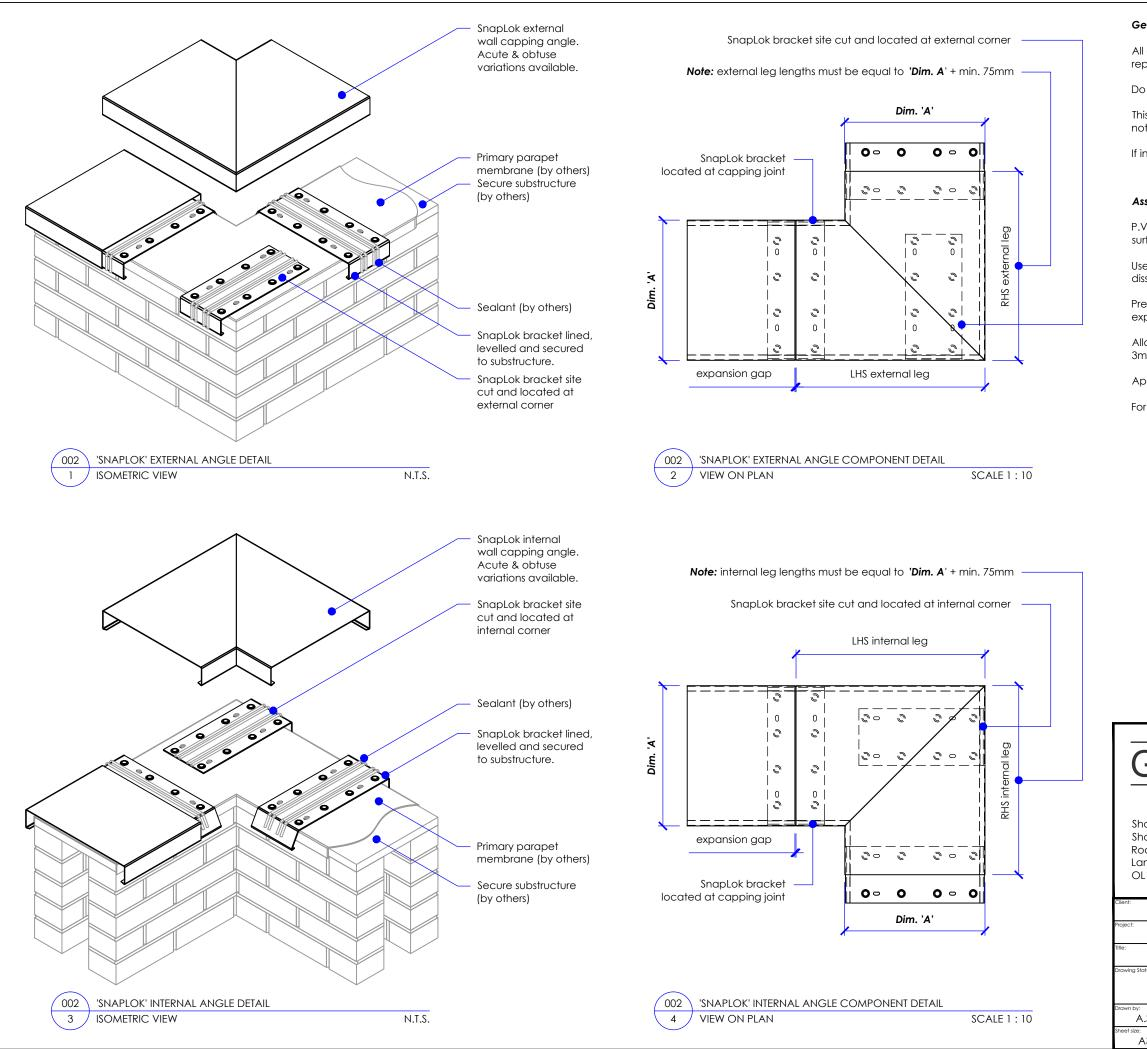
Shawclough Trading Estate, Shawclough Road, Rochdale, Lancashire. OL12 6ND Tel: 01706 869550 Fax: 01706 869551

e-mail: technical@guttermaster web: www.guttermaster.co.uk

TYPICAL LAID LEVEL SNAPLOK CAPPING DETAIL

_

	Checked by:	Date:	Approved by:	Date:
S.	-	01-03-2012	-	-
	Scale:	Sheet No. (of sheets):	Drawing No:	Revision:
٨3	as shown	1 (of 1)	SL-01-001	-



All dimension must be checked on site and any discrepancies reported to Guttermaster Ltd. prior to commencement of site work.

Do not scale from this drawing - use figured dimensions only.

This drawing remains the property of Guttermaster Ltd. and must not be copied or disclosed to a third party without prior consent.

If in doubt ask!

Assembly Recommendations:

P.V.C. isolating tape to be placed between dissimilar metal surfaces.

Use austenitic stainless steel fasteners with low profile heads where dissimilar metals are present - Supplier SFS Intec, Irius fixings.

Pre-drill holes for fixings. 1mm clearence around fixing to allow for expansion and thus prevent profile distortion.

Allow 1mm per metre expansion gap between profile lengths (e.g. 3mm gap between 3000mm profile lengths).

Apply low-modulus silicone sealant between union and profile.

For project specific requirements please contact Guttermaster Ltd.

GUTTERmaster

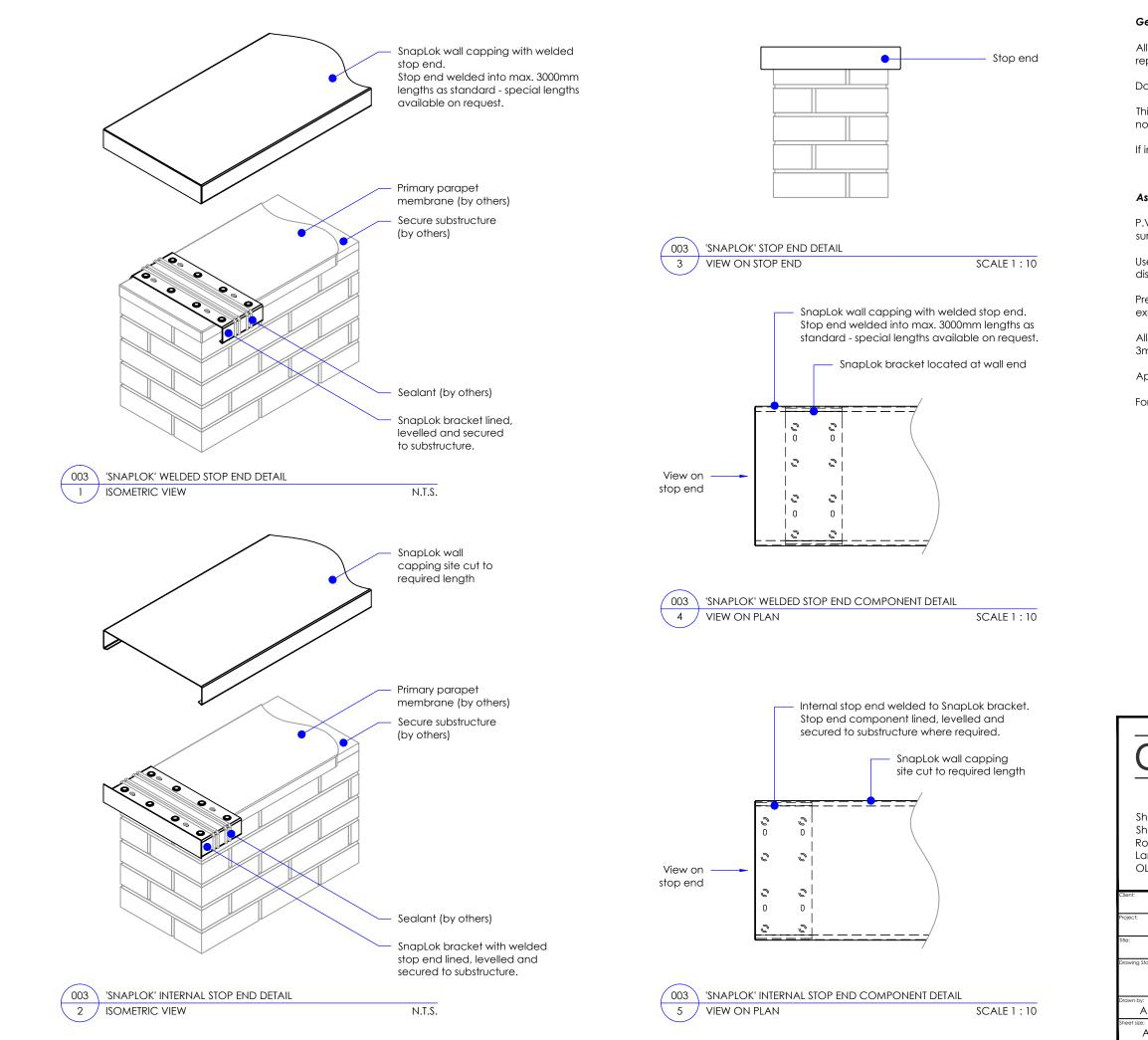
ALUMINIUM IN CONSTRUCTION

Shawclough Trading Estate, Shawclough Road, Rochdale, Lancashire. OL12 6ND Tel: 01706 869550 Fax: 01706 869551

e-mail: technical@guttermaster web: www.guttermaster.co.uk

-TYPICAL LAID LEVEL SNAPLOK CAPPING CORNER DETAILS

	Checked by:	Date:	Approved by:	Date:
.S.	-	01-03-2012	-	-
	Scale:	Sheet No. (of sheets):	Drawing No:	Revision:
٨3	as shown	1 (of 1)	SL-01-002	-



All dimension must be checked on site and any discrepancies reported to Guttermaster Ltd. prior to commencement of site work.

Do not scale from this drawing - use figured dimensions only.

This drawing remains the property of Guttermaster Ltd. and must not be copied or disclosed to a third party without prior consent.

If in doubt ask!

Assembly Recommendations:

P.V.C. isolating tape to be placed between dissimilar metal surfaces.

Use austenitic stainless steel fasteners with low profile heads where dissimilar metals are present - Supplier SFS Intec, Irius fixings.

Pre-drill holes for fixings. 1mm clearence around fixing to allow for expansion and thus prevent profile distortion.

Allow 1mm per metre expansion gap between profile lengths (e.g. 3mm gap between 3000mm profile lengths).

Apply low-modulus silicone sealant between union and profile.

For project specific requirements please contact Guttermaster Ltd.

GUTTERmaster

ALUMINIUM IN CONSTRUCTION

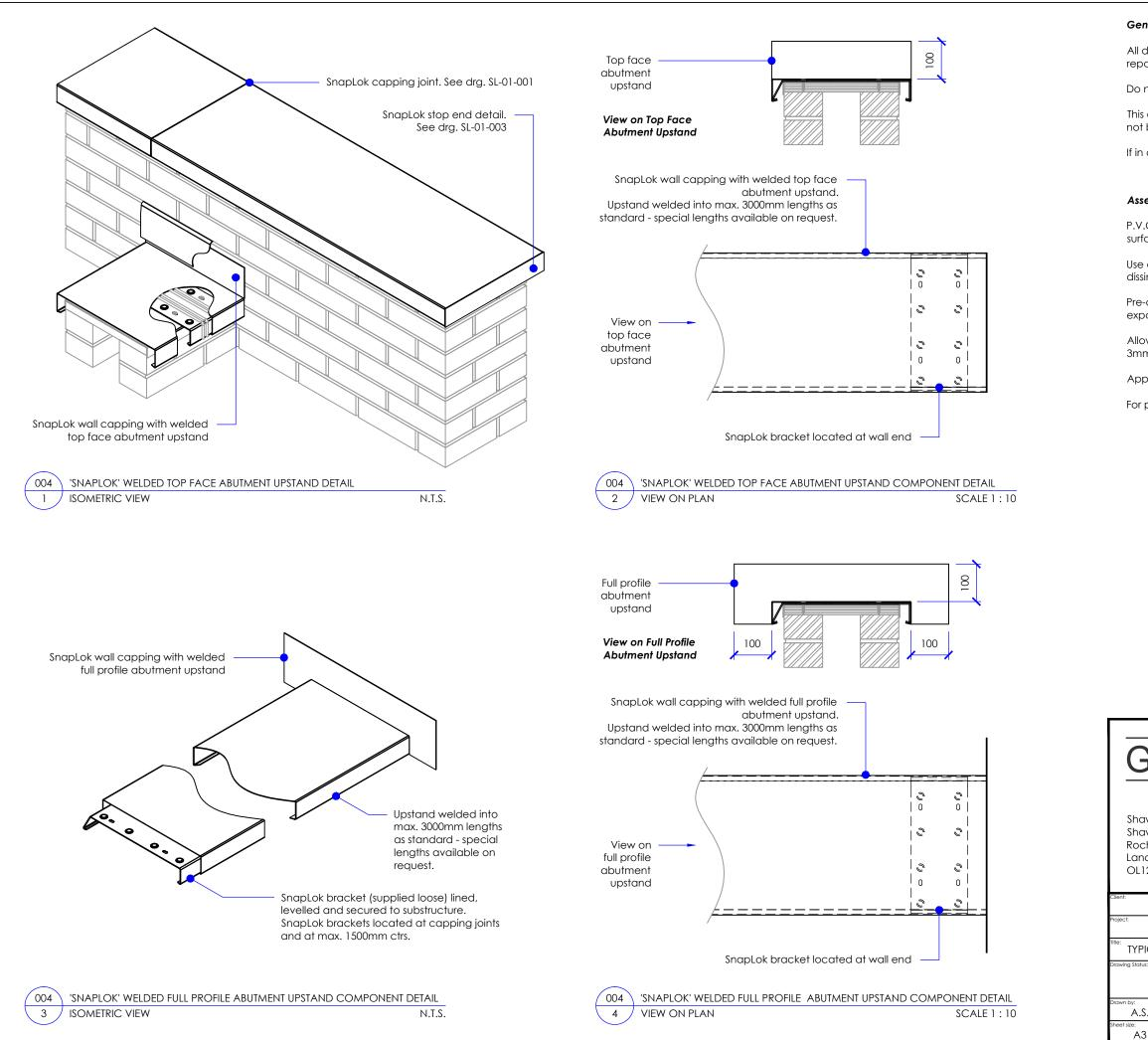
Shawclough Trading Estate, Shawclough Road, Rochdale, Lancashire. OL12 6ND Tel: 01706 869550 Fax: 01706 869551

e-mail: technical@guttermaster web: www.guttermaster.co.uk

-TYPICAL LAID LEVEL SNAPLOK CAPPING STOP END DETAILS

_

	Checked by:	Date:	Approved by:	Date:
S.	-	01-03-2012	-	-
	Scale:	Sheet No. (of sheets):	Drawing No:	Revision:
43	as shown	1 (of 1)	SL-01-003	-



All dimension must be checked on site and any discrepancies reported to Guttermaster Ltd. prior to commencement of site work.

Do not scale from this drawing - use figured dimensions only.

This drawing remains the property of Guttermaster Ltd. and must not be copied or disclosed to a third party without prior consent.

If in doubt ask!

Assembly Recommendations:

P.V.C. isolating tape to be placed between dissimilar metal surfaces.

Use austenitic stainless steel fasteners with low profile heads where dissimilar metals are present - Supplier SFS Intec, Irius fixings.

Pre-drill holes for fixings. 1mm clearence around fixing to allow for expansion and thus prevent profile distortion.

Allow 1mm per metre expansion gap between profile lengths (e.g. 3mm gap between 3000mm profile lengths).

Apply low-modulus silicone sealant between union and profile.

For project specific requirements please contact Guttermaster Ltd.

GUTTERmaster

ALUMINIUM IN CONSTRUCTION

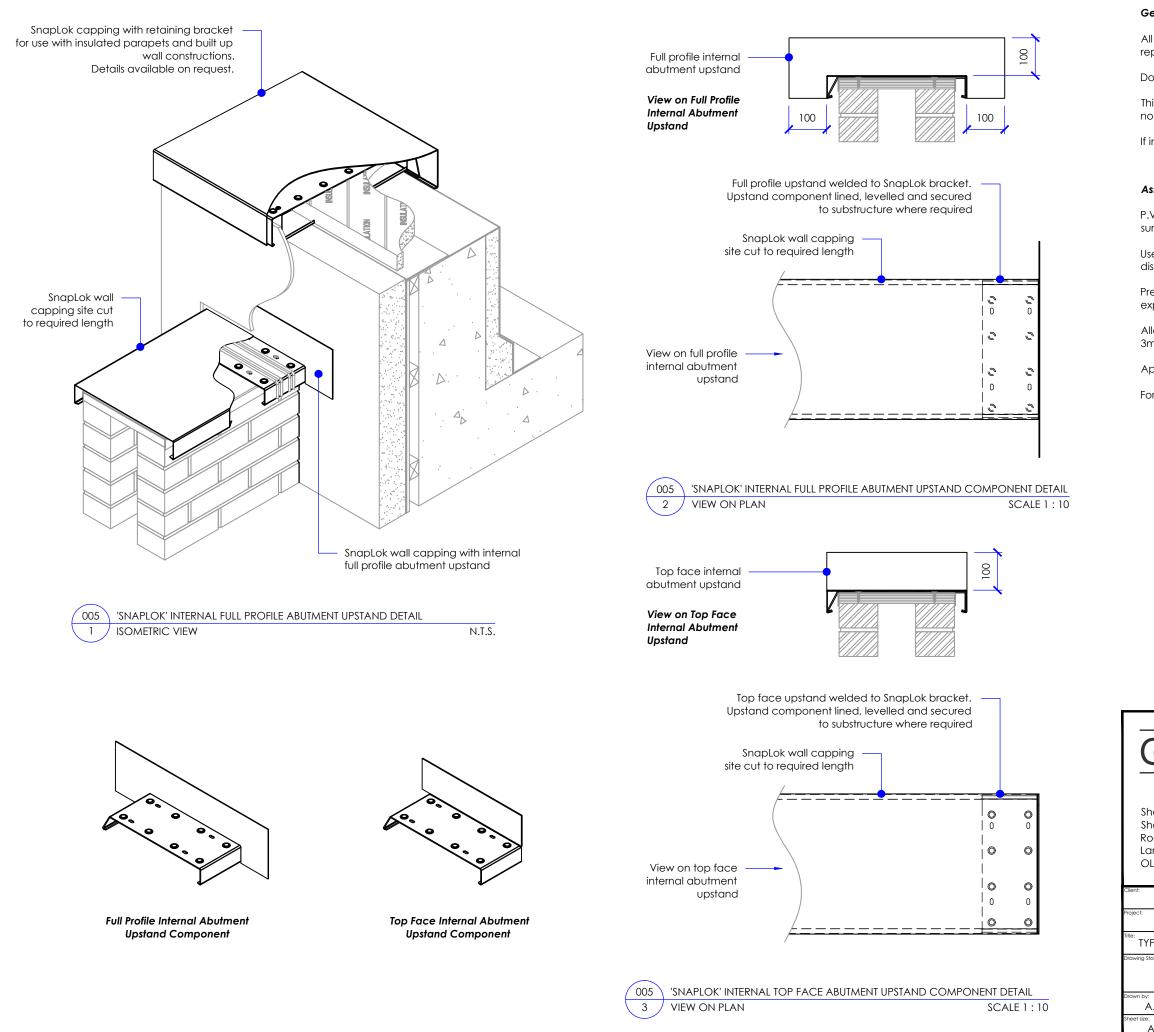
Shawclough Trading Estate, Shawclough Road, Rochdale, Lancashire. OL12 6ND Tel: 01706 869550 Fax: 01706 869551

e-mail: technical@guttermaster web: www.guttermaster.co.uk

TYPICAL LAID LEVEL SNAPLOK CAPPING WELDED ABUTMENT DETAILS

-

	Checked by:	Date:	Approved by:	Date:
S.	-	01-03-2012	-	-
	Scale:	Sheet No. (of sheets):	Drawing No:	Revision:
43	as shown	1 (of 1)	SL-01-004	-



All dimension must be checked on site and any discrepancies reported to Guttermaster Ltd. prior to commencement of site work.

Do not scale from this drawing - use figured dimensions only.

This drawing remains the property of Guttermaster Ltd. and must not be copied or disclosed to a third party without prior consent.

If in doubt ask!

Assembly Recommendations:

P.V.C. isolating tape to be placed between dissimilar metal surfaces.

Use austenitic stainless steel fasteners with low profile heads where dissimilar metals are present - Supplier SFS Intec, Irius fixings.

Pre-drill holes for fixings. 1mm clearence around fixing to allow for expansion and thus prevent profile distortion.

Allow 1mm per metre expansion gap between profile lengths (e.g. 3mm gap between 3000mm profile lengths).

Apply low-modulus silicone sealant between union and profile.

For project specific requirements please contact Guttermaster Ltd.

GUTTERmaster

ALUMINIUM IN CONSTRUCTION

Shawclough Trading Estate, Shawclough Road, Rochdale, Lancashire. OL12 6ND Tel: 01706 869550 Fax: 01706 869551

e-mail: technical@guttermaster web: www.guttermaster.co.uk

TYPICAL LAID LEVEL SNAPLOK CAPPING INTERNAL ABUTMENT DETAILS

_

-

	Checked by:	Date:	Approved by:	Date:
.S.	-	01-03-2012	-	-
	Scale:	Sheet No. (of sheets):	Drawing No:	Revision:
٨3	as shown	1 (of 1)	SL-01-005	-