

## Amber DT-One Thermostat

The Amber DT-One Touch Thermostat is a programmable touch screen thermostat, designed to be used with wet and electrical underfloor heating.

It allows you to set six events per day with corresponding pre-set temperatures in blocks of 5/2, 6/1, or 7/0 day programming. With a choice of either 'manual' or 'period control' mode.

The thermostat comes with energy saving functions such as sensor setup and frost protection mode, to help reduce heating costs.



## Benefits

- Touch screen operation
- Six event programming
- Sensor setup
- Frost protection mode

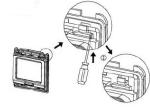
Screen lock

• 2-year warranty

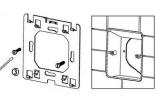
Туре	Value
Supply voltage	230V
Power consumption	2W
Max. current	16A
Housing material	Anti-inflammable PC
Ambient temperature	-5 – 50°C
IP class	IP20



1. Release the front cover by inserting a screwdriver into bottom crack



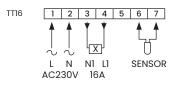
**2.** Take the backing plate apart as shown above



**3.** Install the thermostat into the electrical connection box with screws



**4.** Install the housing cover and lock the external frame



The thermostat must be installed by a fully qualified electrician and all wiring must meet most recent wiring regulations.

The thermostat must be installed within a 47mm single-gang back box.