

CARS & LIGHT VEHICLES

ALUMINIUM For hard finishes

FACTA B

# 7500 Series FLOOR ACCESS COVERS



# Non-fire rated, aluminium floor access covers for hard finishes

# FEATURES & BENEFITS

- Covers can be fitted quickly and unobtrusively into all types of hard floor finishes: ceramic tiles, marble, terrazzo, resin or parquet
- Medium duty access cover, up to 5 tonne pneumatic tyre wheel load, FACTA B (cars and light delivery vehicles)
- Unique patented cover sections are tapered for easy removal, and frame sections give a good key to bedding mortar
- Triple sealed covers with socket head securing bolts as standard
- A top edge dirt seal helps to prevent dirt, grout or grinding waste penetrating the joint between the cover and the frame
- Lifting blocks are anchored to the inner frame
- Stainless steel securing bolts are stiletto heel proof
- Optional brass, stainless steel or coloured high impact PVC show edge on aluminium 7500 series is continuously secured; there are no fasteners to rust or break

# >> 7500 SERIES ALUMINIUM FLOOR ACCESS COVERS

### Size

- Precision made to measure using the Howe Green patented system to avoid distortion
- Manufactured in any size between the stated maximum and minimum dimensions
- Available as a single cover, ducts with branches or multi -part configuration
- Manufactured in the UK to BS EN ISO 9001

### Weight

- A 7500 series floor access cover weighs approx 155kg/m<sup>2</sup> when filled with concrete
- The weight of the access cover should be taken into account where ease of handling is an important consideration
- In all cases reference should be made to the Manual Handling Operations regulations 1992, which implement European Directive 90/269/EEC
- Howe Green's Cover Skate provides a safe and easy method of lifting and moving heavy floor access covers



**SAFE ACCESS ALL AREAS** 

# 7500 Series ALUMINIUM SINGLE COVER

# >>> FLOOR ACCESS COVERS FOR CARS AND LIGHT DELIVERY VEHICLES

#### Typical floor finishes

• Ceramic tiles, marble, terrazzo, concrete, resin, wood and all hard floors

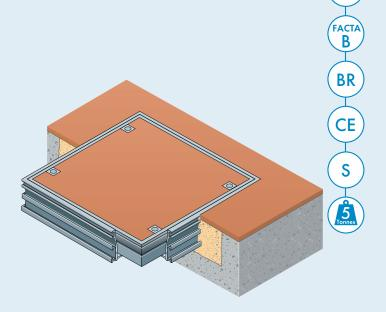
#### Performance

- Medium duty up to 5 tonne pneumatic tyre wheel load, FACTA B (cars and light delivery vehicles)
- More information can be found at www.howegreen.com

#### Options

- Every cover is available with a choice of aluminium or brass show edge and matching lifting blocks
- Colouredge high impact PVC edges are available in a range of seven colours with aluminium lifting blocks
- Stainless steel or steel baseplate and reinforcement
- Unsealed with blanking bolts

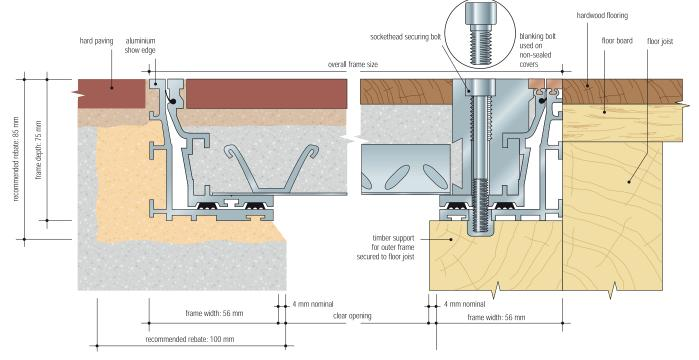
See www.howegreen.com for more information



AL

NFR

#### Cross section showing concrete and timber sub-floors (scale 1:2)



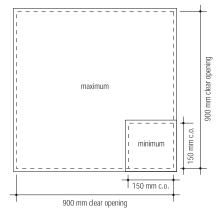
#### Size

• Overall frame size = clear opening + 120 mm eg 600 x 900 mm clear opening = 720 x 1020 mm overall frame. Subject to correct infill/installation

#### Weight

 A 7500 series cover when filled with concrete weighs approx. 155kg/m<sup>2</sup>

#### Maximum / minimum sizes



# 7500 Series ALUMINIUM DUCT COVER

### >>> FLOOR ACCESS COVERS FOR CARS AND LIGHT DELIVERY VEHICLES

#### **Typical floor finishes**

• Ceramic tiles, marble, terrazzo, concrete, resin, wood and all hard floors

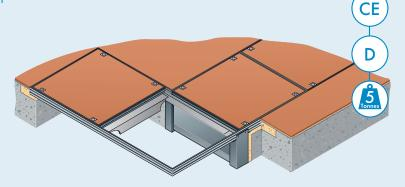
#### Performance

- Medium duty up to 5 tonne pneumatic tyre wheel load, FACTA B (cars and light delivery vehicles)
- More information can be found at www.howegreen.com

#### Options

- Every cover is available with a choice of aluminium or brass show edge and matching lifting blocks
- Colouredge high impact PVC edges are available in a range of seven colours with aluminium lifting blocks
- Stainless steel or steel baseplate and reinforcement
- Unsealed with blanking bolts

See www.howegreen.com for more information



AL

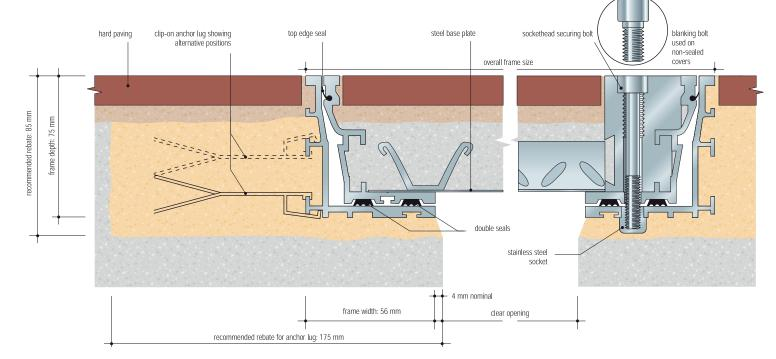
NFR

FACTA

В

BR

#### Cross section showing anchor lugs and locking/lifting detail (scale 1:2)

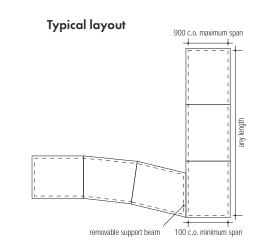


#### Size

 Overall frame size = clear opening + 120 mm e.g. 550 mm clear opening = 670 mm overall frame width. Subject to correct infill/installation

#### Weight

• A 7500 series cover when filled with concrete weighs approx. 155kg/m<sup>2</sup>



# 7500 Series ALUMINIUM MULTIPART COVER

# >>> FLOOR ACCESS COVERS FOR CARS AND LIGHT DELIVERY VEHICLES

#### Typical floor finishes

• Ceramic tiles, marble, terrazzo, concrete, resin, wood and all hard floors

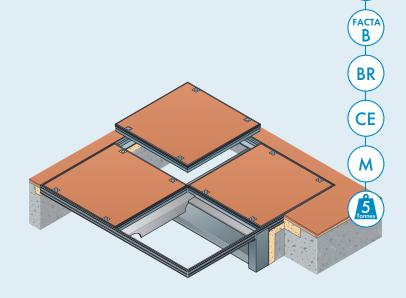
#### Performance

- Medium duty up to 5 tonne pneumatic tyre wheel load, FACTA B (cars and light delivery vehicles)
- More information can be found at www.howegreen.com

#### Options

- Every cover is available with a choice of aluminium or brass show edge and matching lifting blocks
- Colouredge high impact PVC edges are available in a range of seven colours with aluminium lifting blocks
- Stainless steel or steel baseplate and reinforcement
- Unsealed with blanking bolts

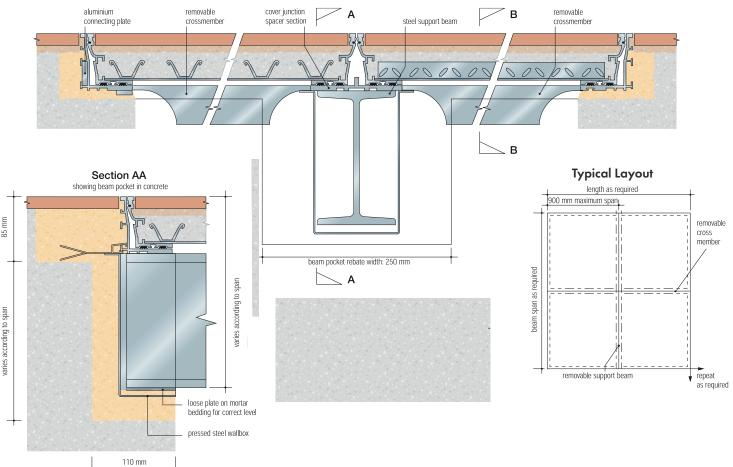
See www.howegreen.com for more information



AL

NFR

#### Cross section showing removable support beam and cross members (scale 1:5)



### >> CONTACT US

#### **Sales Enquiries**

+44(0)1920 463 230 info@howegreen.co.uk www.howegreen.com Innovation drive, Wolverhampton, West Midlands, WV9 5GA, UK



(in

f