SPECIFICATION GUIDE FOR HOTELS & HOSPITALITY

PREMIUM ENTRANCE MATTING SYSTEMS

First impressions last





SPECIFYING THE MOST APPROPRIATE ENTRANCE MATTING SYSTEM

Entrance matting systems are both an aesthetic and a safety product, playing a crucial role in removing dirt and moisture from footfall traffic and wheels. This important function improves public safety in buildings by:

- > Helping to prevent slips and trips
- > Prolonging the life of surrounding floor finishes
- > Improving hygiene levels
- > Reducing cleaning requirements

THE '**TOP CLEAN**®' ENTRANCE MATTING RANGE FROM GEGGUS

Entrance matting systems not only have to perform by keeping an area clean and safe, but they also have to complement the overall look and feel of an entrance area. GEGGUS TOP CLEAN[®] aluminium entrance mats perform all these tasks effortlessly.

They effectively capture dirt and moisture within a matwell recess to provide a safe and effective barrier, helping to reduce the risk of slips, trips, and falls - while enhancing the overall aesthetics of their surroundings. In doing this, aluminium matting systems also help keep cleaning and maintenance costs down, ensuring that reception areas and internal floors always look at their best.



WHERE ARE ENTRANCE MATTING SYSTEMS USED?

With the right specification, an effective entrance matting system can help to achieve a substantial reduction in the quantities of dirt and moisture that get into a building. Entrance mats minimise the danger of slipping on wet floors and reduce regular cleaning costs.

Entrance mats are not only used in entrances and other places of access to a building. With a wide range of mat combinations, they are also effective in other areas where particularly large quantities of dirt are to be found. This diagram illustrates how our diverse range of entrance matting systems can be put to good use in a building.


ZONE 2






Ribbed Carpet and Scraper Bar

ZONE 2



Ribbed Carpet and Brush Strip







Grooved Rubber and Cassette Brush







ZONE 1

Grooved Rubber

ZONE 1



ZONE 1 ZONE 2



ZONE

70NF



Grooved Rubber and




GEGGUS ENTRANCE MATTING SYSTEMS KEEP HOTEL & SPA RECEPTION AREAS LOOKING PRISTINE AND PROTECT CUSTOMERS AND STAFF FROM SLIPS AND TRIPS.

Suitable for medium to high daily footfalls, Geggus offers a wide range of hotel and hospitality entrance matting systems for reception and public areas, swimming pools and health spas.

Geggus entrance mats are robust, hard wearing, and able to withstand the rigours of heavily trafficked areas, including suitcases, luggage trolleys and carts.



GEGGUS Top Clean entrance mats come with a ten year, product, and material defect warranty, providing assurance to the longevity of our entrance matting systems.



THE GOLD STANDARD



FOR HOTEL & SPA TOP CLEAN TREND®

The Ultimate Solution: for hotels and other premises in the hospitality sector that experience medium to high daily footfalls, we recommend specifying: Top Clean TREND Ribbed Carpet and Brush Strip, for indoor use. Additional option: include hotel names, logos, and key colours to reflect their brand identity.



NBS Source

BIM READY

Ribbed Carpet (UV-resistant heavy duty polypropylene), available in the following colours:

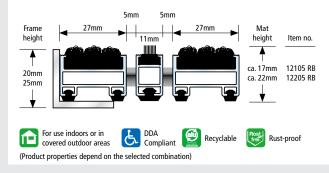
	المراجع المراجع محمد المراجع ال محمد المراجع ال	and the state of t	Sources and so										ti vet petiti petiti petiti urtik partik, Bancarda seritari
130 Black	010 Anthra- cite	021 Dark Grey	020 Light Grey	030 Mottled Beige	040 Mottled Blue	050 Green	060 Blue	070 Red	080 Sand	090 Brown	100 Blue- Grey	110 Mauve	120 Blue- Violet

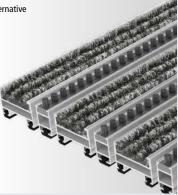
Go to the product: https://www.geggus.co.uk/products/entrance-mats/premium-aluprofilemats/top-clean-trend

Indoor	Height	Traffic	Mat Laid supported	Mat Laid Self- supported	Load Per Wheel	Wheel Chair	Lug- gage Trolley	Shop- ping Trolley	Trans- port Trolley	Lift Truck	Car	Fork Lift Truck
-	12 mm	normal	6,000 kg	-	200 kg			-	-	-	-	-
	17 mm	medium	5,000 kg	200 kg	210 kg					-	-	-
	22 mm	medium	5,000 kg	300 kg	220 kg						-	-
	27 mm	medium	5,000 kg	500 kg	220 kg							-
ALL PROFI	LES FEATUR	RE HIGHLY E	FFECTIVE IN	IPACT SOUN	ID INSULAT	ION.						

Top Clean TREND® with Ribbed Carpet and Brush Strip

The ribbed carpet and brush strip inserts are a standard specification for an urban area, for alternative combination options please see the next page.





for hotel & spa TOP CLEAN BRUSH



NBS Source

The Ultimate Solution: for hotels and other premises in the hospitality sector that experience medium to high daily footfalls, we recommend specifying: Top Clean BRUSH for outdoor use.

Brush Strips made of robust polyamide 6. Available in the following colours:

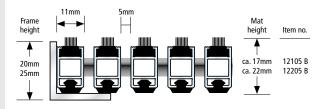


Go to the product: https://www.geggus.co.uk/products/entrance-mats/premium-aluprofilemats/top-clean-brush


Outdoor	Height	Traffic	Mat Laid supported	Mat Laid Self- supported	Load Per Wheel	Wheel Chair	Lug- gage Trolley	Shop- ping Trolley	Trans- port Trolley	Lift Truck	Car	Fork Lift Truck
	17 mm	medium	4,000 kg	400 kg	100 kg	-				-	-	-
	22 mm	medium	4,000 kg	400 kg	100 kg	-				-	-	-
ALL PROF	ALL PROFILES FEATURE HIGHLY EFFECTIVE IMPACT SOUND INSULATION.											

Top Clean BRUSH

Brush strips are a robust, efficient cleaning concept for outdoor areas removing dirt before entering a building.

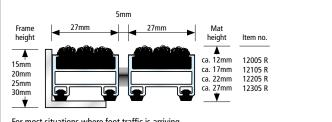






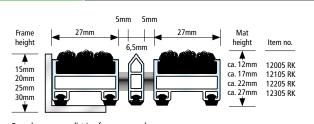


INDOOR: Top Clean TREND[®] with Ribbed Carpet



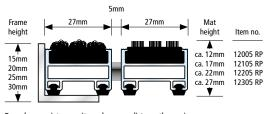
For most situations where foot traffic is arriving from predominantly concrete and asphalt surfaces.

INDOOR: Top Clean TREND[®] with Ribbed Carpet and Scraper Bar



For when coarse dirt is of concern and additional stability is required for passing trollies etc.

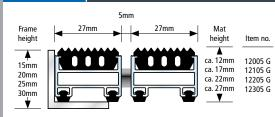
INDOOR: Top Clean TREND[®] with Ribbed Carpet and Cassette Brush



For when moisture, grit, and coarse dirt are the main concern and there is no external mat in Zone 1. Also suitable for zone 2.

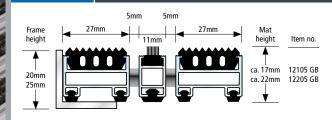


OUTDOOR: Top Clean TREND[®] with Grooved Rubber



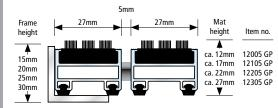
For the external mat in zone 1, where foot traffic is arriving from predominantly concrete and asphalt surfaces.

OUTDOOR: Top Clean TREND[®] with Grooved Rubber and Brush Strip



For the external mat in Zone 1 where foot traffic is arriving from hard surfaces but with an element of gravel.

OUTDOOR: Top Clean TREND[®] with Cassette Brush



For the external mat in Zone 1 where foot traffic is arriving from surfaces with mud and gravel.





NEED HELP WITH YOUR SPECIFICATION?

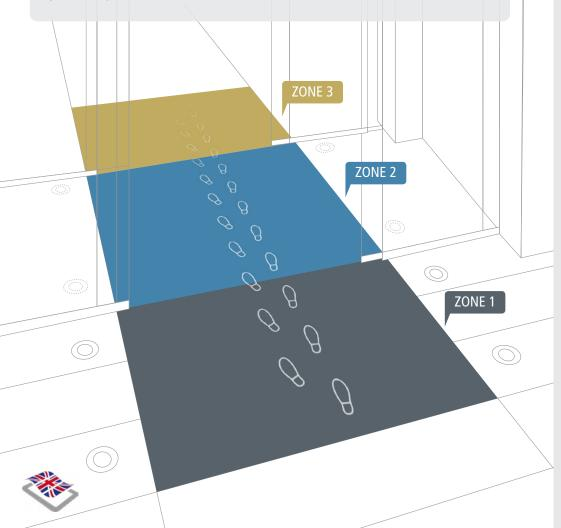
Call us and let our specification consultant help. Free custom samples available on request. contact@geqgus.co.uk · Tel 01761 419427

FOR SYSTEMATIC PROTECTION. ASSURED VALUE FOR MONEY.

Our 3-zone solution takes dirt collection to a new dimension. With a universal design, our entrance matting systems work seamlessly together, enabling a complete 'through solution' to be created from outside to indoors, to provide a series of individual 'clean-off' zones.

Step by Step: Our profile inlays with combinations of materials ensure that moisture and coarse dirt are reliably removed from shoe soles and not carried further indoors – before people actually enter the building and specifically in frequently used entrance areas.

We also take a systematic approach to the issue of safety. Protection against moisture and dirt, together with the anti-slip function, lead to a lasting reduction in the risk of accidents and ensure greater safety.



THREE CLEAN-OFF ZONES. COMBINED IN A SINGLE SOLUTION.

https://www.geggus co.uk/products/ cleanoff-zones

DIRT INGRESS

OUTDOOR AREA	INTERMEDIATE ZONE	INDOOR AREA
Absorption of coarse dirt: Removal of dirt before entering the building	Frequently used entrance areas: Efficient removal of even large quantities of dirt	Absorption of fine dirt: Reliable protection against fine dirt particles an residual moisture
Effect: Increased effectiveness of subsequent entrance mats	Effect: Reinforced protection function in combination with zone 1 entrance mats	Effect: Lasting absorption of persistent dirt and moisture
Advantage: Protection against coarse dirt and moisture	Advantage: Protection against coarse dirt and moisture	Advantage: Additionally reduces dirt and moisture, and stops it being carried into the building
PRODUCTS: Matting systems for outdoor areas	PRODUCTS: Matting systems for indoor areas Matting systems for outdoor areas	PRODUCTS: Matting systems for indoor areas
	THE ADVANTAGES AT – Substantial reductio – Clear decrease in cl – Protection of adjoin – Long-term preserva	on of dirt ingress eaning costs
		:

	COARSE DIRT	INTERMEDIATE ZONE	FINE DIRT MOISTURE
DIRT ABSORPTION	normal	medium	high
TOTAL MAT LENGTH (recommended)	3-5 m	6-7 m	8-10 m

CREATE A WOUR ENTRANCE AREA A MAJOR HIGHLIGHT.



EXPERTISE

Our planning, advice and implementation are based on experience and in-depth expertise.



IMPACT SOUND

Highly effective insulation technology, one of our core benefits.



DELIVERY

We'll deliver your order quickly, in just 8 working days.



WARRANTY

You benefit from a 10-year warranty and a high degree of reliability.



SUSTAINABLE

We conserve resources in production and work climate-consciously.




AWARD-WINNING

Our products are award-winning.







CONTACT



GEGGUS Entrance Matting UK 35C Fourth Avenue Westfield Industrial Estate Midsomer Norton Radstock BA3 4XE Tel 01761 419 427 contact@geggus.co.uk www.geggus.co.uk