


RISER DOORS





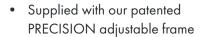
INTEGRA 4000 FR Series RISER DOORS with PRECISION ADJUSTABLE FRAME



Visually discreet, fire rated up to 120 minutes, concealed metal riser doors delivering the highest standards in third party fire certification, supplied with adjustable frames that require no packers for simple, faster and safer installations

Profab Access' INTEGRA 4000 FR Series range of riser doors provides access into jointless plaster, plasterboard wall and masonry walls where access to mechanical and electrical services is required. Specified in commercial, residential and public buildings where low maintenance access is required behind walls and ceilings, they deliver the highest standards in fire safety, security and practicality with minimal compromises on design.

BENEFITS









- · No packers are required for the frame installation
- For a faster and safer installation
- Factory applied intumescent strips to outer frame eliminate the need for additional intumescent mastic
- Bi-directionally tested for fire integrity from both sides
- Virtually invisible, for a discreet, seamless, aesthetic finish
- High performance range, for vertical use with frame and lock options
- Etched primed for decorating on site, to match adjacent finishes
- Fully recyclable at end of life

SAFE ACCESS ALL AREAS

>> TYPICAL DOOR CONFIGURATIONS



Full height single, double, triple and quad door leaf sets. 120 minutes fire rating. CERTIFIRE certification.

Construction

- CNC manufactured to order
- 1.5 mm frame and 1.2 mm door in electro-galvanised mild steel
- Fully welded frame
- Rockwool core door leaf
- Supplied with PRECISION adjustable frame for a simpler, faster and safer installation with no packers required
- During installation the frame will extend to the full size of the structural opening eradicating the need for additional packers
- Factory applied intumescent strips to outer frame eliminate the need for additional intumescent mastic
- 12.5 mm FireLine board door leaf backing
- All-in-one acoustic, intumescent and smoke seal
- Concealed continuous piano hinge
- Concealed 3 point lock (3PL) or Euro profile high security lock (3HS)
- Beaded frame (BF) or 25 mm picture frame (PF) to suit finishing requirements
- Fully powder coated matt RAL 9010, suitable for finishing on site
- CNC manufactured in the UK to ISO 9001:2015 and 14001:2015

Performance

- Fire tested to BS EN 1634-1:2014 + A1:2018
- Tested in an unlined shaft wall
- Fire rated up to 120 minutes
- Bi-directionally tested for fire integrity from both sides
- Smoke seal tested to BS476 Part 31.1



Fire rated



Deep plaster





Fire rated









3 point lock



High security 3 point lock





Bi-directionally



Options

- Single door (SD), double door (DD) and multi-leaf configurations
- Deep plaster frame (DPF) and dutch fold frame (DFF) on request
- Euro profile high security cylinder key lock (3HS)
- Visible or concealed escutcheon with suction cup
- Different ironmongery options available
- Left or right hand opening
- Shadow gap frame profiles
- Flush frame skirting profile
- Other RAL paint colours and textures available

MANUFACTURED TO ORDER

Our INTEGRA 4000 FR Series are made to order to suit site requirements in a range of configurations with a maximum leaf height of 3100 mm



Third party, bi-directional fire testing to ensure fire integrity

>> MULTI-POINT LOCKING OPTIONS









3PL: THREE POINT LOCKING

- i. T bar key: used to unlatch and pull door leaf open
- ii. Locking assembly: engages top, bottom and lock sides
- iii. White plastic collar and plug as standard (stainless steel collar optional)


3HS: THREE POINT HIGH SECURITY LOCKING

- i. T bar key: used to unlatch and pull door leaf open
- ii. Secondary locking
- iii. Euro profile cylinder lock
- iv. Locking assembly: engages top, bottom and lock sides
- v. White plastic collar and plug as standard (stainless steel collar optional)

3HSCE: CONCEALED LOCKING

- i. Magnetic escutcheon sits over the face of the lock for a concealed aesthetic finish
- ii. Easily removed with a small rubber sucker

>> FRAME PROFILES



Choice of frame profiles to suit application

PF: PICTURE FRAME

Ideal for retro fitting and finished areas

BF: BEADED FRAME

Ideal for tape and jointing or skim-coat plastering

DPF: DEEP PLASTER FRAME

Ideal for wet plastering/float and set

DFF: DUTCH FOLDED FRAME

Ideal for masonry and blockwork

For more information about our full range of third party fire rated access panels and riser doors visit: www.profabaccess.com

The INTEGRA 4000 FR Series range of riser doors supplied with Profab Access's patented PRECISION adjustable frame are bi-directionally fire tested to ensure fire integrity from both sides and are third party certified



Ask us for our latest test reports and certification to ensure legal compliance

The INTEGRA 4000 FR Series range of riser doors and PRECISION adjustable frames are designed and manufactured by Profab Access in our UK Factory

Our in-house manufacturing enables us to offer full flexibility in product design for projects that need to meet specific design criteria



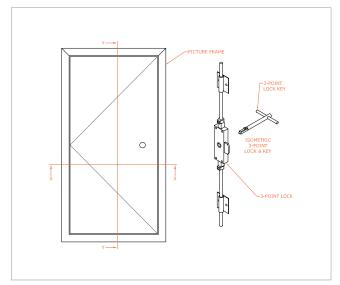


The Profab Access INTEGRA 4000 FR Series range of riser doors supplied with our PRECISION adjustable frame is available to download now as BIM objects for use in your current and future projects

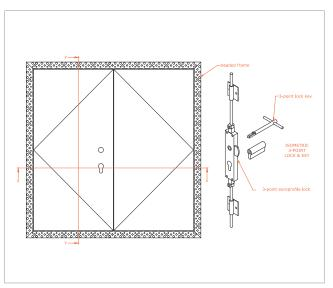




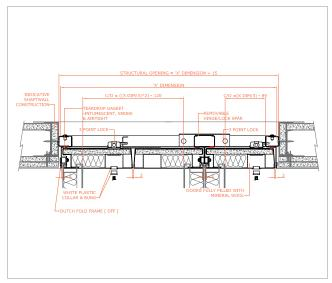
CAD DRAWINGS



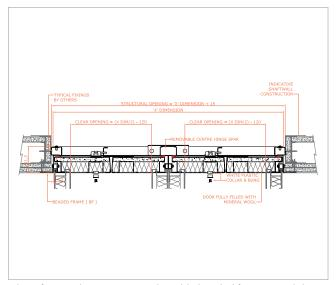
2 hour fire rated, picture frame, metal door, 3 point lock, single door 4000-2FR-PF-MD-3PL-SD



2 hour fire rated, beaded frame, metal door, 3 point high security lock, double door 4000-2FR-BF-MD-3HS-DD



2 hour fire rated, PRECISION adjustable dutch folded frame, metal door, 3 point lock, triple door 4000-2FR-ADFF-MD-3HL-TD



2 hour fire rated, PRECISION adjustable beaded frame, metal door, 3 point lock, quad door 4000-2FR-ABF-MD-3HL-CA4

CAD files for all product variants are available – please contact: technical@profabaccess.com

All of our digital resources can be downloaded from: www.profabaccess.com

Profab Access reserve the right to amend any of our published information and specifications deemed necessary as part of our continuous product development and improvement policy, without prior notice.

CONTACT US

Sales Enquiries +44(0) 1827 718 222

sales@profabaccess.com

www.profabaccess.com

Technical Enquiries +44(0) 1827 719 051 technical@profabaccess.com















ACCESS 360

FS 668263 EMS 668264

