BRICK CLAD CHIMNEYS

Brick, stone or render ready, the classic look.



We manufacture using bricks collected from site, guaranteeing a perfect match with the rest of the build. Our manufacturing is carried out in factory conditions to the highest standards of quality control.

10 year warranty

All of our chimney products (brick clad or GRP) are supplied with a 10 year product warranty (please request full terms and conditions). They have undergone extensive testing by BBA and Lucideon to standards approved by NHBC, and Brickfab is a full member of the Construction Glassfibre Manufacturers Association; our chimneys have both BBA and CGMA accreditation as a result.

Bespoke when required

Our chimneys can be produced to any size and shape; using the latest CAD technology our designers can work to your specifications to design your chimney for production, including Live Class 1 and 2 where required.

Traditional lead fitting

Brick clad chimneys are designed to replicate a traditionally built chimney on site. Our lead fitting channels make it quicker and easier to fit and dress lead around the chimney for a water tight installation and traditional aesthetic. Full lifting and fitting instructions are available.







CHIMNEY FEATURES

Quick to lift – Supplied with removable/reusable lifting eyes for a simple crane lift to the roof

Perfect pots – Closed-top terracotta clay or GRP pots are available in different heights, in single or multi-pot configurations. Other colours available.

In position – The chimney sits on the roof trusses, a few layers of felt and is then screwed and sealed in place. Reinforced trusses may be required.

Easy install – Lead fitting channels allow for a traditionally-styled lead dressing around the chimney.



Cap it off – Choose from flaunched, flat or prepared for flaunching on site.

Finishing touch – Can be manufactured in any brick or stone finish, or prepared for render, in any size, shape and style.

Right every time -

Manufactured in a factorycontrolled environment ensuring quality control.

Sealed tight – Every chimney is completely sealed and 100% waterproof. Our chimneys are true 'fit and forget' products.



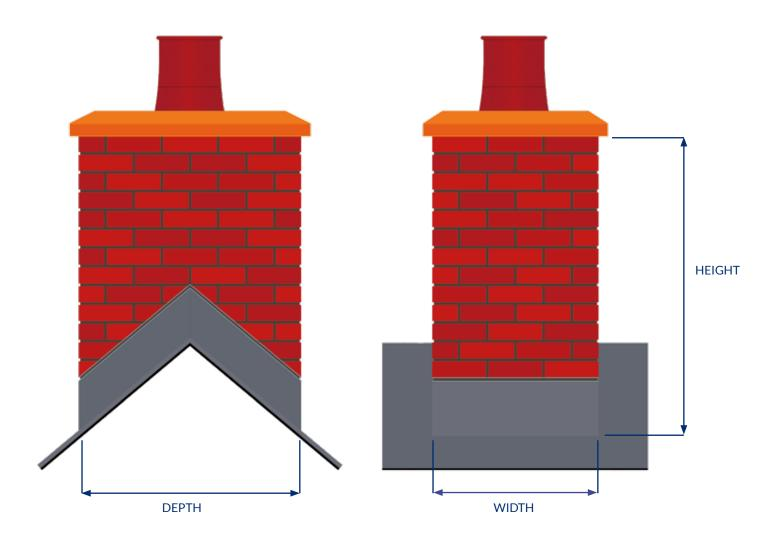






BRICK CLAD CHIMNEYS

With a large number of standard sizes, finishes and roof positions, our prefabricated chimney range should be suitable for the vast majority of housebuilding schemes. If you don't see what you need on these pages, please just get in touch.

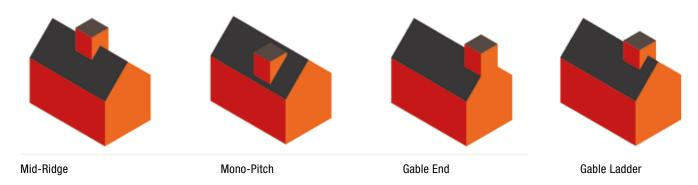


	WIDTH	DEPTH	HEIGHT
AVON	440	552	900
EDEN	440	777	1125
DERWENT	552	552	1125
WYE	552	777	1125
FROME	665	665	1125
THAMES	665	890	1200

Roof positions and pitch

Our prefabricated chimneys are available as standard for 30°, 35°, 40° and 45° roof pitches and for mid-ridge, mono-pitch, gable ladder and gable end roof positions.

Any roof position and pitch can be produced to order.

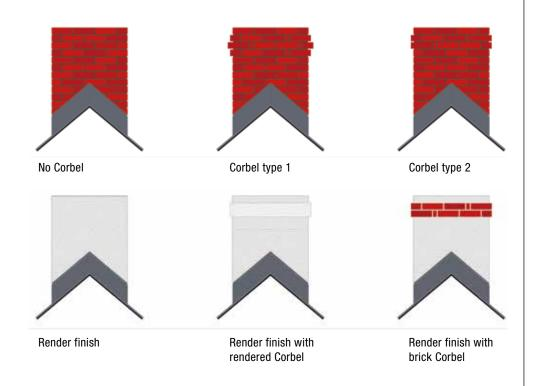


Corbel detail and render finishes

Our chimneys are manufactured using bricks we collect from site, and are supplied ready for pointing on site for a perfect match.

Chimneys can be supplied prepared for rendering on site to ensure a perfect consistency on the build.

Brick work and corbel detail can be produced to any specification and style; please contact us with your requirements.



THE ABOVE ARE EXAMPLES OF OUR RANGE OF CORBELS, PLEASE SEE OUR WEBSITE OR CONTACT US FOR DETAILS OF OUR FULL RANGE.

Live class chimney options

Brick clad chimneys can be specified for Live Class 1 (for wood burning closed appliances) or Live Class 2 (for gas appliances). Please contact us for further details and information.



Pot options

Our brick clad chimneys can be supplied with a closed terracotta clay pot in either 300mm or 450mm height. Alternative pot styles and heights can be specified on request.

