

NEPTUNE CONTEMPORARY AND TRADITIONAL STREET FURNITURE

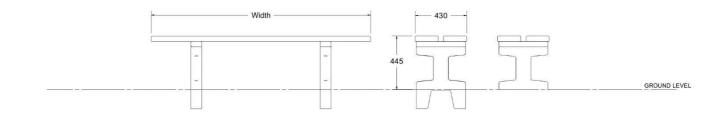
Benches Brochure





Adriatic Bench

Our Adriatic range of products is based around white face concrete structures mixed with 45 x 195mm hardwood, both of which offer a clean, durable heavy duty finish. Where required concrete products can be finished in a range of colours or with textured aggregate surfaces.



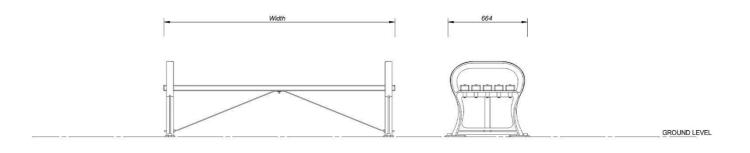
Dimensions	Available in 1500, 1800, 2100 and 2800mm widths. (sizes are approximate)
Concrete	Finished in smooth white
Wood	All woodwork is treated with an exterior grade base coat and two top coats achieving a colour similar to RAL 8008
Fixing	Above and below ground fixing
Delivery	Each bench is supplied flat packed and delivered on a pallet





Avenue Bench - Metal

Our Avenue range of street furniture is based around our traditional Cast Iron seat and bench ends complimented with either 45 x 70mm hardwood or heavy duty painted mild steel. As standard our Avenue range is supplied in Black but it can be finished in any standard BS or RAL colour.



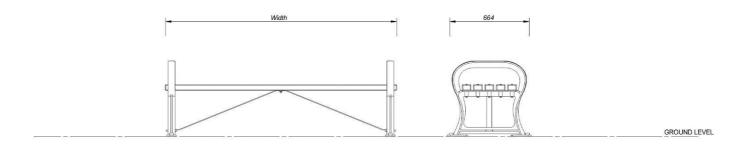
Dimensions	Available in 1500, 1800, 2100 and 2800mm widths. (sizes are approximate)
Metal	All metalwork is finished with an exterior grade base and top coat to either RAL 9005 (black) or RAL 6005 (green)
	as standard or to virtually any BS or RAL reference if required
Wood	All woodwork is treated with an exterior grade base coat and two top coats achieving a colour similar to RAL 8001
Fixing	Above ground fixing. Fixings can be supplied
Delivery	Each bench is supplied flat packed and delivered on a pallet





Avenue Bench - Wood

Our Avenue range of street furniture is based around our traditional Cast Iron seat and bench ends complimented with either 45 x 70mm hardwood or heavy duty painted mild steel. As standard our Avenue range is supplied in Black but it can be finished in any standard BS or RAL colour.



Dimensions	Available in 1500, 1800, 2100 and 2800mm widths. (sizes are approximate)
Metal	All metalwork is finished with an exterior grade base and top coat to either RAL 9005 (black) or RAL 6005 (green)
	as standard or to virtually any BS or RAL reference if required
Wood	All woodwork is treated with an exterior grade base coat and two top coats achieving a colour similar to RAL 8001
Fixing	Above ground fixing. Fixings can be supplied
Delivery	Each bench is supplied flat packed and delivered on a pallet

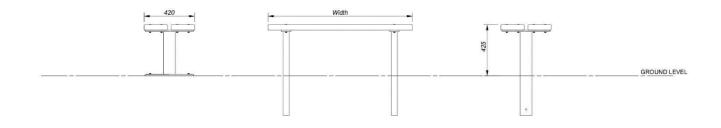
Each bench is supplied flat packed and delivered on a pallet elivery





Beaufort Bench

Our Beaufort street furniture range is built around heavy section steel frames with a powder coat finish combined with 45 x 195mm hardwood.



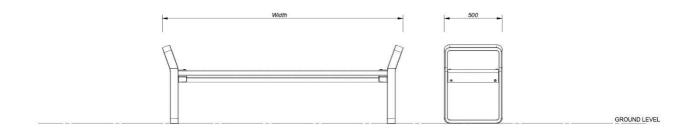
Dimensions	Available in 1500, 1800, 2000 and 2800mm widths. (sizes are approximate)
Metal	All metalwork is finished with an exterior grade base and top coat to either RAL 9005 (black) or RAL 6005 (green)
	as standard or to virtually any BS or RAL reference if required
Wood	All woodwork is treated with an exterior grade base coat and two top coats achieving a colour similar to RAL 8001
Fixing	Above and below ground fixing options available for hard and soft ground. Fixings can be supplied
Delivery	Each bench is supplied flat packed and delivered on a pallet
•	





Cerro Bench

Our Cerro Range is based around our beautiful cast Aluminium seat and bench ends finished in satin grey and complimented with 45 x 70mm hardwood.



Dimension	Available in 1500, 1800, 2100 and 2800mm widths. (sizes are approximate)
Metal	All metalwork is finished with an exterior grade base and top coat to RAL 7043 (traffic grey) as standard or to
Wood Fixing Delivery	virtually any BS or RAL reference if required All woodwork is treated with an exterior grade base coat and two top coats achieving a colour similar to RAL 8004 Above and below ground fixing options available for hard and soft ground. Fixings can also be supplied Each bench is supplied flat packed and delivered on a pallet





Cheaton Bench

Our Cheaton range of products is produced using heavy duty recycled plastic lumber sourced from another British manufacturer the Plaswood Group, Europes leading producer of recycled polythene products. The lumber is processed and assembled in our factory.

As standard our Cheaton range is available in Black, Brown (similar to RAL 8025) or a combination of both.

DimensionsAvailable 1550mm wide. (sizes are approximate)LumberAll lumber is heavy duty recycled plastic available in black or brown.FixingAbove and below ground fixingDeliveryEach bench is supplied flat packed and delivered on a pallet





Darwin Bench

Our Darwin range of products is produced using recycled plastic lumber and mouldings sourced from another British manufacturer the Plaswood Group, Europes leading producer of recycled polythene products. These components are then processed and assembled in our factory. The range is produced in durable, maintenance free oversized materials.

As standard our Darwin range is available in Black, Brown (similar to RAL 8025) or a combination of both.

Dimensions	Available 1800mm wide. (sizes are approximate)
Lumber	All lumber is heavy duty recycled plastic available in black or brown.
Fixing	Above and below ground fixing
Delivery	Each bench is supplied flat packed and delivered on a pallet





Hamble Bench

Our Hamble range is constructed using smooth white concrete upstands topped with stainless steel bracketry and dark stained 45 x 195mm hardwood timber slats. All woodwork is treated with an exterior grade base coat and two top coats achieving a colour similar to RAL 8008.

Alternatively instead of our standard wood slats we also offer recycled plastic wood effect lumber.

DimensionsAvailable in 1500, 1800, 2100 and 2800mm widths. (sizes are approximate)ConcreteFinished in smooth whiteWoodAll woodwork is treated with an exterior grade base coat and two top coats achieving a colour similar to RAL 8008FixingAbove and below ground fixingDeliveryEach bench is supplied flat packed and delivered on a pallet





Hudson Bench

Our Hudson Range comprises of beautifully created Mild Steel frames powder coat finished in satin leatherette and complemented with 70 x 45mm hardwood slats and detailing.

All metalwork is finished with an exterior grade base and top coat to RAL 7032 (pebble grey) as standard or to virtually any BS or RAL reference if required. All woodwork is treated with an exterior grade base coat and two top coats achieving a colour similar to RAL 8001.

Alternatively instead of our standard wood slats we also offer recycled plastic wood effect lumber.

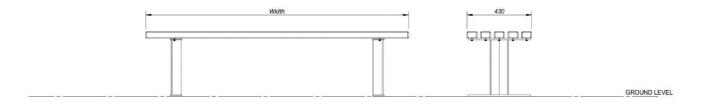
Dimensions	Available in 1500, 1800, 2100 and 2800mm widths. (sizes are approximate)
Metal	All metalwork is finished with an exterior grade base and top coat to RAL 7032 (pebble grey) as standard or to
	virtually any BS or RAL reference if required
Wood	All woodwork is treated with an exterior grade base coat and two top coats achieving a colour similar to RAL 8001
Fixing	Above and below ground fixing options available for hard and soft ground. Fixings can also be supplied
Delivery	Each bench is supplied flat packed and delivered on a pallet





Kara Bench

Our Kara range is built around a heavy duty steel frame that is hot-dip galvanised to protect against corrosion and powder coated in Silver Grey RAL 7037 complimented with 45 x 70mm hardwood.



Dimensions Metal	Available in 1500, 1800, 2100 and 2800mm widths. (sizes are approximate) All metalwork is finished with an exterior grade base and top coat to RAL 7037 (silver grey) as standard or to virtually any BS or RAL reference if required
Wood	All woodwork is treated with an exterior grade base coat and two top coats achieving a colour similar to RAL 8001
Fixing	Above and below ground fixing options available for hard and soft ground. Fixings can also be supplied
Delivery	Each bench is supplied flat packed and delivered on a pallet



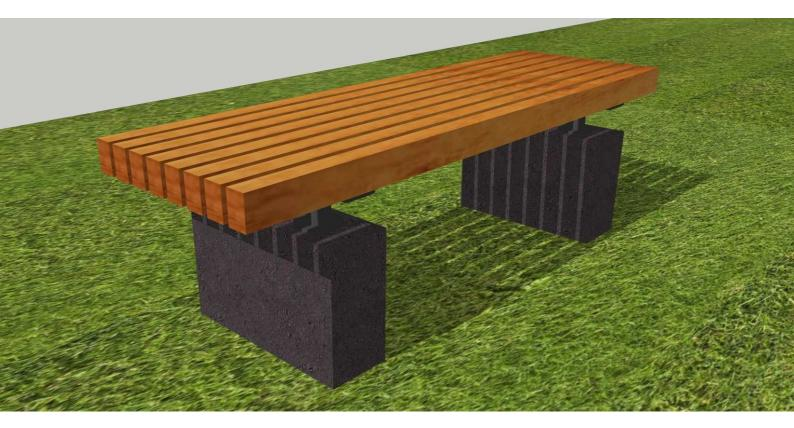


Lincoln Bench

Our Lincoln range of street furniture is cast in concrete and finished in smooth light grey as standard. Each component is produced with a returned bottom lip which creates a beautiful shadowed edge.

DimensionsAvailable in 1500, 1800, 2000 and 2400mm widths. (sizes are approximate)ConcreteFinished in smooth whiteDeliveryEach bench is delivered on a pallet





Roeburn Bench

Our Roeburn range are produced with smooth black concrete upstands topped with black steel bracketry and light stained 45 x 195mm hardwood timber slats. All woodwork is treated with an exterior grade base coat and two top coats achieving a colour similar to RAL 8001.

Alternatively instead of our standard wood slats we also offer recycled plastic wood effect lumber.

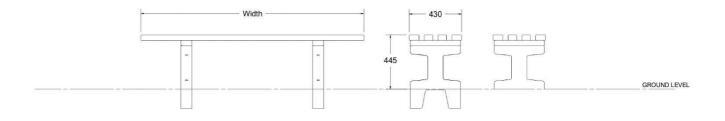
Dimensions	Available in 1500, 1800, 2100 and 2800mm widths. (sizes are approximate)
Concrete	Finished in smooth black
Wood	All woodwork is treated with an exterior grade base coat and two top coats achieving a colour similar to RAL 8008
Fixing	Above and below ground fixing
Delivery	Each bench is delivered on a pallet





Southampton Bench

Our traditional style Southampton street furniture range is produced with a combination of exposed aggregate concrete and 45 x 70mm hardwood. Where required concrete products can be finished in a range of colours or with smooth surfaces.



Dimensions	Available in 1500, 1800, 2100 and 2800mm widths. (sizes are approximate)
Concrete	All concrete is supplied with an exposed aggregate surface finished with an acid wash producing a slight shine
Wood	All woodwork is treated with an exterior grade base coat and two top coats achieving a colour similar to RAL 8001
Fixing	Below ground fixing
Delivery	Each bench is supplied flat packed and delivered on a pallet





Timor Bench

Our Timor range of street furniture is cast in smooth black concrete as standard making it easy to clean and very durable. This range of simple shapes can create modern and stylish seating areas for both inside and out, used individually or in groups.

DimensionsAvailable in 1500, 1800, 2000 and 2400mm widths. (sizes are approximate)ConcreteFinished in smooth blackDeliveryEach bench is delivered on a pallet